FY2021

REVENUE & APPORTIONMENT REPORT

Our mission is to serve the people of Oklahoma by promoting tax compliance through quality service and fair administration.







For further information regarding this or any publication of the Oklahoma Tax Commission, please contact the

Digital Communications & Marketing Division at 405.521.3637.



Dear Valued Taxpayers of Oklahoma:

We are pleased to present the FY2021 Revenue and Apportionment Report to provide transparency regarding the total tax dollars collected and distributed by the Oklahoma Tax Commission as required by Oklahoma statutes.

This data is a total for Fiscal Year 2021, July 1, 2020, through June 30, 2021. By visiting tax.ok.gov, you may review additional similar periodic collection/apportionment information.

We hope you find this information helpful and that it provides a clear understanding of what monies were collected as revenue and how that money was disbursed to numerous areas of state and local government through the apportionment process.

The Oklahoma Tax Commission remains steadfast in our mission of serving you, the people of Oklahoma, by promoting tax compliance through quality service and fair administration.





TABLE OF CONTENTS

Background Summary of the Oklahoma Tax Commission	2
Review of 2020-2021 Taxes and Collections	3
Comparative Statement of all Tax Collections of the Past Two Years	11
Apportionment of Statutory Revenues	15
Fiscal Year 2020-2021 Revenue and Apportionment	22
The Oklahoma Tax Dollar Fiscal Year 2020-2021	41
Collections from Major Tax Sources from Fiscal Year 1987 through Fiscal Year 2021	43



BACKGROUND SUMMARY OF OKLAHOMA TAX COMMISSION

The Oklahoma Tax Commission (OTC), from its inception in 1931, has been responsible for the collection and administration of various tax sources and the apportionment of these revenues to state funds which provide funding for education, transportation, recreation, social welfare, and the myriad of other services provided for the citizens of Oklahoma.

The Commission is comprised of three members (Chairman, Vice Chairman, and Secretary-Member) who are appointed by the Governor with the advice and consent of the Oklahoma Senate and serve terms of six years each, respectively.

It is the Commission's responsibility to supervise the administration and enforcement of state tax laws and the collection of a majority of all state-levied taxes and fees.

The Commission directs the collection and distribution of the tax and license sources under its administration and, by statute, is responsible for apportioning such tax revenues to the various state funds. In addition, the OTC allocates directly to local units of government certain state-collected levies earmarked to counties, school districts and municipalities. On a contract basis with individual municipalities and counties, the OTC is involved with the administration, collection and distribution of city/county sales, use, and lodging taxes.



Income Tax Gross Collections	\$	5,318,643,831.81
Refunded Net Income Tax Revenue	\$ \$	949,751,212.30 4,368,892,619.51
 Individual Income Tax Net Single: For tax years 2020 and 2021, from 1/2 of 1% of come and graduated up to \$171.50 plus 5% of income over the income and graduated up to \$255.00 plus 5% of income of income and graduated up to \$255.00 plus 5% of income of the income of the income of the income and graduated up to \$255.00 plus 5% of income of the income of	er \$7,2 of the	200. first \$2,000 of taxable
Taxpayers whose filing status is Head of Household use Mart The starting point to arrive at Oklahoma taxable income is Fe with certain specific exemptions.	ried rat	tes.
Personal exemption: \$1,000 each.		
 Corporation Income Tax Net Flat Rate: 6% of Oklahoma taxable income. 	\$	601,223,659.41
Gross Production Taxes	\$	754,292,498.11
• Severance Tax For FY 2021, the base gross production tax rate for both oil and natural gas was 7%. Qualified new production was taxed at 5% for the first 36 months of production.	\$	742,178,565.17
Petroleum Excise Tax	\$	12,113,932.94

Oil and Gas Excise Tax: 0.095 of 1% of gross value.



Sales and Use Taxes	\$ 3,116,195,424.11
State Sales Tax	\$ 2,471,428,426.81
Rate: 4.5% on the sale or rental of tangible personal property and from the furnishing of specific services.	
State Sales Tax on Motor Vehicles	\$ 166,671,003.70
Rate: 1.25% on the sale of motor vehicles sold on or after July 1, 2017.	
State Use Tax	\$ 478,095,993.60
Rate: 4.5% on sales price of tangible personal property purchased out-of-state for use or consumption in Oklahoma.	
City/County Sales, Use, and Lodging Tax (Not included above)	\$ 2,710,068,988.72

Collected by the Oklahoma Tax Commission during the fiscal year were city sales taxes totaling \$1,995,461,702.60 and county sales taxes totaling \$326,739,808.00. City use tax collections amounted to \$322,202,128.08 and county use tax totaled \$58,416,348.62. City lodging taxes totaled \$1,832,326.58 and county lodging taxes amounted to \$5,416,674.84.

Vehicle Taxes and Licenses	\$ 827,620,152.32
Aircraft Excise Tax	\$ 4,207,079.85
Aircraft License Fees	1,059,699.78
Driver License Reinstatement Fee	2,729,587.00
 Motor License Agent Remittance 	796,056,552.18
 Motor Vehicle Rental Tax 	9,606,017.43
Overweight Truck Permit	13,911,025.00
Vehicle Inventory Stamps	50,191.08



Motor Fuel Taxes \$ 571,490,415.46

• Gasoline Tax \$ 359,219,486.56

Rate: 19 cents per gallon on all gasoline sold, withdrawn from storage for sale or other use, and any portion used in this state of gasoline imported in fuel tanks of vehicles used for commercial purposes.

Compressed Natural Gas Tax

511,973.07

Rate: 5 cents per gasoline gallon equivalent (GGE) on compressed natural gas used or consumed as motor fuel in this state.

Liquefied Natural Gas Tax

0.00

Rate: 5 cents per diesel gallon equivalent (DGE) on liquefied natural gas used or consumed as motor fuel in this state.

Special Fuel Tax

\$ 38,161.38

Diesel Tax

\$ 180,410,318.74

Rate: 19 cents per gallon on special fuels and 19 cents per gallon on diesel used to propel vehicles on the highway, and any portion used in this state of such fuels imported in fuel tanks of vehicles used commercially.

Special Fuel Decals

\$ 82,553.00

Rate: \$50 per year in lieu of special fuel tax on liquefied petroleum gas (LPG) or natural gas used to propel automobiles, vans and pickup trucks not exceeding 1 ton capacity; \$100 per year for those not exceeding 1 ton capacity using methanol or "M-85"; and \$150 for those exceeding 1 ton capacity using liquefied petroleum gas (LPG), methanol or "M-85".

Motor Fuel Special Assessment Fee

\$ 31,227,922.71

Rate: 1 cent per gallon on gasoline and diesel fuels. Money used for the removal and/or replacement of leaking underground storage tanks, with excess amounts being used for highway and road construction.



Cigarette and Tobacco Taxes an	d Licenses	\$ 463,594,438.49
Cigarette and Little Cigar Tage	ax	\$ 275,231,586.93
Cigarettes and Little Cigars: \$2	.03 per pack of 20.	
Cigarette License		\$ 69,990.00
Retail:	\$ 30 for a 3 year permit.	
Wholesale:	\$ 250 for a 1 year permit.	
Distributing Agent:	\$ 100 for a 1 year permit.	
Tobacco Products Tax		\$ 69,157,262.60
Large Cigars (3 lbs. per M or m	ore): 12 cents each.	
Smoking Tobacco: 80% of fact	ory list price.	
Chewing Tobacco: 60% of fact	ory list price.	
Tobacco License		\$ 67,310.00
Retail:	\$ 30 for a 3 year permit.	
Wholesale:	\$ 250 for a 1 year permit.	
Distributing Agent:	\$ 100 for a 1 year permit.	
Tribal Cigarette/Tobacco Pa	ayments	\$ 24,102,174.59
State/Tribal Compact Stam	os	\$ 94,966,114.37



Beverage Taxes and Licenses \$ 146,867,364.90

• Alcoholic Beverage Tax \$ 73,866,835.74

Distilled spirits: \$ 1.47 per liter.

Wine: \$ 0.19 per liter.

Sparkling wines: \$ 0.55 per liter.

Strong beer: \$12.50 per barrel.

• Beverage Licenses \$ 45,952.12

Retailer Manufacturer (Brew Pub): \$650 Manufacturer: \$500 Wholesale: \$250

Retail (3 year permit):

On-premise draught: \$500
On-premise cans and bottles only: \$350
Off-premise cans and bottles only: \$230

• Mixed Beverage Gross Receipts Tax \$ 72,954,577.04

A tax at the rate of 13.5% is levied on the total gross receipts from the sale, preparation or service of mixed beverages; ice or nonalcoholic beverages to be mixed with alcoholic beverages; admission charges to mixed beverage establishments; and on the total retail value of complimentary or discounted mixed beverages.

5,585.81

27,171,428.48

\$



REVIEW OF 2020-2021 TAXES AND COLLECTIONS

Estate Tax	\$	4,790.00
Effective for deaths on or after January 1, 2010, the Oklahoma I	Estate	e Tax is repealed.
Franchise Tax, Registered Agent Fees, Business Activity Tax	\$	55,848,540.90
Franchise Tax	\$	53,089,913.12
Oklahoma levies an annual franchise tax on all corporations that do business in the state. Corporations are taxed \$1.25 for each \$1,000 of capital invested or used in Oklahoma.		
Registered Agent Fees	\$	2,755,442.75
Foreign corporations are additionally assessed \$100 per year, payable to the Oklahoma Tax Commission, for the Secretary of State acting as their registered agent.		
Business Activity Tax (BAT)	\$	3,185.03
Corporations, associations, joint-stock companies and business trusts doing business in Oklahoma were required to pay BAT in an amount equal to their franchise tax paid for tax year 2010 or \$25 whichever was greater. All others doing business in Oklaho were required to pay \$25. BAT expired at the end of 2012. Tax on business activity during 2012 were due on July 1, 2013, and delinquent if not paid before September 15, 2013.	ma (es	
Electric Cooperatives Tax and License	\$	46,565,919.17
Rural Electric Co-op Tax: 2% of gross receipts from the sale of electric service.	\$	46,560,333.36
Rural Electric Co-op Licenses:		

• **Documentary Stamps**: \$0.75 for each \$500 or fraction thereof in excess of \$100 of the value of real estate transferred by a proper conveyance instrument.

\$1.00 for each 100 customers or fraction thereof.

Realty Transfer Tax



Miscellaneous Taxes, Fees, Licenses and Special Accounts\$	277,227,148.41
Admission Fees\$	0.00
Bingo Tax	42,493.73
Charity Games Tax	14,227.81
Coin-Operated Device Decals & Distributor Permits	2,881,006.51
Computer Enhancement Fund	29,604,877.76
County Clerk Fees	739,980.29
Driving Record Fee	829,571.68
Drug Stamp Tax	0.00
Energy Resources Assessment	12,668,370.19
Farm Implement Tax Stamps	9,725.99
Freight Car Tax	892,984.49
Horse Track Gaming	22,555,303.85
Income Tax Check-Offs	153,896.15
Medical Marijuana	66,098,861.05
Multiple Injury Trust Fund	49,687,127.27
911 Wireless Fee	36,929,540.36
Occupational Health and Safety Tax	1,317,895.19
Organ Donor Program	228,859.01
OTC Reimbursement Fund	9,009,030.87
Pari-Mutuel Tax	1,087,651.19
Pick Six/Seven Wager Tax	5,252.26
Prepaid Wireless Fee	7,187.76
Printing and Revolving Fund	4,657,512.83



Miscellaneous Taxes, Fees, Licenses and Special Accounts • Continued

Professional Sporting Event Ticket Fee\$	41,470.00
Public Service Penalties	16,638.00
Sales Tax Permits	666,099.50
Sales Tax Vendors List	600.00
Self Insurance Guaranty Fund	4,709.91
Service Charge Fee	19,555.93
Sustaining Oklahoma Resources Fee (fka Marginal Well)	889,685.98
Tax Security Fund	437,601.00
Telephone Surcharge	248,008.29
Tire Recycling Fee	17,678,551.20
Tourism Tax	0.00
Transport and Reclaimer License Fees	32,705.00
Unapplied Payments	8,718.61
Unclassified Receipts	61,437.73
Wire Transmitter Fee	11,454,268.67
Workers' Compensation Insurance Premium Tax	6,245,742.35

^{*} City/county sales, use, and lodging taxes are not included.



	Fiscal Year 2020-2021	Fiscal Year 2019-2020
Admission Fees\$	0.00	\$ 0.00
Aircraft Excise Tax	4,207,079.85	3,075,052.97
Aircraft License Fees	1,059,699.78	723,505.88
Alcoholic Beverage Tax	73,866,835.74	65,262,995.02
Beverage License	45,952.12	79,558.34
Beverage Tax	0.00	1,479.88
Bingo Tax	42,493.73	40,815.72
Business Activity Tax	3,185.03	3,574.42
Charity Games Tax	14,227.81	11,019.19
Cigarette License	69,990.00	86,840.00
Cigarette Tax	275,231,586.93	276,202,540.80
Coin-Operated Device Decals/Distributor Permits	2,881,006.51	2,826,506.98
Compressed Natural Gas	511,973.07	36,089.07
Computer Enhancement Fund	29,604,877.76	23,998,722.74
Controlled Dangerous Substance Tax Stamps	0.00	900.00
County Clerk Fees	739,980.29	563,080.55
Diesel Fuel Tax	180,410,318.74	180,840,208.45
Documentary Stamp Tax	27,171,428.48	21,456,619.56
Driver License Reinstatement Fee	2,729,587.00	2,967,717.00
Driving Record Fee	829,571.68	1,133,222.40
Electric Co-op Tax	46,560,333.36	45,957,290.36
Energy Resources Assessment	12,668,370.19	14,264,049.35
Estate Tax	4,790.00	0.00
Farm Implement Tax Stamps	9,725.99	10,828.50
Franchise Tax	53,089,913.12	50,326,992.32



	Fiscal Year 2020-2021	Fiscal Year 2019-2020
Freight Car Tax\$	892,984.49	\$ 1,049,613.97
Gasoline Tax	359,219,486.56	365,876,212.11
Horse Track Gaming	22,555,303.85	24,317,572.74
Income Tax - Corporate	879,111,040.53	510,995,636.83
Income Tax - Individual	4,439,532,791.28	3,862,576,226.53
Income Tax - Check-Offs	153,896.15	107,603.02
Liquefied Natural Gas	0.00	0.00
Medical Marijuana	66,098,861.05	42,409,066.49
Mixed Beverage Gross Receipts Tax	72,954,577.04	70,691,078.80
Motor Fuel Special Assessment Fee	31,227,922.71	33,328,031.05
Motor License Agent Remittance	796,056,552.18	755,842,105.50
Motor Vehicle Rental Tax	9,606,017.43	10,856,319.01
911 Wireless Fee	36,929,540.36	35,581,608.71
Occupational Health & Safety Tax	1,317,895.19	1,232,697.01
Oklahoma Tax Commission Reimbursements	9,009,030.87	7,718,552.11
Organ Donor Program	228,859.01	122,599.97
Overweight Truck Permits	13,911,025.00	14,592,000.00
Pari-Mutuel Tax	1,087,651.19	1,499,488.53
Petroleum Excise Tax	12,113,932.94	13,553,867.37
Pick Six/Seven Wager	5,252.26	8,379.91
Prepaid Wireless Fee	7,187.76	25,787.44
Professional Sporting Event Ticket Fee	41,470.00	443,881.00
Registered Agents Fees	2,755,442.75	2,754,434.52
Rural Electric Co-op License	5,585.81	4,967.57



	Fiscal Year 2020-2021	Fiscal Year 2019-2020
Sales Tax (State Only)\$	2,471,428,426.81	\$ 2,396,105,189.68
Sales Tax - Motor Vehicle	166,671,003.70	146,439,263.09
Sales Tax Permits	666,099.50	669,700.00
Sales Tax Vendors List	600.00	750.00
Self Insurance Guaranty Fund	4,709.91	0.00
Service Charge Fee	19,555.93	20,595.71
Severance Tax	742,178,565.17	815,684,230.19
Special Fuel Decals	82,553.00	92,353.80
Special Fuel Tax	38,161.38	23,255.01
State/Tribal Compact Stamps	94,966,114.37	95,921,587.20
Sustaining Oklahoma Resources Fee	889,685.98	1,172,675.31
Telephone Surcharge	248,008.29	41,089.28
Tire Recycling Fee	17,678,551.20	16,856,798.61
Tobacco Products License	67,310.00	85,730.00
Tobacco Products Tax	69,157,262.60	62,813,374.89
Tourism Tax	0.00	0.00
Transport & Reclaimer Permits	32,705.00	39,790.00
Tribal Cigarette/Tobacco Payments	24,102,174.59	23,263,648.89
Use Tax (State Only)	478,095,993.60	417,986,642.34
Vehicle Revenue Tax Stamps	50,191.08	46,458.06
Wire Transmitter Fee	11,454,268.67	12,505,778.88
Workers' Comp. Insurance Premium Tax	6,245,742.35	6,892,776.96
Total Tax, License, Fee and Permit Collections \$	11,550,652,916.72	\$ 10,442,119,027.59



	Fiscal Year 2020-2021		Fiscal Year 2019-2020
Miscellaneous Accounts			
Multiple Injury Trust Fund\$	49,687,127.27	\$	48,991,376.74
Printing & Revolving Fund	4,657,512.83		3,389,822.10
Public Service Penalties	16,638.00		24,629.27
Tax Security Fund	437,601.00		464,667.44
Unapplied Payments	8,718.61		(255,568.34)
Unclassified Receipts	61,437.73		133,673.08
Total Miscellaneous Collections\$	54,869,035.44	\$	52,748,600.29
Grand Total Collections*\$ 11,605,521,952.16		\$ 1	0,494,867,627.88

^{*} City/county sales, use, and lodging taxes are not included.



	Fiscal Year 2020-2021	Fiscal Year 2019-2020
ABATE Oklahoma\$	1,800.00	\$ 2,120.00
Ad Valorem Reimbursement Fund	43,099,365.73	35,940,895.51
Adoption Creates Families	875.00	825.00
Ag-N-Class Fund	5,784.00	5,400.00
Animal Friendly Revolving Fund	9,540.00	9,400.00
Attorney General Revolving Fund	240.00	180.00
Belle Maxine Hilliard Breast & Cervical Cancer Fund	789,256.59	775,598.77
Boy Scouts of America	600.00	580.00
Breast Cancer Fund	15,200.00	15,220.00
Buffalo Soldier License Plates	1,040.00	1,060.00
Cancer Center Service Revolving Fund	5,539,402.14	5,443,490.18
Certified 911 Entities	0.00	0.00
Child Abuse Prevention Fund	720.00	760.00
Children's Hospital Safe Kids Fund	0.00	20.00
Choose Life Assistance Revolving Fund	3,760.00	4,000.00
Circuit Engineering District Revolving Fund	3,427,347.83	4,531,046.97
Cities and Counties	21,091,159.45	20,419,009.02
Cities and Towns	51,531,450.79	47,872,287.29
Colleges and Universities	297,640.00	273,980.00
Color Oklahoma Revolving Fund	5,820.00	5,980.00
Commission on Marginally Prod. O&G Wells	0.00	0.00
Common Education Technical Fund	47,035,977.69	46,938,566.59
Community Water Infra-Structure Dev. Rev. Fund	2,964,022.31	3,061,433.41
Community-Based Substance Abuse Rev. Fund	0.00	0.00
Compressed Natural Gas Conversion Safety Fund	177,387.00	326,991.00
Computer Enhancement Fund	16,071,802.49	11,514,081.90
Conservation Commission Infra-Structure Revolving Fund	2,964,022.31	3,061,433.41



	Fiscal Year 2020-2021	Fiscal Year 2019-2020
Constitutional Reserve Fund\$	29,972,329.98	\$ 0.00
Corporation Commission IFTA	17,565,877.04	0.00
Corporation Commission Plugging Fund	1,265,775.47	1,427,432.21
Corporation Commission Revolving Fund	1,000,000.00	1,000,000.00
Corporation Commission Storage Tank Regulation Revolving Fund	0.00	0.00
Counties for Ad Valorem Distribution	8,319.01	12,695.00
Counties for Bridge & Road Improvement Fund	22,207,191.88	29,881,336.76
Counties for County Clerks	622,710.00	504,987.00
Counties for County Government	5,993,064.45	5,729,922.70
Counties for EMT	0.00	0.00
Counties for Roads	250,586,543.62	240,106,181.12
County Fair Enhancement Fund	0.00	0.00
County Govt. Education-Technical Rev. Fund	6,634,061.86	6,463,177.22
County Improvement Road and Bridge Rev. Fund	78,000,000.01	120,000,000.00
County Road Fund	36,473,677.81	17,880,120.24
County Road Improvement Revolving Fund	26,138,425.71	24,990,747.22
Court Appointed Special Advocates	19,896.20	20,468.00
Crossing Christian School	1,340.00	1,120.00
Deer Creek Foundation	2,720.00	3,380.00
Dept. of Civil Emergency Management	2,491,363.68	2,415,331.88
Dept. of Commerce Revolving Fund	300.00	300.00
Dept. of Environmental Quality Revolving Fund	5,908,404.12	6,100,506.93
Dept. of Public Safety Revolving Fund	8,769,930.22	9,582,078.69
Downed Biker Association	1,820.00	2,800.00
DPS Imaging System Revolving Fund	4,688,754.25	4,996,448.00
DPS Patrol Vehicle Fund	850,000.00	850,000.00
Drug Abuse Education Revolving Fund	0.00	900.00
Drug and Alcohol Rehab Fund	10,155,403.71	4,201,224.38



	Fiscal Year 2020-2021	Fiscal Year 2019-2020
Drug Money Laundering & Wire Transmission		
Revolving Fund\$	11,454,268.67	\$ 12,505,778.88
Ducks Unlimited Special Plate	3,400.00	3,360.00
Eastern Red Cedar Revolving Fund	0.00	0.00
Education Reform Revolving Fund	1,050,663,202.85	675,339,472.83
EMT Death Benefit Revolving Fund	2,860.00	3,000.00
Energy Resources Revolving Fund	12,644,370.19	14,240,049.35
Environmental Education Revolving Fund	9,984.00	10,248.00
Environmental Trust Fund	0.00	0.00
Firemen's Museum & Building Memorial Fund	59,780.00	62,120.00
Folds of Honor Scholarship Program	19,033.00	13,079.00
4-H Club	220.00	240.00
45th Infantry Division Museum Fund	1,240.00	1,280.00
General Revenue Fund	6,675,776,157.94	5,903,120,419.87
Health Employee & Economy Improvement	39,548,277.65	38,863,545.20
Heartland Scholarship Fund	540.00	540.00
High Priority State Bridge Revolving Fund	5,806,037.37	6,148,860.77
Higher Education Capital Fund	47,035,977.69	46,938,566.59
Higher Education Facilities Revolving Fund	0.00	0.00
Higher Education Revolving Fund	139.15	154.10
Historical Greenwood Dist. Music Festival Fund	4,280.00	2,250.00
Historical Society Revolving Fund	1,020.00	1,200.00
Indigent Health Care Revolving Fund	0.00	0.00
Indigent Veteran Burial Fund	16,084.00	14,627.00
Intellectual Disabilities Revolving Fund	44,646.00	0.00
Interstate Oil Compact Fund	821,424.83	926,856.49
Jr. Livestock Auction Scholarship Fund	0.00	0.00
Lions Club Service Foundation	90.00	70.00
March of Dimes	40.00	80.00



	Fiscal Year 2020-2021	Fiscal Year 2019-2020
Mental Health and Substance Abuse Fund \$	4,747,957.67	\$ 4,665,705.73
Mental Retardation Revolving Fund	0.00	41,097.00
Monarch Butterfly	12,540.00	40.00
Motor Vehicle Driver's Education Fund	900,000.00	900,000.00
Motorcycle Safety & Education Revolving Fund	374,571.00	385,842.00
Medical Marijuana Authority Fund	25,472,344.00	25,604,169.00
Multiple Injury Trust Fund	51,911,723.99	50,111,769.68
Multiple Sclerosis Society Fund	0.00	0.00
NASCAR Racing Plates	828.00	846.40
National Stock Car Association	72.00	73.60
Oil & Gas Division Revolving Fund	2,700,000.00	2,700,000.00
Okla. Dept. of Career & Tech. Educ. Ag. Rev. Fund - FFA	680.00	680.00
Oklahoma Aeronautics Revolving Fund	5,231,344.07	3,852,550.13
Oklahoma AIDS Care Revolving Fund	2,966.00	3,141.00
Oklahoma Building Bonds Sinking Fund	30,579,542.70	31,069,517.61
Oklahoma Common Schools	0.00	0.00
Okla Emergency Responders Assistance Program	11,699.00	12,068.00
Oklahoma Emergency Response System		
Stabilization and Improvement Rev. Fund	1,758,681.98	1,612,565.26
Oklahoma Film Enhancement Rebate Prog. Revolving Fund	8,000,000.00	8,000,000.00
Oklahoma Health Care Authority	47,295,552.10	46,476,726.19
Oklahoma Historical Society Capital Rev. Fund	1,595,952.13	1,595,952.13
Oklahoma Honor Flights	0.00	0.00
Oklahoma Horse Racing Commission Rev. Fund	1,092,903.45	1,507,868.44
Oklahoma Law Enforcement Retirement Fund	10,631,957.98	9,953,071.45
Oklahoma Leukemia and Lymphoma Rev. Fund	0.00	0.00
Oklahoma Local Development Incentive Rebate	788,880.03	0.00
Oklahoma Lupus Revolving Fund	20.00	4.00



	Fiscal Year 2020-2021	Fiscal Year 2019-2020
Oklahoma Pet Over-Population Fund\$	17,341.47	\$ 5,290.00
Oklahoma Road & Highway Maintenance	0.00	0.00
Oklahoma Route 66 Association	460.00	360.00
Oklahoma Silver-Haired Legislature & Alumni		
Association Program	1,091.00	0.00
Oklahoma Sports Eye Safety Program	0.00	0.00
Oklahoma Student Aid Revolving Fund	47,035,977.69	46,938,566.59
Oklahoma Tax Commission Fund	37,215,072.16 (a)	34,515,129.71
Oklahoma Tax Commission Reimbursement Fund.	12,372,166.29	11,039,644.15
Oklahoma Teachers Recruitment Rev. Fund	3,000.00	3,220.00
Oklahoma Teachers Retirement Rev. Fund	273,345,411.30	327,239,494.16
Oklahoma Tennis Foundation	2,780.00	0.00
Oklahoma Tourism & Passenger Rail Rev. Fund	2,850,000.00	2,850,000.00
Oklahoma Tourism Capital Improvement Rev. Fund	10,367,910.00	10,367,910.00
Oklahoma Tourism Revolving Fund	5,757,235.89	5,757,235.89
Oklahoma Viticulture and Enology Center Dev	350,000.00	350,000.00
Oklahoma Women Veterans Organization	2,920.00	0.00
Organ Donor Revolving Fund	226,570.43	121,443.61
OSU Osteopathic Medicine Revolving Fund	5,539,402.14	5,443,490.18
Pancreatic Cancer Research Fund	1,360.00	1,360.00
Participating Tribes	28,839,448.00 (b)	29,452,195.38
Patriot License	11,100.00	10,940.00
Petroleum Storage Tank Indemnity Fund	19,748,662.25	21,957,844.84
Pittsburg State University	2,800.00	0.00
Public School Classroom Support Fund	18,016.20	19,422.00
Public Transit Revolving Fund	3,850,000.00	3,850,000.00
Quarter Horse Revolving Fund	2,480.00	2,380.00
Railroad Maintenance Revolving Fund	892,984.49	11,049,613.97
Rebuild Okla. Access & Driver Safety Fund	395,000,000.00	575,000,000.00



	Fiscal Year 2020-2021	Fiscal Year 2019-2020
Returned to Counties - Admission Fees\$	0.00	\$ 0.00
Returned to Counties - Aircraft Mfg. Fees	250.00	0.00
School Districts	368,153,077.28	364,937,545.28
Self Insurance Guaranty Fund	4,709.91	0.00
Special Occupational Health and Safety Fund	1,317,895.19	1,232,697.01
Special Prog. Assis. Rev. Fund Realtor's License	132,020.00	116,500.00
State Healthcare Enhancement Fund	158,506,724.57	159,135,953.05
State Highway Construction & Maintenance Fund	4,102,019.33	93,686,886.48
State Public Safety Fund	22,927,402.45	23,789,095.00
State Transportation Fund	193,817,378.75	210,194,762.39
State Regents Higher Education	0.00	0.00
Support of Domestic Violence/Sexual Assault Services	20.00	0.00
Support of Volunteer Fire Departments	0.00	0.00
Support Oklahoma Medicaid Program	0.00	0.00
Support Oklahoma National Guard	29.00	183.00
Support Our Troops Supporters	1,100.00	1,250.00
Support Program for Regional Food Banks	35,348.28	875.00
Sustaining Oklahoma Energy Resources	862,995.39	1,137,495.03
Telecommunications for Hearing Impaired Revolving Fund	33,652.75	255,444.82
To Cities - For Admissions Fees	0.00	0.00
Tobacco Prevention & Cessation Revolving Fund	1,182,790.94	1,162,305.26
Tourism and Recreation Capital Expenditure Revolving Fund	2,964,022.31	3,061,433.41
Tourism Department Rev. Fund - Route 66	9,060.00	8,920.00
Tourism Department Rev. Fund - State Parks	12,075.00	11,293.00
Transfer to 1695A Qualified Aircraft Manufacturer	,	•
Ad Valorem Rebate	0.00	0.00
Transfer to 1695A Quality Events	0.00	6,651.00



	Fiscal Year 2020-2021	Fiscal Year 2019-2020
Transfer to 1695E Qualified Manufacturer Rebate \$	127,399.56	\$ 0.00
Trauma Care Assistance Revolving Fund	14,761,879.56	14,818,308.28
Tribal Plates	5,552,164.24	4,899,804.09
Tribal Trust Account 1695T	60,195,331.89	60,481,797.11
Tulsa Reconciliation Education & Scholarship Fund	0.00	0.00
Turnpike Authority Trust Fund	45,845,746.95	44,720,779.81
U.S. Olympic Committee	943.00	920.00
Used Tire Recycling Indemnity Fund	13,516,556.49	12,816,314.53
Urban Forest & Beauty Revolving Fund	6,860.00	7,240.00
Vocational-Technical Fund	139.15	154.10
Weigh Station Improvement Revolving Fund	6,000,000.00	6,000,000.00
Wildlife Conservation Fund	217,142.74	207,105.63
Wildlife Diversity Fund	80,496.00	83,502.00
Workers' Compensation Administrative Fund	0.00	1,750,000.00
Workers' Compensation Commission Rev. Fund	4,000,000.00	4,000,000.00
YMCA Youth and Government Program	110.00	576.00
911 Fee	34,063,640.09	32,805,386.17
Total Apportionment\$	10,523,300,581.92	\$ 9,670,371,716.03

⁽a) Includes \$13,533,075.27 apportioned to O.T.C. Fund from city/county sales, use, and lodging tax retention fees.

⁽b) This amount differs from apportionment chart because it includes payment to tribes along with participating tribes.



WHERE IT CAME	FROM	WHERE IT WE	NT
Admission Fees\$	0.00	General Revenue Fund \$ To Cities for Admission Fees To Counties for Admission Fees	0.00 0.00 0.00
Aircraft Excise Tax\$	4,207,079.85	Oklahoma Aeronautics Revolving Fund\$ General Revenue Fund	4,207,079.85 0.00
Aircraft License\$	1,059,699.78	Counties-Aircraft Mfg. Fees \$ General Revenue Fund Oklahoma Aeronautics Revolving Fund Refunded	250.00 32,152.01 942,582.14 84,715.63
Alcoholic Beverage Tax\$	73,866,835.74	Cities and Towns\$ General Revenue Fund Oklahoma Tax Comm. Fund Oklahoma Viticulture & Enology Center Dev	23,883,610.22 47,417,220.44 2,216,005.08 350,000.00
Beverage License\$ Cancelled VouchersBalance, July 1, 2020	45,952.12 0.00 107,594.09	Community Based Substance Abuse Revolving Fund \$ General Revenue Fund Refunded Reserve*	0.00 0.00 1,630.00 151,916.21
Beverage Tax\$ Balance, July 1, 2020	0.00 1,376.00	Reserve*\$	1,376.00
Bingo Tax\$	42,493.73	General Revenue Fund \$	42,493.73
Susiness Activity Tax \$25 Pays\$ Regular Balance, July 1, 2020	2,637.03 548.00 (35,145.00)	Ad Valorem Reimb. Fund\$ Education Reform Rev. Fund General Revenue Fund General Revenue Fund Payments in Lieu of Franchise Teachers Retirement Rev. Fund Reserve*	20.12 167.82 1,723.49 0.00 100.60 (34,597.00) 625.00



WHERE IT CAME FROM	1	WHERE IT WE	NT
Charity Games Tax\$ 14	,227.81	General Revenue Fund \$	14,227.81
Cigarette License\$ 69	9,990.00	Okla. Tax Commission Reimbursement Fund\$	69,990.00
Cigarette Tax: Original Rate Collections\$ 30,770 New Rate Collections 108,681 HB1010XX Collections 135,780	0,009.72 1,305.19 0,272.02	Belle Maxine Hilliard Breast and Cervical Cancer Fund\$ Cancer Center Service Revolving Fund	475,282.92 3,337,782.30 15,597,921.15 2,235,990.08 17,952,731.97 34,965,959.02 23,828,957.10 2,862,499.38 30,579,542.70 e
		Trauma Care Assistance Revolving Fund	8,101,413.34
		Refunded	1,667,240.69



WHERE IT CAME FROM	WHERE IT WENT
Coin-Operated Device Decals and Distributor Permits\$ 2,881,006.51	General Revenue Fund \$ 2,878,541.51 Refunded 2,465.00
Compressed Natural Gas\$ 511,973.07	Transfer\$ 508,006.14 Refunded\$ 3,966.93
Computer Enhancement \$29,604,877.76	Computer Enhancement Fund
Controlled Dangerous Substance Tax\$ 0.00	Drug Abuse Education Revolving Fund\$ 0.00
County Clerk Fees 739,980.29 Balance, July 1, 2020 15,601.65	Counties for County Clerks\$ 622,710.00 Reserve*
Diesel Fuel Excise Tax Collections \$ 126,709,802.66 HB1010XX Collections 53,700,516.08 Cancelled Vouchers 29,292.61 Balance, July 1, 2020 11,225,493.72	Circuit Engineering Dist. 429,517.92 Revolving Fund 17,565,877.04 Corporation Comm IFTA 27,229,646.21 Counties for Roads 27,229,646.21 Counties for Bridge & Road Improvement Fund 3,006,625.42 High Priority State Bridge Revolving Fund 1,243,812.29 Participating Tribes 6,793,982.91 Rebuild OK Access & Driver Safety Fund 4,325,888.90 Education Reform Rev. Fund 49,374,627.18 State Transportation Fund 58,573,297.23 Refunded 13,121,829.97 Reserve* 10,000,000.00



WHERE IT CAME FROM		WHERE IT WENT		
Documentary Stamp Tax\$ Cancelled Vouchers	27,171,428.48 0.00	County Govt. Education- Technical Rev. Fund\$ General Revenue Fund Refunded	6,634,061.86 20,501,333.82 36,032.80	
Driving Record Fee\$	829,571.68	General Revenue Fund \$	829,571.68	
Electric Co-op Tax\$	46,560,333.36	General Revenue Fund \$ School Districts	2,328,016.68 44,232,316.68	
Energy Resources Assessment\$	12,668,370.19	Energy Resources Revolving Fund\$ Oklahoma Tax Comm. Fund	12,644,370.19 24,000.00	
Estate Tax\$	4,790.00	General Revenue Fund \$ Reserve*	0.00 4,790.00	
Farm Implement Tax Stamps \$	9,725.99	General Revenue Fund \$	9,725.99	
Franchise Tax\$ Cancelled Vouchers	53,089,913.12 8,177.60	General Revenue Fund\$ Refunded	52,428,975.56 669,115.16	
Freight Car Tax\$	892,984.49	Railroad Maint. Rev. Fund \$	892,984.49	
Gasoline Tax Collections\$ HB1010XX Collections Transfer Cancelled Vouchers	56,398,281.88 508,006.14	Circuit Engineering District Revolving Fund\$ Cities and Towns	1,173,544.65 5,264,105.85 84,323,957.03 6,448,880.61 51,550,864.14 1,417,909.70 4,562,225.08 74,410.08 16,031,544.71 850,000.00	



WHERE IT CAME FROM	WHERE IT WENT
Gasoline Tax (continued)	Rebuild OK Access & Driver 4,847,417.74 State Transportation Fund
Horse Track Gaming\$ 22,555,303.85	Education Reform Rev. Fund\$ 19,848,667.38 General Revenue Fund 2,706,636.47
Income Tax - Corporate\$ 879,111,040.53	Ad Valorem Reim. Fund\$ 6,220,776.49 Constitutional Reserve Fund 29,972,329.98 Compressed NG Conv. Safety 26,678.00 Educ. Reform Revolving Fund 109,793,896.73 General Revenue Fund 452,137,847.78 Teacher's Retirement Fund 23,952,797.76 Refunded Net of Cancelled Vouchers
Income Tax - Individual \$ 4,439,532,791.28	Ad Valorem Reim. Fund\$ 36,878,569.12 Compressed NG Conv. Safety 150,709.00 Education Reform Rev. Fund 431,496,783.11 General Revenue Fund 2,886,695,307.92 Oklahoma Film Enhancement Rebate Prog. Rev. Fund 8,000,000.00 Okla. Tourism & Passenger Rail Revolving Fund 2,000,000.00 Public Transit Rev. Fund 3,000,000.00 Transfer to 1695A Qualified Aircraft Mfr. Ad Valorem Rebate 0.00 Rebuild Okla. Access & Driver Safety Fund



WHERE IT CAME FROM

WHERE IT WENT

Income Tax - Individual (continued)		Economic Development Pooled Finance Funds 23 Transfer to 1695Q - Quality Jobs Incentive Payments 54 Transfer to 1695W - Workers'	3,061,130.61 3,816,469.88 0,345,247.61
Income Tax Check-Offs\$ Balance, July 1, 2020	153,896.15 139.00	Blind & Deaf Fund	0.00 0.00 0.00 0.00 0.00 19,896.20 0.00 11,699.00 15,608.00 5.00 0.00 16,084.00 0.00 2,966.00 0.00 0.00 2,966.00 0.00 12,201.47



WHERE IT CAME FROM		WHERE IT WENT		
Income Tax Check-Offs (continued)		Okla. Silver-Haired Legislature & Alumni Assoc. Program Okla. Sports Eye Safety Prograr Public School Classroom	1,091.00 m 0.00	
		Support FundSupport of Domestic Violence	17,674.20	
		Sexual Assault Services	20.00	
		Support of Volunteer Fire Depts	0.00	
		Support Okla. General Rev. Fun Support Okla. Medicaid Progran	•	
		Support Okla. Nat'l. Guard	29.00	
		Support Program for Regional	25.00	
		Food Banks	35,348.28	
		Tulsa Reconciliation Education	·	
		& Scholarship Fund	0.00	
		Wildlife Diversity Fund	13,056.00	
		YMCA Youth & Gov't. Program	110.00	
		Reserve*	139.00	
Liquefied Natural Gas\$	0.00	Transfer\$	0.00	
Lodging Tax - City\$ Interest Earned	1,832,326.58 1,241.86	#1695B to Cities & Towns \$ Oklahoma Tax Comm. Fund Interest to Cities and Towns	1,823,164.89 9,161.69 1,241.86	
Lodging Tax - County\$ Interest Earned	5,416,674.84 3,714.38	#1695B to Counties \$ Oklahoma Tax Comm. Fund Interest to Counties Refunded	5,388,303.64 27,076.91 3,714.38 1,294.29	
Medical Marijuana\$	66,098,861.05	Drug & Alcohol Rehab Fund \$ General Revenue OK Medical Marijuana	10,155,403.71 30,466,211.17	
		Authority FundRefunded	25,472,344.00 4,902.17	



WHERE IT CAME FROM	WHERE IT WENT
Mixed Beverage Gross Receipts Tax\$ 72,954,577	.04 General Revenue Fund \$ 72,883,445.15 Refunded 71,131.89
Motor Vehicle Collections: Motor Lic. Agent Remits\$ 796,056,552 Motor Vehicle Rental Tax 9,606,017 Driver License Reinstatement Fee 2,729,587 Overweight Truck Permits 13,911,025 Cancelled Vouchers 44,496 Balance, July 1, 2020 (2,818,580)	.43 Counties for Roads



WHERE IT CAME FROM	WHERE IT WENT
Motor Vehicle Collections (continued)	State Transportation Fund 2,141,069.95 Trauma Care Assistance 3,073,987.50 Tribal License Plates 5,552,164.24 Wildlife Conservation Fund 217,142.74 Refunded 690,211.89 Transfer 933,663.64
Motor Fuel Special Assessment Fee\$ 31,227,922.71	Corporation Comm. Fund\$ 1,000,000.00 Corporation Comm. Storage Tank Regulation Rev. Fund 0.00 Dept. of Environmental Quality Revolving Fund 2,239,014.12 Environmental Trust Fund 0.00 Higher Education Facilities Revolving Fund 0.00 Participating Tribes 1,365,911.45 Petroleum Storage Tank Indemnity Fund 19,748,662.25 State Transportation Fund 0.00 Weigh Station Improvement Revolving Fund 6,000,000.00 Refunded 874,334.89
Multiple Injury Trust Fund \$ 49,687,127.27	Multiple Injury Trust Fund \$ 49,666,308.65 Refunded 20,818.62
NASCAR License Plates Transfer\$ 3,286.72	General Revenue Fund\$ 457.12 NASCAR Racing Plates



WHERE IT CAME FROM		WHERE IT WENT		
911 Fee\$	36,929,540.36	911 Fee\$ Dept. of Civil Emerg. Mgmt Oklahoma Tax Comm. Fund Refunded	34,063,640.09 2,491,363.68 374,530.78 5.81	
Occupational Health and Safety Tax\$	1,317,895.19	General Revenue Fund \$ Special Occupational Health and Safety Fund	0.00	
Oklahoma Tax Commission Reimbursement\$	9,009,030.87	OTC Reimbursement Fund \$	9,009,030.87	
Organ Donor Program\$	228,859.01	Department of Public Safety \$ Oklahoma Tax Comm. Fund Organ Donor Revolving Fund	1,951.42 337.16 226,570.43	
Pari-Mutuel Tax\$	1,087,651.19	Oklahoma Horse Racing Rev. Fund\$	1,087,651.19	
Petroleum Excise Tax on Gas \$ Cancelled Vouchers	5,835,491.16 962.80	Corp. Comm. Plugging Fund \$ General Revenue Fund Interstate Oil Compact Fund Oil & Gas Div. Revolving Fund Refunded	606,097.37 3,393,154.64 392,753.15 1,350,000.00 94,448.80	
Petroleum Excise Tax on Oil \$	6,278,441.78	Corp. Comm. Plugging Fund \$ General Revenue Fund Interstate Oil Compact Fund Oil & Gas Div. Revolving Fund Refunded	659,678.10 3,828,780.12 428,671.68 1,350,000.00 11,311.88	
Pick Six/Seven Wager\$	5,252.26	General Revenue Fund \$ Oklahoma Horse Racing Rev. Fund	0.00 5,252.26	
Prepaid Wireless 911 Fee\$ Balance, July 1, 2020	7,187.76 24,076.20	Certified 911 Entities\$ Oklahoma Tax Comm. Fund Reserve*	0.00 0.00 31,263.96	



WHERE IT CAME FROM	WHERE IT WENT
Printing & Revolving Fund \$ 4,657,512.8	Oklahoma Tax Comm. Fund \$ 4,645,558.08 Refunded 11,954.75
Pro Sporting Event Ticket \$ 41,470.0	General Revenue Fund \$ 41,470.00
Public Service Penalties\$ 16,638.0	Counties for Ad Valorem Dist.\$ 8,319.01 General Revenue Fund 8,318.99
Registered Agents Fees\$ 2,755,442.7	75 General Revenue Fund\$ 2,755,442.75
Rural Electric Co-op License \$ 5,585.8	General Revenue Fund \$ 5,585.81
Sales Tax - State \$ 2,471,428,426.8 Cancelled Vouchers 1,432,433.6 Interest Earned 1,684,092.2	General Revenue Fund 2,063,168,204.94
Sales Tax - Motor Vehicle \$ Interest Earned 166,671,003.7 Cancelled Vouchers 111,962.9 15,667.4 15,667.4	General Revenue Fund 135,350,005.45



WHERE IT CAME FROM		WHERE IT WENT		
Sales Tax - Motor Vehicle (c	ontinued)	Teacher's Retirement Revolving Fund Payments to Tribes Refunded	6,230,504.83 4,648,008.93 67,504.00	
Sales Tax - City\$ Interest Earned	1,995,461,702.60 1,343,595.00	#1695B to Cities & Towns\$ 1, Oklahoma Tax Comm. Fund Interest to Cities and Towns	985,498,766.76 9,962,935.84 1,343,595.00	
Sales Tax - County\$ Interest Earned	326,739,808.00 219,759.02	#1695B to Counties\$ Oklahoma Tax Comm. Fund Interest to Counties	325,108,767.50 1,631,040.50 219,759.02	
Sales Tax Permits\$	666,099.50	General Revenue Fund \$	666,099.50	
Sales Tax Vendors List\$	600.00	Oklahoma Tax Comm. Fund \$	600.00	
Self Insurance Guaranty Fund\$	4,709.91	Self Insurance Guaranty Fund \$	4,709.91	
Service Charge Fee\$	19,555.93	Oklahoma Tax Comm. Fund \$	19,555.93	
Severance Tax on Gas \$ Cancelled Vouchers	366,972,219.83 173,677.75	Counties for Roads \$ General Revenue Fund School Districts Refunded	30,268,050.26 281,945,361.42 30,268,050.26 24,664,435.64	
Severance Tax on Oil \$ Cancelled Vouchers	375,206,345.34 210,598.21	Circuit Engineering Dist. Revolving Fund\$ Common Education Technical Fund Community Water Infrastructure Development Rev. Fund Conservation Commission Infrastructure Rev. Fund Counties for Roads Counties for Bridge and Road Improvement Fund	1,824,136.06 47,035,977.69 2,964,022.31 2,964,022.31 32,248,649.02 12,750,642.50	



WHERE IT CAME FROM		WHERE IT WENT		
Severance Tax on Oil (continued	i)	Higher Educ. Capital Fund 4 Oklahoma Student Aid Revolving Fund 4 School Districts 3 Tourism and Recreation Capital Expenditure Rev. Fund	36,654,275.54 47,035,977.69 47,035,977.69 32,248,649.02 2,964,022.31 9,690,591.41	
Special Fuel Decals\$	82,553.00	General Revenue Fund \$ State Transportation Fund	20,205.26 62,347.74	
Special Fuel Tax\$	38,161.38	Circuit Engineering Dist. Revolving Fund\$ Counties for Bridge & Road Improvement Fund Counties for Roads General Revenue Fund State Transportation Fund	149.20 1,043.35 11,818.22 429.33 24,721.28	
Special License Plates: Transfer\$	930,376.92	ABATE Oklahoma	1,800.00 875.00 5,784.00 9,540.00 240.00 600.00 15,200.00 1,040.00 720.00 0.00 3,760.00 297,640.00 5,820.00 1,340.00	



WHERE IT CAME FROM

Special License Plates (continued)

WHERE IT WENT

Deer Creek Foundation Dept. of Commerce Rev. Fund Downed Biker Association Ducks Unlimited EMT Death Benefit Rev. Fund	2,720.00 300.00 1,820.00 3,400.00 2,860.00
Education Reform Rev. Fund	139.15
Environmental Educ. Rev. Fund Firemen's Museum and	9,984.00
Building Memorial Fund	59,780.00
Folds of Honor Incorporated	3,425.00
4-H Club	220.00
45th Infantry Div. Museum Fund	1,240.00 540.00
Heartland Scholarship Fund Higher Education Rev. Fund	139.15
Historic Greenwood Dist. Festival	4,275.00
Historical Society Rev. Fund	1,020.00
Intellectual Disabilites Rev. Fund	44,646.00
Law Enforcement Retirement Fund	4,940.00
Lions Club Service Foundation	90.00
March of Dimes	40.00
Monarch Butterfly	12,540.00
Oklahoma Aeronautics Comm.	7,272.00
Okla. Dept. Career & Technology	000.00
Education Ag. Rev. Fund - FFA	680.00
Okla. Pet Overpopulation Fund Oklahoma Route 66 Association	5,140.00
	460.00 159,562.92
Okla. Teacher Retirement Rev. Fund	3,000.00
Okla. Tennis Foundation	2,780.00
Okla. Women Veterans Org	2,920.00
Pancreatic Cancer Research Fund	1,360.00
Patriot License	11,100.00
Pittsburg State University	2,800.00
Public School Classroom Support	342.00
Quarter Horse Revolving Fund	2,480.00



WHERE IT CAME FROM	WHERE IT WENT
Special License Plates (continued)	Spec. Prog. Assist. Rev. Fund Realtor's License
State/Tribal Compact Stamps: Original Cigarette \$ 10,567,523.15 New Rate Cigarette \$ 12,987,519.35 Payments \$ 47,870,306.32 HB 1010XX Collections \$ 23,540,765.55	Belle Maxine Hilliard Breast and Cervical Cancer Fund\$ 87,016.38 Cancer Center Service Revolving Fund



WHERE IT CAME	FROM	WHERE IT WENT
Sustaining Energy Resources Fee\$	889,685.98	Comm. on Marginally Producing Oil & Gas Wells\$ Oklahoma Tax Commission Fund Sustaining Okla. Energy Resources 26,690.59 862,995.39
Tax Security Fund\$ Balance, July 1, 2020 Cancelled Vouchers	437,601.00 3,625,722.68 1,500.00	Refunded
Telephone Surcharge \$ Balance, July 1, 2020	248,008.29 (214,355.54)	Telecommunications for Hearing Impaired Rev. Fund \$ 33,652.75
Tire Recycling Fee\$	17,678,551.20	\$2.50 Fee for Dept. of Environmental Quality Revolving Fund\$ 3,079,096.00 Dept. of Environmental Quality Revolving Fund 590,294.00 General Revenue Fund 260,839.39 Oklahoma Tax Comm. Fund 230,984.00 Used Tire Recycling Indemnity Fund 13,516,556.49 Refunded 781.32
Tobacco Products License \$	67,310.00	Oklahoma Tax Commission Reimbursement Fund \$ 67,310.00
Tobacco Products Tax: Original Rate Collections\$ New Rate Collections	31,115,446.06 38,041,816.54	Belle Maxine Hilliard Breast and Cervical Cancer Fund\$ 167,384.00 Cancer Center Service Revolving Fund



WHERE IT CAME FROM		WHERE IT WENT	
Tobacco Products Tax (contin	nued)	New Rate General Revenue Fund	3 4 8 0 2 8
Tourism Gross Receipts Tax\$ Balance, July 1, 2020	0.00 112,975.34	General Revenue Fund\$ 0.00 OK Tourism Promotion Rev. Fund Reserve*	0
Transport and Reclaimer Permits\$	32,705.00	General Revenue Fund\$ 32,410.00 Refunded 295.00	
Tribal Cigarette/Tobacco Payron Original Cigarette Payments	0.00 0.00 2,885,612.50	Belle Maxine Hilliard Breast and Cervical Cancer Fund\$ 59,573.29 Cancer Center Service Revolving Fund	7 0 9



WHERE IT CAME FROM		WHERE IT WENT		
Tribal Cigarette/Tobacco Payments (continued)		Okla. Health Care Authority Okla. Emer. Response Sys. Stabilization & Improve	3,561,949.47	
		Revolving Fund OSU Osteopathic Medicine Revolving Fund Tobacco Prevention and	0.00	
			417,013.07	
		Cessation Rev. Fund Trauma Care Assist. Rev. Fund Tribal Trust Account 1695T	88,915.38 1,012,746.03 12,325,025.57	
Unapplied Payments\$ Balance, July 1, 2020	8,718.61 7,709.97	Reserve*\$	16,428.58	
Unclassified Receipts\$ Balance, July 1, 2020	61,437.73 386,838.57	General Revenue Fund \$ Refunded Reserve* Transfer out	94,832.69 437,595.97 (274,308.06) 190,155.70	
Use Tax - State\$ 47 Interest Earned Cancelled Vouchers	8,095,993.60 357,313.65 143,379.58	Educ. Reform Rev. Fund \$ Educ. Reform RF HB 1019XX General Revenue Fund \$ Oklahoma Historical Society	52,156,520.72 20,500,000.00 370,324,356.01	
		Capital Improv. Rev. Fund Oklahoma Tourism Rev. Fund Oklahoma Tourism Capital	146,561.79 757,235.89	
		Improvement Rev. Fund Teacher's Retirement Fund Transfer to 1695E - Qualified	1,367,910.00 15,915,528.92	
		Manufacturer Rebate	107,513.19 17,321,060.31	



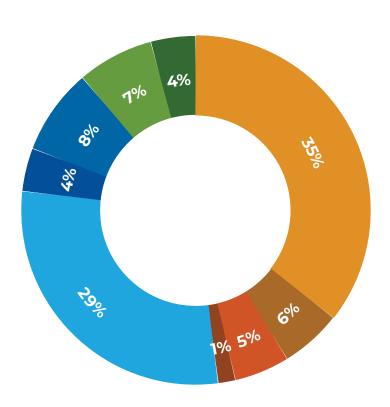
WHERE IT CAME I	FROM	WHERE IT WENT
Use Tax - City\$		#1695U to Cities
Use Tax - County\$ Interest Earned		#1695U to Counties
Vehicle Revenue Tax Stamps\$	50,191.08	General Revenue Fund \$ 50,191.08
Wire Transmitter Fee\$	11,454,268.67	Drug Money Laundering & Wire Transmitter Rev. Fund \$ 11,454,268.67
Workers' Compensation Insurance Premium Tax \$	6,245,742.35	Multiple Injury Trust Fund 2,245,415.34 Workers' Comp Comm. 4,000,000.00 Workers' Comp Admin Fund 0.00 Refunded

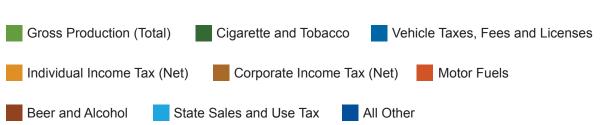
*Reserve - Funds held in litigation or for other disposition.



THE OKLAHOMA TAX DOLLAR FISCAL YEAR 2020-2021

HOW FUNDS WERE PAID IN

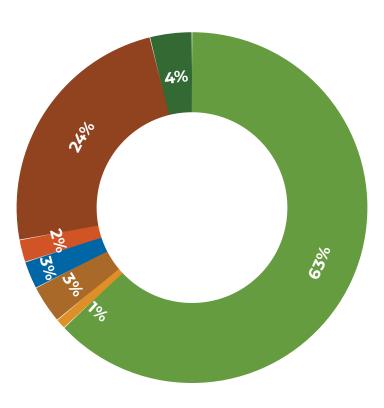


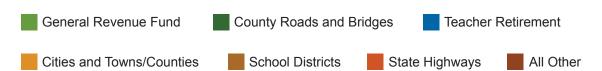




THE OKLAHOMA TAX DOLLAR FISCAL YEAR 2020-2021

HOW FUNDS WERE ALLOCATED







FISCAL YEAR	ALCOHOLIC BEVERAGE TAX	BEVERAGE TAX AND LICENSE	CIGARETTE TAX AND LICENSE
1987-88	\$ 22,854,857.62	\$ 20,407,801.13	\$ 77,025,019.81
1988-89	22,746,924.78	20,453,797.43	71,758,582.13
1989-90	21,322,343.54	20,964,717.45	64,844,874.31
1990-91	22,334,739.85	21,906,697.30	61,134,184.61
1991-92	24,484,489.08	21,904,683.97	59,938,189.24
1992-93	23,561,685.89	22,223,294.17	59,620,956.38
1993-94	21,640,310.12	23,223,491.26	58,720,852.35
1994-95	20,628,294.63	23,262,389.54	59,836,554.25
1995-96	21,262,454.53	23,541,345.18	59,410,347.29
1996-97	21,474,281.97	22,978,239.70	60,037,768.18
1997-98	21,553,557.26	22,954,286.87	59,185,348.52
1998-99	21,876,950.17	24,389,796.22	57,689,056.21
1999-00	22,723,044.83	24,116,660.13	54,962,083.60
2000-01	23,123,522.87	23,815,059.73	53,413,374.62
2001-02	23,203,429.51	24,513,301.28	50,194,174.41
2002-03	24,398,575.92	24,234,319.98	49,556,356.67
2003-04	25,300,218.24	24,811,245.00	47,400,129.71
2004-05	26,596,570.02	24,639,440.65	89,162,719.24
2005-06	27,609,293.01	25,093,114.22	171,367,929.40
2006-07	29,244,617.04	26,004,202.19	175,180,528.57
2007-08	31,210,006.85	26,444,356.75	183,809,900.77
2008-09	32,460,352.97	27,088,268.24	182,732,906.05
2009-10	32,588,698.20	26,467,227.89	179,591,949.68
2010-11	34,494,603.28	26,215,211.69	192,487,361.26
2011-12	35,776,423.62	26,074,043.43	202,381,480.54
2012-13	37,430,642.77	25,671,907.10	187,704,518.35
2013-14	39,088,073.03	25,184,759.04	174,976,464.15
2014-15	39,653,188.07	23,966,942.89	178,483,900.32
2015-16	40,292,200.59	24,284,410.33	176,429,527.59
2016-17	41,532,213.64	23,736,918.38	174,413,414.84
2017-18	42,579,090.70	23,072,578.83	174,538,716.91
2018-19	57,878,383.19	6,946,182.21	241,151,494.29
2019-20	65,262,995.02	81,038.22	276,289,380.80
2020-21	73,866,835.74	45,952.12	275,301,576.93



FISCAL YEAR	CORPORATE FRANCHISE TAX	GASOLINE EXCISE TAX	GROSS PRODUCTION (SEVERANCE TAX)
1987-88	\$ 29,165,946.73	\$ 260,623,155.06	\$ 384,350,038.77
1988-89	31,870,387.98	262,391,848.31	367,940,574.94
1989-90	30,151,869.50	257,946,909.29	396,017,037.36
1990-91	31,982,535.31	252,513,480.71	411,833,398.83
1991-92	34,473,871.18	255,085,238.03	352,833,539.38
1992-93	34,807,512.45	261,343,561.58	393,923,620.72
1993-94	33,137,308.23	270,081,640.25	366,920,185.64
1994-95	37,488,141.18	269,691,827.48	304,820,115.47
1995-96	37,061,721.02	277,570,832.38	319,872,733.61
1996-97	40,609,631.42	288,186,091.41	407,984,189.30
1997-98	43,252,598.30	295,453,185.30	355,203,676.44
1998-99	38,408,335.84	294,625,500.86	249,405,330.04
1999-00	44,020,388.09	297,860,742.94	404,797,409.32
2000-01	43,390,067.39	290,106,696.19	735,228,790.38
2001-02	43,985,617.30	299,449,743.40	411,466,717.16
2002-03	42,971,021.87	295,443,382.40	592,896,596.01
2003-04	42,689,670.78	302,800,579.83	691,778,683.23
2004-05	42,094,064.80	302,625,479.28	863,919,366.55
2005-06	44,019,735.24	313,105,945.98	1,153,000,310.87
2006-07	46,131,517.38	282,451,545.32	987,972,285.22
2007-08	49,368,021.18	287,351,081.20	1,249,985,305.22
2008-09	49,256,040.31	305,202,959.77	1,158,639,144.86
2009-10	47,610,979.71	302,482,633.39	857,470,763.78
2010-11	29,648,467.84	301,155,918.90	964,935,883.60
2011-12	1,975,309.22	301,269,750.04	882,660,378.39
2012-13	459,493.66	298,168,227.27	702,508,729.05
2013-14	5,867,924.27	301,612,900.45	843,708,333.99
2014-15	55,707,796.99	307,941,182.18	683,517,351.27
2015-16	52,909,719.25	330,415,610.57	355,906,162.62
2016-17	50,127,533.39	308,079,273.04	429,814,536.05
2017-18	58,896,540.51	318,401,176.32	683,955,074.08
2018-19	55,299,200.43	365,224,694.22	1,153,137,995.05
2019-20	50,326,992.32	365,876,212.11	815,684,230.19
2020-21	53,089,913.12	359,219,486.56	742,178,565.17



FISCAL YEAR	TOTAL INCOME TAX	SALES TAX (STATE ONLY)
1987-88	\$ 1,087,802,020.98	\$ 720,617,036.57
1988-89	1,212,735,586.14	741,154,594.19
1989-90	1,273,244,733.30	797,801,533.18
1990-91	1,537,508,655.15	914,166,144.94
1991-92	1,575,105,747.43	933,260,371.13
1992-93	1,663,795,466.66	963,946,124.46
1993-94	1,740,972,482.42	1,037,995,359.77
1994-95	1,854,084,640.35	1,082,606,025.06
1995-96	1,970,190,154.03	1,140,278,257.32
1996-97	2,188,886,965.94	1,196,522,747.55
1997-98	2,433,543,442.27	1,250,691,551.19
1998-99	2,608,552,852.35	1,304,901,412.95
1999-00	2,730,883,008.94	1,373,889,863.62
2000-01	2,905,674,203.95	1,457,854,666.44
2001-02	2,985,724,811.66	1,455,966,209.97
2002-03	2,874,367,248.65	1,422,902,928.14
2003-04	3,063,040,440.43	1,515,360,556.51
2004-05	3,327,902,994.54	1,574,890,574.21
2005-06	3,785,151,544.62	1,721,568,174.17
2006-07	4,041,754,427.28	1,820,605,119.63
2007-08	3,890,555,000.24	1,972,101,510.49
2008-09	3,715,023,639.59	2,015,216,791.35
2009-10	3,266,190,476.83	1,836,118,059.69
2010-11	3,496,279,755.36	2,010,705,806.12
2011-12	3,855,827,402.18	2,203,993,461.60
2012-13	4,123,861,207.68	2,309,126,244.67
2013-14	4,133,952,988.18	2,368,921,430.67
2014-15	4,403,728,604.96	2,429,396,978.62
2015-16	4,123,673,338.04	2,288,638,150.35
2016-17	3,925,108,918.62	2,226,863,948.01
2017-18	4,259,870,234.54	2,433,040,054.98
2018-19	4,600,342,684.41	2,530,156,968.02
2019-20	4,373,571,863.36	2,396,105,189.68
2020-21	5,318,643,831.81	2,471,428,426.81



FISCAL YEAR	TOBACCO PRODUCTS TAX AND LICENSE
1987-88	\$ 7,588,867.54
1988-89	7,775,579.86
1989-90	8,261,426.15
1990-91	8,605,095.01
1991-92	9,011,092.56
1992-93	9,665,004.32
1993-94	10,622,914.27
1994-95	11,307,777.31
1995-96	11,256,302.12
1996-97	11,205,801.61
1997-98	11,073,449.68
1998-99	11,798,115.22
1999-00	11,912,561.93
2000-01	12,001,630.60
2001-02	11,496,852.26
2002-03	12,284,532.09
2003-04	12,424,875.82
2004-05	18,708,447.75
2005-06	27,096,112.12
2006-07	26,373,544.15
2007-08	27,222,520.09
2008-09	28,359,841.56
2009-10	30,006,855.67
2010-11	35,056,774.90
2011-12	38,296,123.50
2012-13	40,613,790.07
2013-14	44,281,383.95
2014-15	49,153,256.75
2015-16	53,214,959.67
2016-17	55,441,948.95
2017-18	57,796,291.12
2018-19	60,987,864.10
2019-20	62,899,104.89
2020-21	69,224,572.60



Oklahoma City, OK 73194







