Employer Sponsered Insurance (ESI)

Fast Facts

May 2018



Business, insurance, state government and you

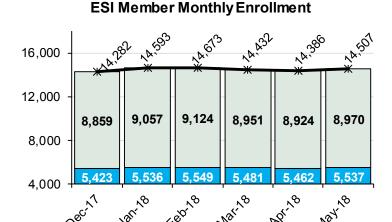
Working Together to

Insure Oklahoma!

The Insure Oklahoma Employer Sponsored Insurance program is designed to assist small business owners, employees and their dependents with health insurance premiums. Find out more information by visiting www.insureoklahoma.org.

Employer-Sponsored Insurance (ESI)

	Total Current Enrollment			New Enrollment this Month		
	Male	Female	Total	Male	Female	Total
Employee	4,664	7,068	11,732	215	334	549
Spouse	714	1,708	2,422	43	67	110
Student	49	74	123	10	5	15
Dependent	110	120	230	14	9	23
Total	5,537	8,970	14,507	282	415	697



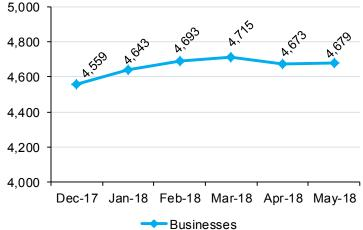
■ Male

Business Activity with Employee Participation Counts 1 to 51 to 99 100 & Over 26 to 50 Total *None 25 Current 3,643 418 248 250 4,651 2 0 22 0 4 28 New 4.679 **Total** 3,665 420 248 254

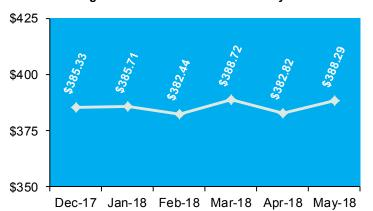
*Some approved businesses may not have approved employees.

ESI Business Monthly Enrollment

□ Female



Average OHCA Premium Assistance Payments



Data is compiled by the Office of Data Governance & Analytics and is valid as of the date of the report; any subsequent figures for this group for this time period may vary. www.insureoklahoma.org

Individual Plan (IP)

Fast Facts

May 2018



Business, insurance, state government and you

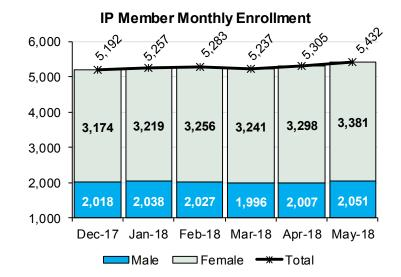
Working Together to

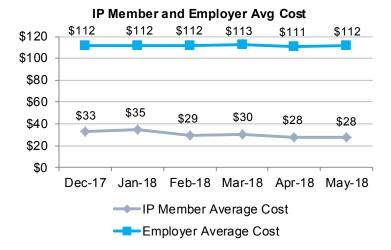
Insure Oklahoma!

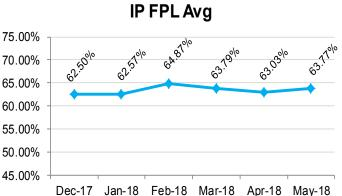
The Insure Oklahoma Individual Plan program is designed to provide Oklahoma individuals with health insurance for themselves and their dependents if eligible. It is available to Oklahomans who are not qualified for an employer-sponsored health plan and work for an Oklahoma small business with 250 or fewer full time employees; temporarily unemployed adults who are eligible to receive unemployment benefits through the Oklahoman Employment Security Commission; or working adults with a disability who work for any size employer and have a "ticket to work". Find out more information by visiting www.insureoklahoma.org

Individual Plan (IP)

	Total Current Enrollment			New Enrollment this Month		
	Male	Female	Total	Male	Female	Total
Employee	1,657	2,570	4,227	290	498	788
Spouse	312	683	995	56	118	174
Student	82	128	210	25	44	69
Total	2,051	3,381	5,432	371	660	1,031







Average IP M	ember Premium*	\$30.62
--------------	----------------	---------