Employer Sponsored Insurance (ESI)

Fast Facts

July 2015



Business, insurance, state government and you Working Together to *Insure Oklahoma!*

The Insure Oklahoma Employer Sponsored Insurance program is designed to assist small business owners, employees and their dependents with health insurance premiums. Find out more information by visiting www.insureoklahoma.org.

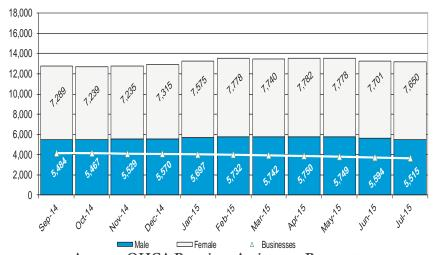
Employer-Sponsored Insurance (ESI)

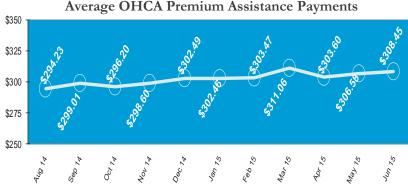
	Total Current Enrollment			Breakdown of Current Enrollment					
				New Enrollment this Month			Expanded 185 to 200% FPL		
	Male	Female	Total	Male	Female	Total	Male	Female	Total
Employee	4,886	5,995	10,881	153	255	408	669	551	1,220
Spouse	464	1,501	1,965	25	31	56	47	169	216
Student	44	54	98	0	2	2	7	6	13
Dependent	121	100	221	0	1	1	121	100	221
Total	5,515	7,650	13,165	178	289	467	844	826	1,670

	Business Activity with Employee Participation					
	Counts					
	0 to 25	26 to 50	51 to 100	Total		
Current	3,335	196	88	3,619		
New	19	1	0	20		
Total	3,354	197	88	3,639		

Some approved businesses may not have approved employees.

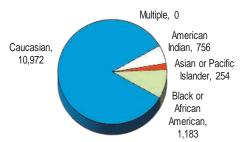
Member and Employer Monthly Enrollment





Effective February 2007 OHCA Per Member Per Month reporting will be of the previous month due to semi-monthly payments verses monthly payments.

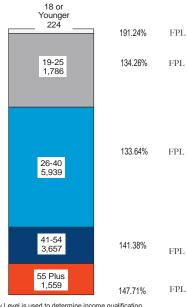
Race Breakdown of ESI Members



Hispanic Ethnicity 1,047

Race is self-reported by members at the time of enrollment. The multiple race members have selected two or more races. Hispanic is an ethnicity not a race. Hispanics can be of any race and are accounted for in a race category above.

Age Breakdown with Average Federal Poverty Level of ESI Members



Federal Poverty Level is used to determine income qualification

	Insure Oklahoma ESI by Region				
	Employers	Employee/ Spouse	Participating Counties		
Region 1	411	1,819	16 of 16		
Region 2	241	839	16 of 16		
Region 3	1,125	3,552	6 of 6		
Region 4	881	2,872	5 of 5		
Region 5	648	2,818	18 of 18		
Region 6	333	1,265	16 of 16		
Total	3,639	13,165	77 of 77		

Regions identified on Insure Oklahoma/OEPIC Region map on next page.

Data is compiled by Reporting and Statistics and valid as of the date of the report; any subsequent figures for this group for this time period may vary. www.insureoklahoma.org

Individual Plan (IP) Fast Facts

July 2015



Business, insurance, state government and you Working Together to *Insure Oklahoma!*

The Insure Oklahoma Individual Plan program is designed to provide Oklahoma individuals with health insurance for themselves and their dependents if eligible. It is available to Oklahomans who are not qualified for an employer-sponsored health plan and work for an Oklahoma small business with 99 or fewer full time employees; temporarily unemployed adults who are eligible to receive unemployment benefits through the Oklahoman Employment Security Commission; or working adults with a disability who work for any size employer and have a "ticket to work". Find out more information by visiting www.insureoklahoma.org.

Individual Plan (IP)

	Total Current Enrollment				
	Male	Female	Total		
Employee	1,325	1,799	3,124		
Spouse	231	636	867		
Student	68	103	171		
Dependent	0	0	0		
Total	1,624	2,538	4,162		

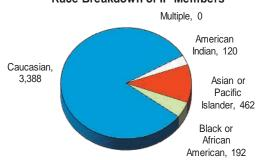
New Enrollment this Month					
Male	Female	Total			
14	26	40			
5	5	10			
2	3	5			
0	0	0			
21	34	55			

IP Application Type Breakdown



Unduplicated Counts	
IP Members SFY2016 (July 2015 - Current)	4,162
IP Members Since Program Inception March 2007	42,394
Miscellaneous	
Average IP Member Premium*	\$36.80
Average Federal Poverty Level of IP Members	61.14%
Federal Poverty Level is used to determine income qualification.	

Race Breakdown of IP Members



Hispanic Ethnicity 213

Race is self-reported by members at the time of enrollment. The multiple race members have selected two or more races. Hispanic is an ethnicity not a race Hispanics can be of any race and are accounted for in a race category above.

IP Age Breakdown with Average Federal Poverty Level for each group.



^{*}Dependents effective 9/1/2010 doesn't show on graph being a small group at this time.

*IP qualifying FPL decreased to 100%.

Insure Oklahoma/OEPIC Region Map

