Employer Sponsored Insurance (ESI)

Fast Facts

April 2015



Business, insurance, state government and you Working Together to Insure Oklahoma!

The Insure Oklahoma Employer Sponsored Insurance program is designed to assist small business owners, employees and their dependents with health insurance premiums. Find out more information by visiting www.insureoklahoma.org.

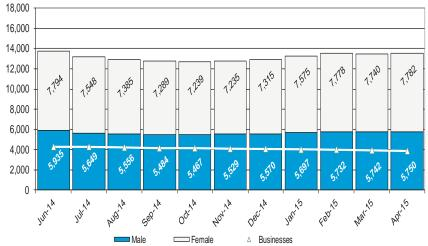
Employer-Sponsored Insurance (ESI)

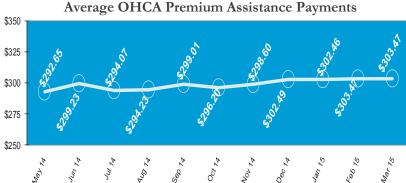
	Total Current Enrollment			Breakdown of Cu New Enrollment this Month			urrent Enrollment Expanded 185 to 200% FPL		
	Male	Female	Total	Male	Female	Total	Male	Female	Total
Employee	5,105	6,078	11,183	250	277	527	688	515	1,203
Spouse	471	1,538	2,009	14	51	65	53	184	237
Student	39	59	98	1	0	1	6	7	13
Dependent	135	107	242	2	2	4	135	107	242
Total	5,750	7,782	13,532	267	330	597	882	813	1,695

	Business Activity with Employee Participation					
	Counts					
	0 to 25	26 to 50	51 to 100	Total		
Current	3,538	205	84	3,827		
New	31	4	2	37		
Total	3,569	209	86	3,864		

Some approved businesses may not have approved employees.

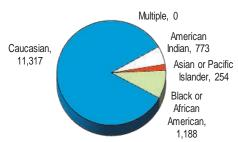
Member and Employer Monthly Enrollment





Effective February 2007 OHCA Per Member Per Month reporting will be of the previous month due to semi-monthly

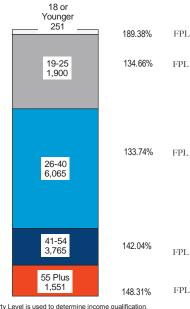
Race Breakdown of ESI Members



Hispanic Ethnicity 1,058

Race is self-reported by members at the time of enrollment. The multiple race members have selected two or more races. Hispanic is an ethnicity not a race. Hispanics can be of any race and are accounted for in a race category above.

Age Breakdown with Average Federal **Poverty Level of ESI Members**



Federal Poverty Level is used to determine income qualification

	Insure Oklahoma ESI by Region				
	Employers	Employee/ Spouse	Participating Counties		
egion 1	431	1,836	16 of 16		
egion 2	262	889	16 of 16		
egion 3	1,178	3,699	6 of 6		
egion 4	947	2,963	5 of 5		
egion 5	689	2,853	18 of 18		
egion 6	357	1,292	16 of 16		
Total	3,864	13,532	77 of 77		

Regions identified on Insure Oklahoma/OEPIC Region map on next page.

Region Region

Region Region

Region

Region

Individual Plan (IP) Fast Facts

April 2015



Business, insurance, state government and you Working Together to *Insure Oklahoma!*

The Insure Oklahoma Individual Plan program is designed to provide Oklahoma individuals with health insurance for themselves and their dependents if eligible. It is available to Oklahomans who are not qualified for an employer-sponsored health plan and work for an Oklahoma small business with 99 or fewer full time employees; temporarily unemployed adults who are eligible to receive unemployment benefits through the Oklahoman Employment Security Commission; or working adults with a disability who work for any size employer and have a "ticket to work". Find out more information by visiting www.insureoklahoma.org.

Individual Plan (IP)

	Total Current Enrollment			
	Male	Female	Total	
Employee	1,430	1,866	3,296	
Spouse	245	679	924	
Student	70	119	189	
Dependent	0	0	0	
Total	1,745	2,664	4,409	

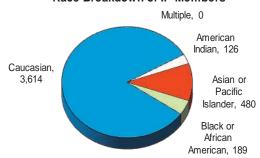
New Enrollment this Month					
Male	Female	Total			
43	56	99			
4	13	17			
1	6	7			
0	0	0			
48	75	123			

IP Application Type Breakdown



Unduplicated Counts	
IP Members SFY2015 (July 2014 - Current)	6,439
IP Members Since Program Inception March 2007	42,101
Miscellaneous	
Average IP Member Premium*	\$36.54
Average Federal Poverty Level of IP Members	61.39%
Federal Poverty Level is used to determine income qualification.	

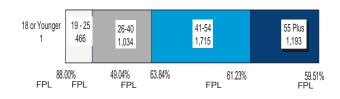
Race Breakdown of IP Members



Hispanic Ethnicity 207

Race is self-reported by members at the time of enrollment. The multiple race members have selected two rmore races. Hispanic is an ethnicity not a race Hispanics can be of any race and are accounted for in a race category above.

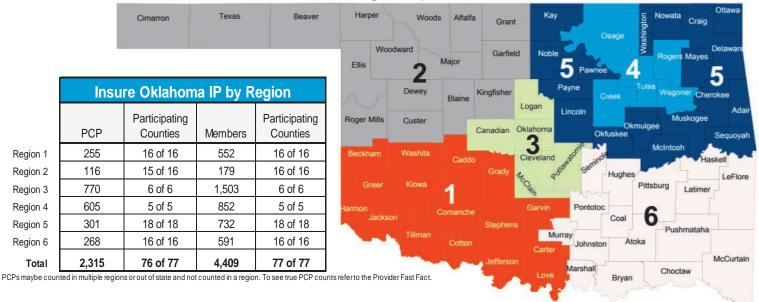
IP Age Breakdown with Average Federal Poverty Level for each group.



^{*}Dependents effective 9/1/2010 doesn't show on graph being a small group at this time.

*IP qualifying FPL decreased to 100%.

Insure Oklahoma/OEPIC Region Map



Data is compiled by Reporting and Statistics and valid as of the date of the report; any subsequent figures for this group for this time period may vary. www.insureoklahoma.org