# Employer Sponsored Insurance (ESI)

### Fast Facts

## September 2014



Business, insurance, state government and you Working Together to *Insure Oklahoma!* 

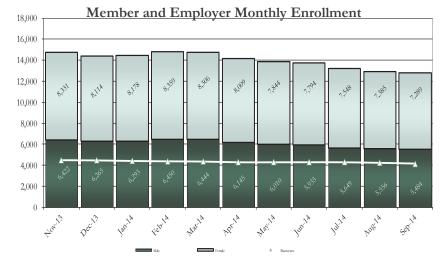
The Insure Oklahoma Employer Sponsored Insurance program is designed to assist small business owners, employees and their dependents with health insurance premiums. Find out more information by visiting www.insureoklahoma.org.

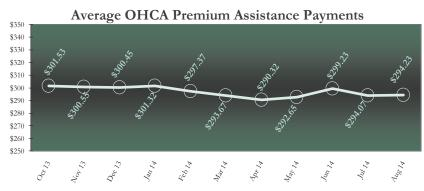
### Employer-Sponsored Insurance (ESI)

			_						`
	Total Current Enrollment			Breakdown of Current Enrollment					
				New Enrollment this Month			Expanded 185 to 200% FPL		
	Male	Female	Total	Male	Female	Total	Male	Female	Total
Employee	4,882	5,621	10,503	166	164	330	617	503	1,120
Spouse	452	1,515	1,967	7	29	36	57	161	218
Student	38	63	101	0	0	0	4	9	13
Dependent	112	90	202	1	1	2	112	90	202
Total	5,484	7,289	12,773	174	194	368	790	763	1,553

	Business Activity with Employee Participation					
	Counts					
	0 to 25	26 to 50	51 to 100	Total		
Current	3,860	191	82	4,133		
New	11	1	2	14		
Total	3,871	192	84	4,147		

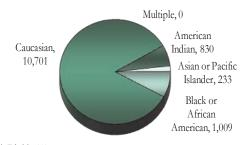
Some approved businesses may not have approved employees.





Effective February 2007 OHCA Per Member Per Month reporting will be of the previous month due to semi-monthly payments verses monthly payments.

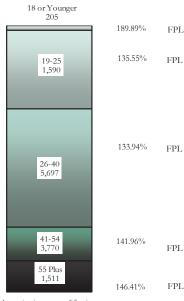
### Race Breakdown of ESI Members



Hispanic Ethnicity 899

Race is self-reported by members at the time of enrollment. The multiple race members have selected two or more races. Hispanic is an ethnicity not a race. Hispanics can be of any race and are accounted for in a race category above.

#### Age Breakdown with Average Federal Poverty Level of ESI Members



Federal Poverty Level is used to determine income qualification.

	Insure Oklahoma ESI by Region			
	Employers	Employee/ Spouse	Participating Counties	
Region 1	475	1,670	16 of 16	
Region 2	276	758	16 of 16	
Region 3	1,276	3,492	6 of 6	
Region 4	1,035	2,908	5 of 5	
Region 5	706	2,662	18 of 18	
Region 6	379	1,283	16 of 16	
Total	4,147	12,773	77 of 77	

Regions identified on Insure Oklahoma/OEPIC Region map on next page.

Data is compiled by Reporting and Statistics and valid as of the date of the report; any subsequent figures for this group for this time period may vary. www.insureoklahoma.org

# Individual Plan (IP) Fast Facts



Business, insurance, state government and you Working Together to *Insure Oklahoma!* 

# September 2014

The Insure Oklahoma Individual Plan program is designed to provide Oklahoma individuals with health insurance for themselves and their dependents if eligible. It is available to Oklahomans who are not qualified for an employer-sponsored health plan and work for an Oklahoma small business with 99 or fewer full time employees; temporarily unemployed adults who are eligible to receive unemployment benefits through the Oklahoman Employment Security Commission; or working adults with a disability who work for any size employer and have a "ticket to work". Find out more information by visiting <a href="https://www.insureoklahoma.org">www.insureoklahoma.org</a>.

### Individual Plan (IP)

	Total Current Enrollment				
	Male	Female	Total		
Employee	1,517	1,853	3,370		
Spouse	250	758	1,008		
Student	55	103	158		
Dependent	0	0	0		
Total	1,822	2,714	4,536		

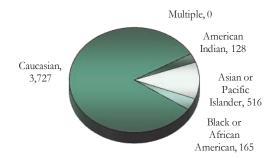
New Enrollment this  Month				
Male	Female	Total		
9	23	32		
3	6	9		
0	7	7		
0	0	0		
12	36	48		

#### IP Application Type Breakdown



Unduplicated Counts	
IP Members SFY2015 (July 2014 - Current)	5,231
IP Members Since Program Inception March 2007	41,333
Miscellaneous	
Average IP Member Premium*	\$37.33
Average Federal Poverty Level of IP Members	62.62%
Federal Poverty Level is used to determine income qualification.	


### Race Breakdown of IP Members



#### Hispanic Ethnicity 180

Race is self-reported by members at the time of enrollment. The multiple race members have selected two or more races. Hispanic is an ethnicity not a race. Hispanics can be of any race and are accounted for in a race category above.

### IP Age Breakdown with Average Federal Poverty Level for each group.



<sup>\*</sup>Dependents effective 9/1/2010 doesn't show on graph being a small group at this time.

### \*IP qualifying FPL decreased to 100%. Insure Oklahoma/OEPIC Region Map

