Insure Oklahoma Fast Facts



Business, insurance, state government and you Working Together to *Insure Oklahoma!*

July 2012

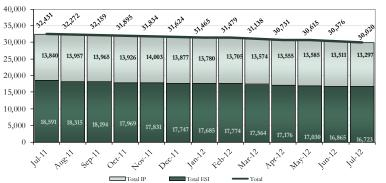
Insure Oklahoma is an innovative program Oklahoma has created to bridge the gap in the health care coverage for low-income working adults. Under the Employer-Sponsored Insurance (ESI) program, premium costs are shared by the state (60 percent), the employer (25 percent) and the employee (15 percent). The Individual Plan (IP) allows people who can't access the benefits through their employer, including those who are self-employed or may be temporarily unemployed, to buy health insurance directly through the state. Find out more information by visiting <u>www.insureoklahoma.org</u> or by calling 1-888-365-3742.

Insure Oklahoma Total Enrollment

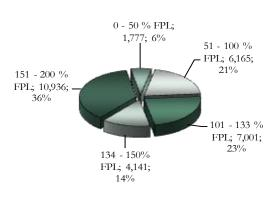
Qualifying Enrollment		Enrollment	% of Total
Employer Sponsored Insurance (ESI)	Employee	13,452	44.81%
Employer Sponsored Insurance (ESI)	Spouse	2,790	9.29%
Individual Plan (IP)	Employee	9,683	32.26%
Individual Plan (IP)	Spouse	3,090	10.29%
Student (ESI)		122	0.41%
Student (IP)		410	1.37%
Dependent (ESI)		359	1.20%
Dependent (IP)		114	0.38%
Businesses		4,867	
Carriers / HealthPlans		22 / 488	
Primary Care Physician		1,627	

Total Enrollment	30,020 ESI IP	ESI	16,723	56%
		IP	13,297	44%

Total Insure Oklahoma Member Monthly Enrollment

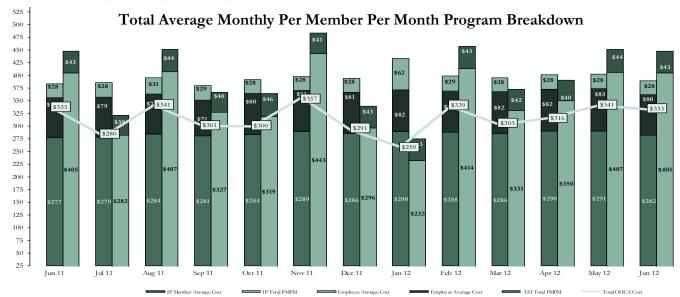


Federal Poverty Level Breakdown of Total Enrollment



Currently Enrolled		Change from Previous Year	
Businesses	4,867	-7%	
ESI Enrollees	16,723	-10%	
IP Enrollees	13,297	-4%	

Latest Monthly Marketing Statistics	
Web Hits on InsureOklahoma.org	42,822
Call Center - Calls Answered	13,696



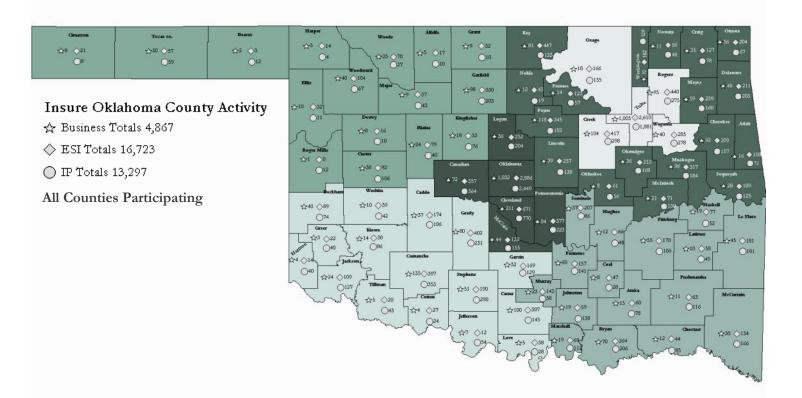
All the state share of the Insure Oklahoma program costs are budgeted from the state's tobacco tax revenues. (All financial information is previous month activity.)

Data is compiled by Reporting and Statistics and valid as of the date of the report; any subsequent figures for this group for this time period may vary. www.insureoklahoma.org

Insure Oklahoma Fast Facts July 2012



November 2005	Oklahoma implemented Insure Oklahoma Employer Sponsored Insuranœ (ESI), the premium assistanœ for health insuranœ coverage targeting some 50,000 low- wage working adults in Oklahoma.
January 2007	Insure Oklahoma implements the Individual Plan (IP) to assist sole proprieetors (self employed), œrtain unemployed individuals, and working individuals who do not have access to small group health coverage.
November 2007	Increased Insure Oklahoma ESI qualifying income guidelines from 185 to 200 percent of the federal poverty level.
	ESI available to businesses with 25 to 50 employees.
March 2009	Expanded IP to offer coverage for full-time Oklahoma college students within qualifying income guidelines age 19 through 22.
	ESI available to businesses with 50 to 99 employees.
August 2010	Expanded ESI to offer coverage for dependent children of Insure Oklahoma members that are between 186 to 200 percent of the federal poverty level.
September 2010	Expanded IP to offer coverage for dependent children of Insure Oklahoma members that are between 186 to 200 percent of the federal poverty level.



Data is compiled by Reporting and Statistics and valid as of the date of the report; any subsequent figures for this group for this time period may vary. www.insureoklahoma.org

This publication is authorized by the Oklahoma Health Care Authority in accordance with state and federal regulations. Cost of the printing was \$1.75 for 5 copies. A copy has been given to the Oklahoma Department of Libraries. OHCA is in compliance with the Title VI and Title VII of the 1964 Civil Rights Act and the Rehabilitation Act of 1973. This document can be viewed on OHCA's website www.okhca.org under Research/Statistics and Data. The Oklahoma Health Care Authority does not discriminate on the basis of race, color, national origin, sex, religion, age or disability in employment or the provision of services.