Employer Sponsored Insurance (ESI)

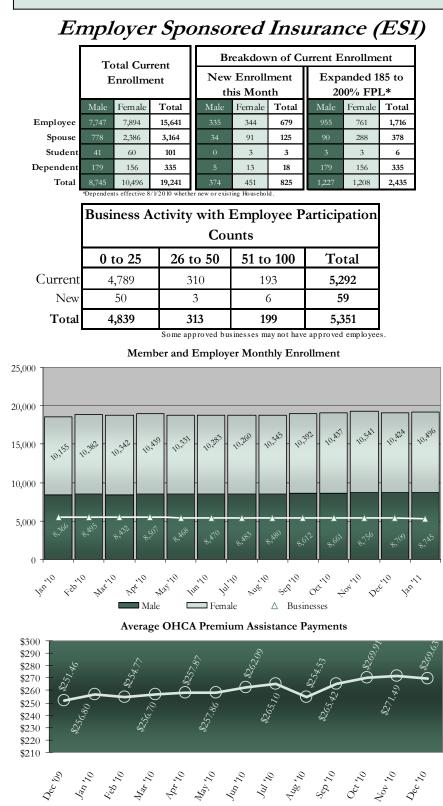
Business, insurance, state government and you Working Together to *Insure Oklahoma!*

Fast Facts



January 2011

The Insure Oklahoma Employer Sponsored Insurance program is designed to assist small business owners, employees and their dependents with health insurance premiums. Find out more information by visiting **www.insureoklahoma.org**.

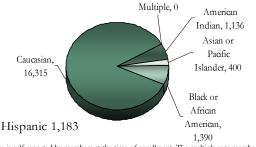


Effective February 2007 OHCA Per Member Per Month reporting will be of the previous month due to semi-monthly payments verses monthly payments.

Data is valid as of the date of the report; any subsequent figures for this group for this time period may vary. www.insurcoklahoma.org

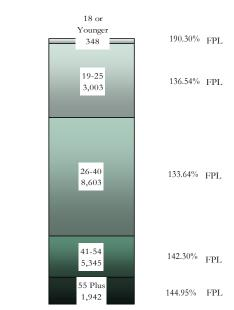
This publication is authorized by the Oklahoma Health Care Authority in accordance with state and federal regulations. Cost of the printing was \$1.75 for 5 copies. A copy has been given to the Oklahoma Department of Libraries. OHCA is in compliance with the Title VI and Title VII of the 1964 Givil Rights Act and the Rehabilitation Act of 1973. This document can be viewed on OHCA's web site www.okhea.org/research/data. The Oklahoma Health Care Authority does not discriminate on the basis of race, color, national origin, sex, religion, age or disability in employment or the provision of services.

Race Breakdown of ESI Members



Race is self-reported by members at the time of enrollment. The multiple race members have selected two or more races. Hispanic is an ethnicity not a race. Hispanics can be of any race and are accounted for in a race category above.

Age Breakdown with Average Federal Poverty Level of ESI Members



Federal Poverty Level is used to determine income qualification.

	Insure Oklahoma/OEPIC ESI by Region					
	Employers	Employee/ Spouse	Participating Counties			
Region 1	604	2,347	16 of 16			
Region 2	356	1,108	16 of 16			
Region 3	1,682	5,461	6 of 6			
Region 4	1,409	4,666	5 of 5			
Region 5	837	3,743	18 of 18			
Region 6	463	1,916	16 of 16			
Total	5,351	19,241	77 of 77			

Regions identified on Insure Oklahoma/OEPIC Region map on next page.

Individual Plan (IP) Fast Facts



Business, insurance, state government and you Working Together to *Insure Oklahoma!*

January 2011

The Insure Oklahoma Individual Plan program is designed to provide Oklahoma individuals with health insurance for themselves and their dependents if eligible. It is available to Oklahomans who are not qualified for an employer-sponsored health plan and work for an Oklahoma small business with 99 or fewer full time employees; temporarily unemployed adults who are eligible to receive unemployment benefits through the Oklahoman Employment Security Commission; or working adults with a disability who work for any size employer and have a "ticket to work". Find out more information by visiting <u>www.insureoklahoma.org</u>.

Individual Plan (IP)

	Total Current Enrollment		Breakdown of Current Enrollment						
			New Enrollment this Month			Expanded 185 to 200% FPL*			
	Male	Female	Total	Male	Female	Total	Male	Female	Total
Employee	4,384	5,103	9,487	143	174	317	306	341	647
Spouse	705	2,259	2,964	19	61	80	70	169	239
Student	129	178	307	6	5	11	7	6	13
Dependent	41	35	76	7	3	10	41	35	76
Total	5,259	7,575	12,834	175	243	418	424	551	975

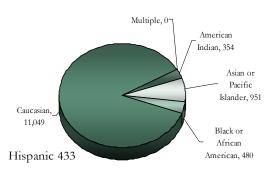
*Dependents effective 9/1/2010 whether new or existing Household.

IP Application Type Breakdown

Self Employed		Employed	College Student
5,834		5,284	307
	Working Disabled	ī	Unemployed
	10		1,399


Unduplicated Counts	
IP Members SFY2011 (July 2010 - Current)	17,328
IP Members Since Program Inception March 2007	24,621
Miscellaneous	
Average IP Member Premium	\$57.46
Average Federal Poverty Level of IP Members	106.09%
Federal Poverty Level is used to determine income qualification.	

Race Breakdown of IP Members



Race is self-reported by members at the time of enrollment. The multiple race members have selected two or more races. Hispanic is an ethnicity not a race. Hispanics can be of any race and are accounted for in a race category above.

IP Age Breakdown with Average Federal Poverty Level for each group.



*Dependents effective 9/1/2010 doesn't show on graph being a small group at this time

Cree

Pittsburg

Coal 🚺

Atok

Latim

Pushmatah

Choctaw

nde

Sem

Pontotoc

Johnste

Gran

Garfield

ingfish

Step

Carte

Alfalfa

Major

Blaine

Caddo

Cotton

Woods

Dewey

Custer

Washita

						P
			Cimarron	Texas co.	Beaver	Harper
Insure Okla	homa/Insure	Oklahoma	IP by R	egion		
РСР	Participating Counties	Members	Partici	pating		Roger Mills
177	16 of 16	1,935	16 o	f 16		Becknam
84	16 of 16	707	16 o	f 16		Greer E
368	6 of 6	3,908	6 0	f 6		
263	5 of 5	2,735	5 o	f 5		
194	17 of 18	1,962	18 o	f 18		
171	16 of 16	1,587	16 o	f 16		
1,257	76 of 77	12,834	77 o	f 77		

Insure Oklahoma/OEPIC Region Map

PCPs maybe counted in multiple regions or out of state and not counted in a region; the unduplicated PCP count is 1270.

Region 1

Region 2

Region 3

Region 4

Region 5

Region 6

Total

Data is valid as of the date of the report; any subsequent figures for this group for this time period may vary. www.insureoklahoma.org

This publication is authorized by the Oklahoma Health Care Authority in accordance with state and federal regulations. Cost of the printing was \$1.75 for 5 copies. A copy has been given to the Oklahoma Department of Libraries. OHCA is in compliance with the Title VI and Title VII of the 1964 Civil Rights Act and the Rehabilitation Act of 1973. This document can be viewed on OHCA's web site www.okhca.org/research/data. The Oklahoma Health Care Authority does not discriminate on the basis of race, color, national origin, sex, religion, age or disability in employment or the provision of services.

Le Flore

McCurtai