Employer Sponsored Insurance (ESI)

Fast Facts

Tune 2009



Business, insurance, state government and you Working Together to Insure Oklahoma!

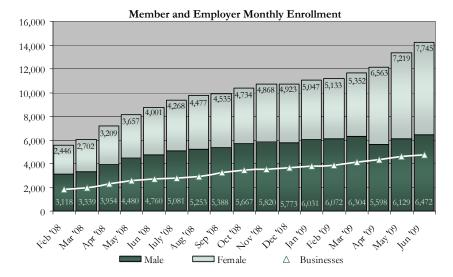
The Insure Oklahoma (Oklahoma Employer/Employee Partnership for Insurance Coverage-OEPIC) Employer Sponsored Insurance program is designed to assist small business owners, employees and their spouses with health insurance premiums. Find out more information by visiting www.insureoklahoma.org.

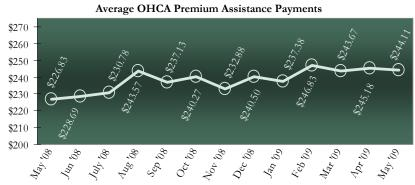
	Total Current Enrollment		Breakdown of Current Enrollment						
			New Enrollment this Month			Expanded 185 to 200% FPL*			
	Male	Female	Total	Male	Female	Total	Male	Female	Total
Employee	5,900	5,982	11,882	535	603	1,138	690	589	1,279
Spouse	567	1,755	2,322	60	161	221	76	201	277
Student	5	8	13	0	2	2	1	1	2
Total	6,472	7,745	14,217	595	766	1,361	767	791	1,558

*Expanded income qualifications from 185 to 200% effective November 2007.

	Business Activity with Employee Participation Counts						
	0 to 25	26 to 50	51 to 100	Total			
Current	3,783	554	171	4,508			
New	161	31	52	244			
Total	3,944	585	223	4,752			

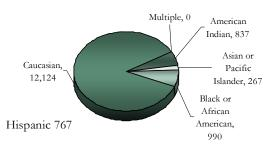
Some approved businesses may not have approved employees





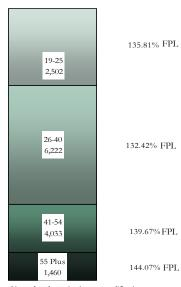
Effective February 2007 OHCA Per Member Per Month reporting will be of the previous month due to semi-monthly payments

Race Breakdown of ESI Members



Race is self-reported by members at the time of enrollment. The multiple race members have selected two or more races. Hispanic is an ethnicity not a race. Hispanics can be of any race and are accounted for in a race category above.

Age Breakdown with Average Federal Poverty Level of ESI Members



Federal Poverty Level is used to determine income qualification

	Insure Oklahoma/OEPIC ESI by Region					
		Employee/		Participating		
	Employers	Spouse	Capacity	Counties		
Region 1	551	1,939	2,240	16 of 16		
Region 2	344	905	1,078	16 of 16		
Region 3	1,514	4,406	5,808	6 of 6		
Region 4	1,204	3,163	4,306	5 of 5		
Region 5	704	2,449	3,230	18 of 18		
Region 6	435	1,355	1,838	16 of 16		
Total	4,752	14,217	18,500	77 of 77		

Regions identified on Insure Oklahoma/OEPIC Region map on next page.

Individual Plan (IP) Fast Facts

Business, insurance, state government and you Working Together to Insure Oklahoma!

June 2009

The Insure Oklahoma (Oklahoma Employer/Employee Partnership for Insurance Coverage-OEPIC) Individual Plan program is designed to provide Oklahoma individuals with health insurance for themselves and their spouse if needed. It is available to Oklahomans who are not qualified for an O-EPIC employer-sponsored health plan and work for an Oklahoma small business with 99 or fewer full time employees; temporarily unemployed adults who are eligible to receive unemployment benefits through the Oklahoman Employment Security Commission; or working adults with a disability who work for any size employer and have a "ticket to work". Find out more information by visiting www.insureoklahoma.org.

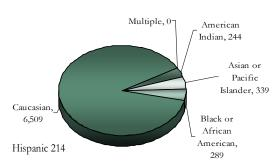
	Total Current Enrollment				
	Male	Female	Total		
Employee	2,603	3,028	5,631		
Spouse	390	1,343	1,733		
Student	5	12	17		
Total	2,998	4,383	7,381		
!					

Breakdown of Current Enrollment						
New Enrollment this Expanded 185 to 200% Month FPL*						
Male	Female	Total		Male	Female	Total
265	308	573		219	202	421
46	92	138		34	124	158
2	5	7		0	0	0
311	400	711		253	326	579

IP Application Type Breakdown



Race Breakdown of IP Members



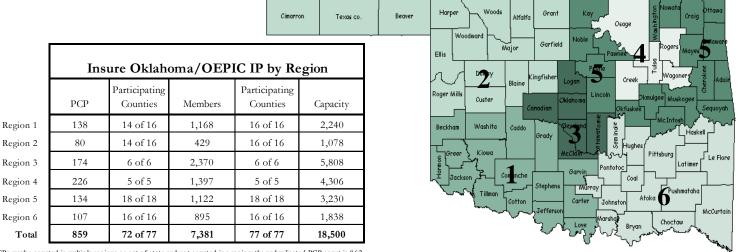
Race is self-reported by members at the time of enrollment. The multiple race members have selected two or more races. Hispanic is an ethnicity not a race. Hispanics can be of any race and are accounted for in a race category above.

Unduplicated Counts	
IP Members SFY2009 (July 2008 - Current)	9,959
IP Members Since Program Inception March 2007	10,641
Miscellaneous	
Average IP Member Premium	\$37.47
Average Federal Poverty Level of IP Members	116.89%
Federal Poverty Level is used to determine income qualification.	

IP Age Breakdown with Average Federal Poverty Level for each group.

19-25	26-40	41-54	55 Plus
657	2,315	2,844	1,565
99.38%	114.38%	117.16%	123.71%
FPL	FPL	FPL	FPL

Insure Oklahoma/OEPIC Region Map



PCPs maybe counted in multiple regions or out of state and not counted in a region; the unduplicated PCP count is 862.

Data is valid as of the date of the report; any subsequent figures for this group for this time period may vary. www.insureoklahoma.org