O-EPIC Premium Assistance

Fast Facts



Working Together to

Business, insurance, state

Insure Oklahoma!

government and you

January 2007

The Oklahoma Employer/Employee Partnership for Insurance Coverage (O-EPIC) is a program to assist small business owners, employees and their spouses with health insurance premiums. Find out more information by visiting www.insureoklahoma.org.

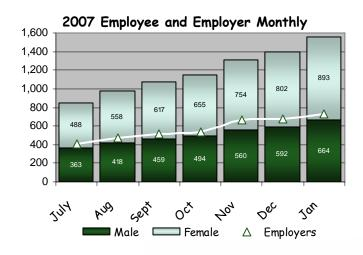
Employer Sponsored Insurance (ESI)

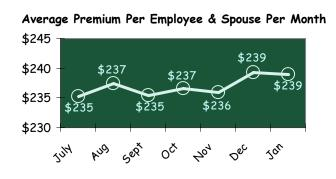
	Total Currently Enrolled		New Enrollment this Month			
	Male	Female	Total	Male	Female	Total
Employee	593	690	1,283	69	95	164
Spouse	71	203	274	13	30	43
Total	664	893	1,557	82	125	207

	Current	New
Business Activity	731	60

^{*}Some approved businesses may not have any approved employees.

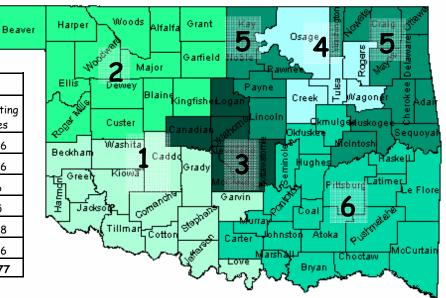
January 2007 Race Breakdown of Employees Native American, 67 American, 73 Hispanic, 50 Caucasian, 1331





	_							
	O-EPIC by Region							
	Employers	Employee/ Spouse	Capacity	Participating Counties				
Region 1	108	283	3,025	15 of 16				
Region 2	43	96	1,458	13 of 16				
Region 3	218	402	7,849	6 of 6				
Region 4	166	316	5,819	5 of 5				
Region 5	119	275	4,365	17 of 18				
Region 6	77	185	2,484	16 of 16				
Total	731	1,557	25,000	72 of 77				

Cimarron



Texas