SoonerCare Fast Facts

May 2024

TOTAL ENROLLMENT – OKLAHOMA SOONERCARE (MEDICAID)

	18,573 48,724	% of Total 1.78% 14.28%
	,	
Aged/Blind/Disabled Adult 1	48,724	14 28%
		11.2070
Children/Parents Child 5	04,750	48.47%
Children/Parents Adult	89,907	8.63%
Expansion Adult 2	41,562	23.20%
Other Child	286	0.03%
Other Adult	27,172	2.61%
Oklahoma Cares (Breast and Cervical Cancer)	84	0.01%
SoonerPlan (Family Planning)	9,323	0.90%
TEFRA	1,056	0.10%

Total Enrollment	1,041,437	Adults	493,253	47%
		Children	548,184	53%

OTHER Group includes—DDSD State-PKU-Q1-Q2-Refugee--SLMB-Soon to be Sooners (STBS) and TB patients. The Total Enrollment figure makes up 592,818 cases. A case is used to group members of the same family living in the same household.

For more information go to www.okhca.org under Individuals then to Programs. Insure Oklahoma members are NOT included in the figures above.

Unless stated otherwise, CHILD is defined as an individual under the age of 21.

Note that all subsequent figures are groups within the above total enrollment numbers (except Insure Oklahoma). SoonerPlan members are not entitled to the full scope of benefits, only family planning services are covered.

The Insure Oklahoma is a program to assist qualifying small business owners, employees & their spouses (Employer-Sponsored Insurance-ESI) with health insurance premiums and some individual Oklahomans (Individual Plan-IP) with limited health coverage.

www.insureoklahoma.org

New Er	rollees
Oklahoma Soone that have not been past 6 r	_
Adult	12,969
Child	8,700
Total	21,669

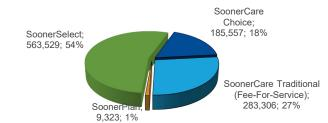
CHIP Breakdown of Total Enrollment

Members qualifying for SoonerCare (Medicaid) eligibility under the CHIP program are under age 19 and have income between the maximum for standard eligibility and the expanded Federal Poverty Level (FPL) income guidelines.

Age Breakdown	% of FPL	CHIP Enrollees
INSURE OK DEPENDENTS (ESI)		184
PRENATAL		2,831
INFANT	170% to 210%	1,107
1 to 5	152% to 210%	7,858
6 to 13	116% to 210%	27,806
14-18	66% to 210%	30,145
Total		69,931



Delivery System Breakdown of Total Enrollment



Other Enrollment Facts
Total Monthly Enrollment (Including Insure Oklahoma) - 1,046,955
Unduplicated Enrollment SFY (July through report month including Insure Oklahoma) - 1,510,171

Oklahoma) - 1,510,171 Other Breakdowns of Total Enrollment Oklahoma SoonerCare (Medicaid) members residing in a long-term care facility - 14,246 Oklahoma persons enrolled in both Medicare and Medicaid (Dual Enrollees) - 122,713 SoonerCare (Medicaid) members enrolled in Home & Community-Based Services (HCBS) Waivers - 28,833 SoonerCare (Medicaid) members enrolled in Program of All-Inclusive Care for the Elderly (PACE) - 788

Small Businesses	Employees w/	Individual Plan
Enrolled in ESI	ESI	(IP) Members
2,575	5,518	0

Race Breakdown of Total Enrollment				
	Children	Adults	Percent	Pregnant Women
American Indian	60,337	46,452	10%	4,165
Asian or Pacific Islander	14,390	12,794	3%	1,003
Black or African American	59,583	58,462	11%	3,407
Caucasian	308,318	317,642	60%	21,606
Two or More Races	73,415	29,885	10%	2,944
Declined To Answer	32,141	28,018	6%	2,540
Hispanic or Latino	133,246	50,155	18%	8,491

Race is self-reported by members at the time of enrollment. The two or more race members have selected two or more races. Hispanic or Latino is an ethnicity, not a race. Hispanics or Latinos can be any race and are accounted for in the race category above. Pregnant women includes CHIP Prenatal.

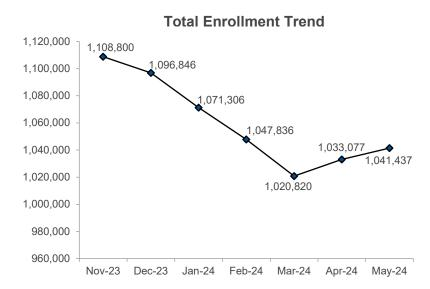
Age Breakdown of Total Enrollment

18 and	19 to 64,	65 and
Under, 50%	43%	Older, 7%
517,470	448,344	75,623

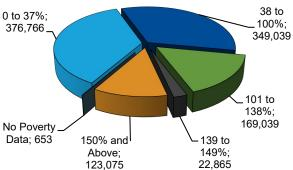
Data was compiled by the Office of Data Governance and Analytics as of the report date and is subject to change. Numbers frequently change due to certifications occurring after the data is extracted and other factors. This report is based on data within the system prior to the report date. A majority of the data is a "point in time" representation of the specific report month and is not cumulative. Unless stated otherwise, CHILD is defined as an individual under the age of 21.

SoonerCare Fast Facts





Percent of Federal Poverty Levels Totals



The "No Poverty Data" group consists of members with no poverty data and members enrolled with an aid category of U- DDSD State, R2 - OJA not Incarcerated, or R4 - OJA Incarcerated. These aid categories do not require poverty data or do not use the poverty data

\$252.4 Million in First Directed Payment Made Since SoonerSelect Transition

Oklahoma City, OK – The Oklahoma Health Care Authority has distributed the first enhanced directed payment to Oklahoma hospitals in the amount of \$252.4 million. This enhanced funding was made possible by the agency's successful transition to SoonerSelect and the allocation of a 2023 state appropriation.

"The creation and distribution of the enhanced hospital directed payment through SoonerSelect allows the agency to accelerate vital financial support to Oklahoma hospitals, ensuring Oklahomans have access to critical health care providers in their communities," said Ellen Buettner, Chief Executive Officer of OHCA. "This proactive approach supports providers in continuing to deliver quality care, while increasing their investment in improving health outcomes, prevention efforts, and health care workforce development."

Articles continues here: \$252.4 Million in First Directed Payment Made Since SoonerSelect Transition

Data was compiled by the Office of Data Governance and Analytics as of the report date and is subject to change. Numbers frequently change due to certifications occurring after the data is extracted and other factors. This report is based on data within the system prior to the report date. A majority of the data is a "point in time" representation of the specific report month and is not cumulative. Unless stated otherwise, CHILD is defined as an individual under the age of 21.