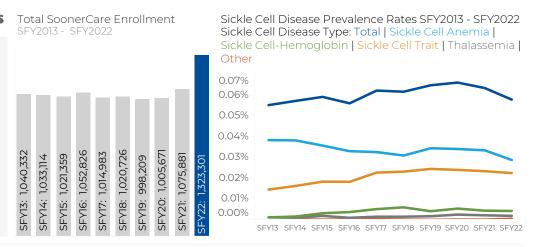
Sickle Cell Disease in Oklahoma's SoonerCare Program



SoonerCare Members

In SFY2022 there were 740 SoonerCare members diagnosed with sickle cell disease (SCD), up from 681 in SFY2021. The prevalence rate of SCD continues to remain below 0.1% of SoonerCare members.

The most common type of SCD was sickle cell anemia. This condition shows no special predominance by age.

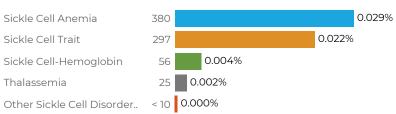


In SFY2022 there were

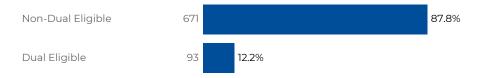
764

members with sickle cell disease, or 0.06% of all members

Total Prevalence Rate of Sickle Cell Disease Type in SoonerCare Enrollment SFY2022



Members with Sickle Cell Disease by Eligibility Type SFY2022



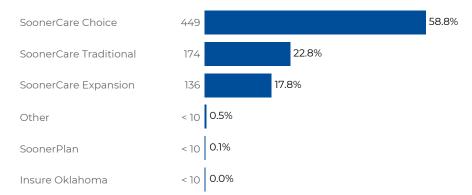
87.8%

were Non-Dual Eligible

671 members

*Dual Eligible: members enrolled in both Medicaid and Medicare

Members with Sickle Cell Disease by Delivery System SFY2022



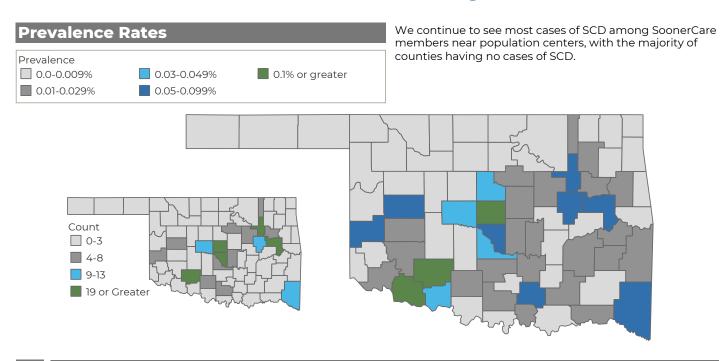
58.8%

were enrolled in SoonerCare Choice

449 members

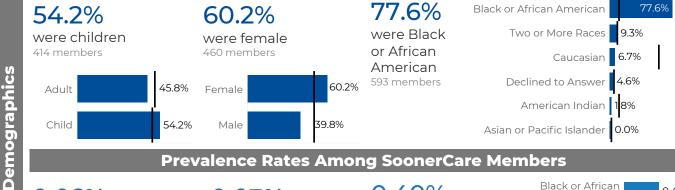
Sickle Cell Disease in Oklahoma's SoonerCare Program

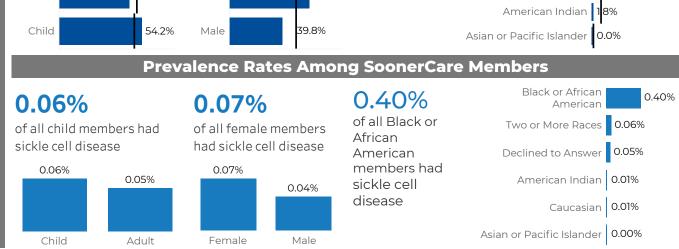




SoonerCare Members with Sickle Cell Disease

In SFY2022, sickle cell disease was more prevalent among females and Black or African Americans than would be expected based on the demographic composition of all SoonerCare members. See details below. The black line represents the percent of total SoonerCare members.





Sickle Cell Disease in Oklahoma's SoonerCare Program



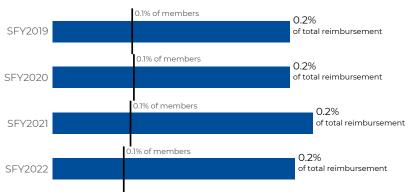
Reimbursement Cost

The total reimbursement for services rendered for members with SCD increased from \$12,640,525 in SFY2021 to \$15,352,862 in SFY2022, continuing a recent upward trend. Despite only 0.1% of SoonerCare members having been diagnosed with SCD, in SFY2022 the total reimbursement for members with SCD made up 0.2% of all reimbursements paid that year.

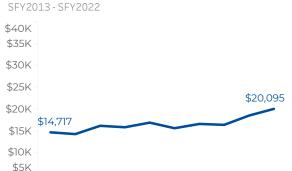
Annual Reimbursement for Members with Sickle Cell Disease SFY2013 - SFY2022



SoonerCare Members with Sickle Cell Disease: Percent of Total Reimbursement Compared to Percent of Total SoonerCare Enrollment



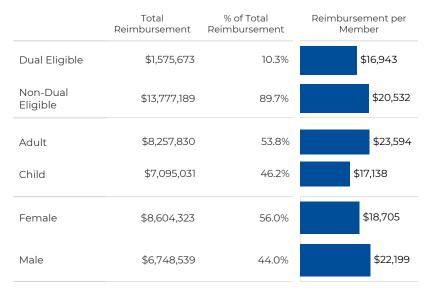
Average Reimbursement per Member with Sickle Cell Disease



SFY13 SFY14 SFY15 SFY16 SFY17 SFY18 SFY19 SFY20 SFY21 SFY22

\$15,352,862

Total reimbursement for members with sickle cell disease



\$20,095

Average reimbursement for members with sickle cell disease