Diabetes in Oklahoma's SoonerCare Program



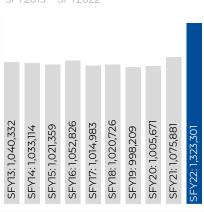
SoonerCare Members Total SoonerCare Enrollment

ANALYSIS OF

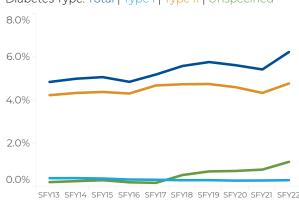
In SFY2022, there was a relatively large increase in diabetes in the SoonerCare population, primarily in Type II among adults. While the SoonerCare population increased, the incidence of diabetes also increased.

Unspecified diabetes often means a self-reported history of diabetes and is not assigned a type here, but typically seems to mean Type II.







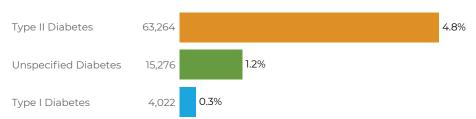


In SFY2022 there were

82,562

members with diabetes. or 6.2% of all members

Total Prevalence Rate of Diabetes Type Among SoonerCare Members SFY2022



Members with Diabetes by Eligibility Type SFY2022



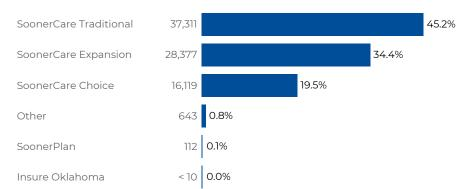
61.1%

were Non-Dual Eligible*

50,440 members

*Dual Eligible: members enrolled in both Medicaid and Medicare

Members with Diabetes by Delivery System SFY2022



45.2%

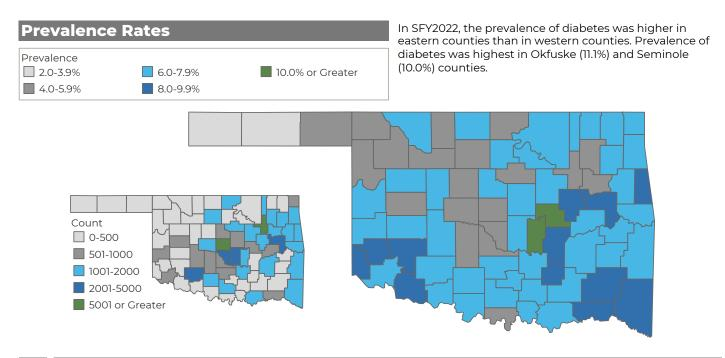
were enrolled in SoonerCare Traditional

37,311 members

ANALYSIS OF Diabetes

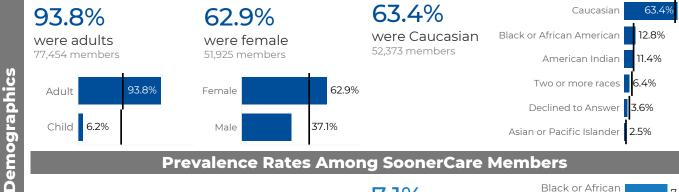




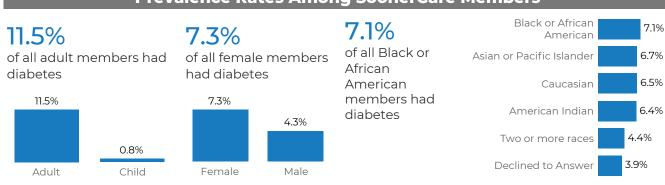


SoonerCare Members with Diabetes

In SFY2022, diabetes was more prevalent among adults, females, Black/African Americans, and Caucasians than would be expected based on the demographic composition of all SoonerCare members. See details below. The black line represents the percent of total SoonerCare members.



Prevalence Rates Among SoonerCare Members



ANALYSIS OF Diabetes in Oklahoma's SoonerCare Program

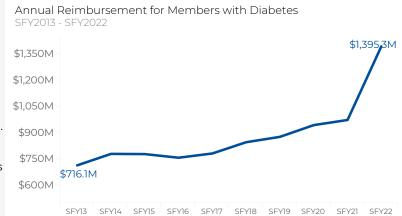


Reimbursement Cost

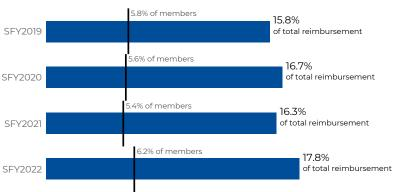
While only 6.2% of SoonerCare members had diabetes in SFY2022, the total reimbursement associated with their services made up 17.8% of all SoonerCare reimbursements paid in SFY2022.

There was a large increase in total reimbursement for members with diabetes, but the per-member reimbursements stayed roughly the same. This is due not only to the increase in the SoonerCare population, but also to the increase in prevalence in the population.

Members with Type I Diabetes had significantly higher reimbursement costs, on average, than other members with diabetes.



SoonerCare Members with Diabetes: Percent of Total Reimbursement Compared to Percent of Total SoonerCare Enrollment

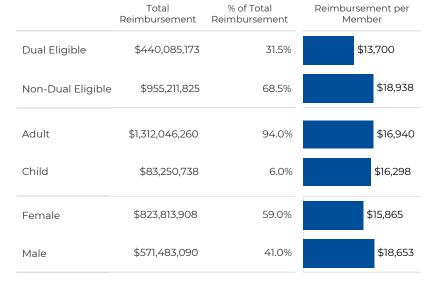


Average Reimbursement per Member with Diabetes Diabetes Type: Total | Type | | Type || Unspecified



\$1,395,296,998

Total reimbursement for members with diabetes



\$16,900

Average reimbursement for members with diabetes