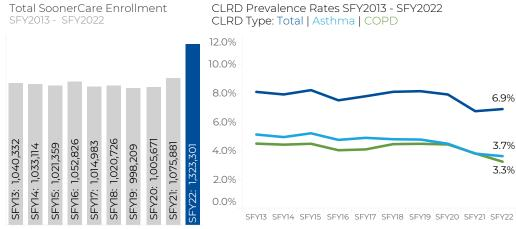
ANALYSIS OF CLRD in Oklahoma's SoonerCare Program

SoonerCare Members Total SoonerCare Enrollment

In SFY2022 there were 91,609 SoonerCare members diagnosed with chronic lower respiratory disease (CLRD), most (66%) adults. The prevalence of CLRD in the SoonerCare population remained stable since last year.

In SFY2022 there were



Total Prevalence Rate of CLRD Type in SoonerCare Enrollment SFY2022

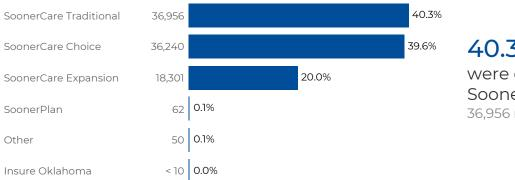
91,609 members with CLRD, or 6.92% of all members



Members with CLRD by Eligibility Type SFY2022



Members with CLRD by Delivery System SFY2022



 91,609
 6.9%

 48,335
 3.7%

 43,274
 3.3%

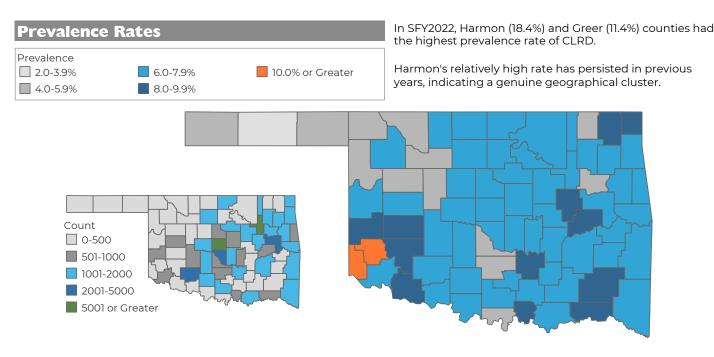
68.2% were Non-Dual Eligible* 62,468 members

*Dual Eligible: members enrolled in both Medicaid and Medicare

40.3% were enrolled in SoonerCare Traditional 36,956 members

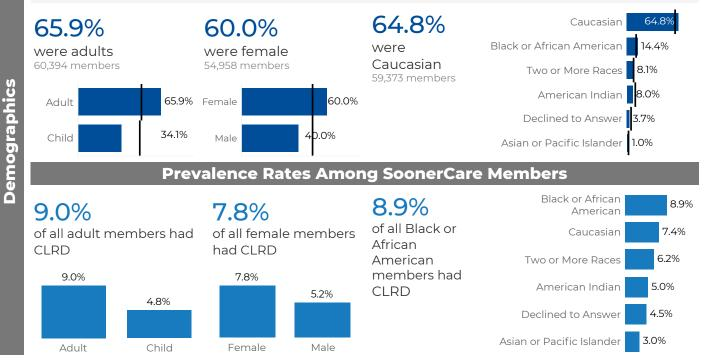
Data was compiled by the Office of Data Governance and Analytics. | Data is current as of October 2023 and is subject to change. Page 1 of 3

ANALYSIS OF CLRD in Oklahoma's SoonerCare Program



SoonerCare Members with CLRD

In SFY2022, CLRD was more prevalent among adults, females, Black or African Americans and Caucasians than would be expected based on the demographic composition of all SoonerCare members. See details below. The black line represents the percent of total SoonerCare members.



Data was compiled by the Office of Data Governance and Analytics. | Data is current as of October 2023 and is subject to change. Page 2 of 3

ANALYSIS OF CLRD in Oklahoma's SoonerCare Program

SEV2013 - SEV2022

Reimbursement Cost

The total reimbursement for services rendered for members with CLRD was \$1,286,532,967 in SFY2022. Despite only 6.9% of SoonerCare members having been diagnosed with CLRD in SFY2022, the total reimbursement for members with CLRD made up 16.5% of all reimbursements paid. The percent of total reimbursements for members with CLRD remains disproportionate to its prevalence in the total SoonerCare population, this is further illustrated in the graph below.

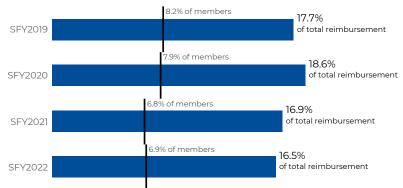
It should be noted that despite the large increase in member *numbers* diagnosed with CLRD, the average spending per member with CLRD remained mostly stable.

\$1,300M \$1,200M

Annual Reimbursement for Members with CLRD




SoonerCare Members with CLRD: Percent of Total Reimbursement Compared to Percent of Total SoonerCare Enrollment



Average Reimbursement per Member with CLRD CLRD Type: Total | Asthma | COPD

\$1,286,5M



SFY13 SFY14 SFY15 SFY16 SFY17 SFY18 SFY19 SFY20 SFY21 SFY22

Total % of Total Reimbursement per Reimbursement Reimbursement Member \$1,286,532,967 Dual Eligible \$368,558,797 28.6% \$12,647 Total reimbursement for members with CLRD \$14,695 Non-Dual Eligible \$917,974,170 71.4% Adult \$1,012,107,280 78.7% \$16,758 Child \$274,425,687 21.3% \$8,791 \$14.044 Average reimbursement for members 60.2% \$14,081 Female \$773,879,334 with CLRD Male \$512,653,633 39.8% \$13,987

Data was compiled by the Office of Data Governance and Analytics. | Data is current as of October 2023 and is subject to change. Page 3 of 3

CLRD

INSTRUCTIONS

This dashboard is a template for creating the series of annual chronic condition reports.

Begin by selecting a condition and year from the filters on the right. These will automatically update all of the charts on the following dashboards.

These dashboards are currently formatted to be printed as a single page PDF. Due to the different content in each of the chronic conditions, some formatting and layout may need to be modified to ensure everything fits on the page.

Delete this page prior to finalizing the report and printing.

For any questions, contact Office of Data Governance and Analytics.

Chronic Condition
Autism Spectrum Diso
Cancer
Chronic Kidney Disease
CLRD
Depression
Diabetes
Heart Disease
Hemophilia
Hepatitis
High Cholesterol
Hypertension
Obesity
Overall
Sickle Cell Disease
Stroke

Year SFY2013 SFY2014 SFY2015 SFY2015 SFY2017 SFY2017 SFY2017 SFY2019 SFY2020 SFY2020 SFY2021 SFY2022