2022 PATIENT-CENTERED MEDICAL HOME (PCMH) REDESIGN

January 2022



2022 SOONERCARE CHOICE PCMH REDESIGN INTRODUCTION

AGENDA

- SoonerCare Choice Overview and Redesign Goals
- What's Changing
 - -2022 SoonerExcel Pay-for-Performance Incentive Measures & Reimbursement Structure
- Provider Resources
 - -CMS Resources
 - -Best Practices
 - -Provider Scorecards
 - -SoonerExcel Performance Measure and Criteria Manual

SOONERCARE CHOICE

- SoonerCare Choice is Oklahoma's statewide managed care model in which each member is linked to a primary care provider who serves as their medical home.
- **Patient-Centered Medical Home** (PCMH) providers are at the heart of the SoonerCare delivery system.
- PCMH providers manage the basic health care needs, including after hours care and specialty referral of the members on their panel.
- PCMH providers are eligible to receive a monthly fixed care coordination payment for members assigned to their panel, visit-based fee-for-service payments, and quarterly SoonerExcel payfor-performance incentive payments.

SOONERCARE CHOICE REDESIGN GOALS

- OHCA's goal is to redesign and introduce an enhanced PCMH program in partnership with providers, beginning in January 2022, with a redesign of the SoonerExcel pay-for-performance incentive program.
- Guarantee the availability of a medical home with a primary care provider for all SoonerCare Choice members.
- Take a significant step toward meaningful, outcome-linked, standardized measures while adjusting the incentive payment to reward significant improvement and high achievement relative to all PCMH providers.

WHAT'S CHANGING?

SoonerExcel Pay-for-Performance Incentives

- The redesign will target measures that will ensure healthier outcomes for SoonerCare members.
- 2022 year of learning
- Reimbursement Structure
- Introduction of Provider Scorecards

2022 SOONEREXCEL INCENTIVES

SOONEREXCEL INCENTIVES

- SoonerExcel is the performance-based reimbursement component of the SoonerCare Choice program that recognizes achievement of excellence in improving quality of care and providing effective care.
- SoonerExcel payments are made to qualifying PCMH providers who meet or exceed various quality of care targets within an area of clinical focus selected by OHCA.

FQHCs, RHCs & ITUs are not eligible to receive SoonerExcel payments.

2022 SOONEREXCEL INCENTIVES

- Emergency Department Utilization
- Diabetic Control
- Behavioral Health Screening
- Obesity

2022 SOONEREXCEL INCENTIVES

- Reimburse up front at \$0 on claims.
- Reimburse a quarter and a month behind to allow providers time to submit claims. Payments show up as system payouts (non-claim specific) on the RA.
- The first 2022 incentive payment will be made in July.

EMERGENCY DEPARTMENT (ED) UTILIZATION

- This incentive supports OHCA's efforts to ensure members receive the right care at the right time in the right place.
- The incentive encourages PCMHs to make changes in care processes that result in more appropriate ED utilization by SoonerCare members, including education of members about proper ED usage and improving coordination of care.
- This measure is largely based upon the <u>CMS Core Set measure</u> <u>AMB-CH</u> with modification to include all ages and risk adjustment to take into account the underlying complexity of each provider's panel.

ED UTILIZATION: CMS RESOURCES CONTINUED

Home > Medicaid > Quality of Care > Performance Measurement > Adult and Child Health Care Quality Measures > Child Core Set Reporting Resources



Performance Measurement

Adult and Child Health Care Quality Measures

Child Core Set

Child Core Set Reporting Resources

Adult Core Set

Adult Core Set Reporting Resources

Adult Quality Grants

Nationwide Adult CAHPS

Child Core Set Reporting Resources

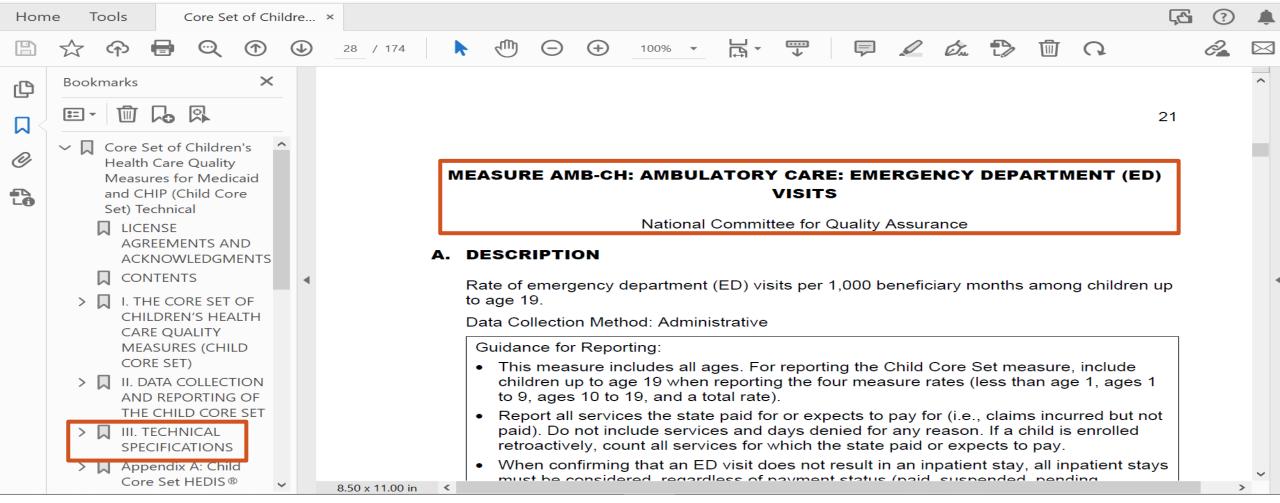
How States Voluntarily Report Child Core Set Measures

States can voluntarily report the <u>2021 Child Core Set measures</u> (PDF, 213.52 KB) by using the <u>2021 Technical Specifications and</u> <u>Resource Manual</u> (PDF, 1.43 MB). A <u>summary of updates</u> (PDF, 48.38 KB) to the child core set technical specifications and resource manual for federal fiscal year (FFY) 2021 is also available.

Additional Reporting Resources

- 2021 Child Core Set HEDIS Value Set Directory (ZIP, 1.03 MB)
- 2021 Child Core Set Non-HEDIS Value Set Directory (ZIP, 210.13 KB)
- 2021 Child Core Set Measurement Periods (PDF, 171.77 KB)
- 2021 Core Set Data Quality Checklist (PDF, 793.61 KB)
- Technical Assistance Resource: Calculating State-Level Rates Using Data from Multiple Reporting Units (PDF, 426.28

ED UTILIZATION: CMS RESOURCES CONTINUED



ED UTILIZATION: BEST PRACTICES

- There is nothing the PCMH provider needs to code on claims for ED measure.
- Look at ED claims with procedure codes between 99281 and 99285 as well as the observed to expected ratio.
- ED visits resulting in an inpatient admission are excluded from the measure calculation.

ED UTILIZATION: BEST PRACTICES

The PCMH provider is expected to:

- Do their part to engage all members assigned to their panel
- Educate members on proper ED utilization and alternative resources, such as after hours clinics, urgent care centers etc.
- Do their part to ensure any ED utilization is clinically appropriate.

BEHAVIORAL HEALTH (BH) SCREENING

- The BH screening incentive promotes the integration of BH within the physical health delivery system and allows for early identification and intervention.
- PCMH providers utilize the OHCA <u>Pediatric</u>/<u>Adult</u> BH screening tool(s), or an age and developmentally appropriate tool from the <u>list of available/approved tools</u>.
- PCMH providers bill **CPT 96160** for the annual BH screening for all members assigned to their panel ages 5 and above.

BH SCREENING: BEST PRACTICES

For members that screen positive, the PCMH is expected to:

- Provide an appropriate intervention.
- Ensure the member has contact information for contracted BH providers in their area.

SoonerCare:

Behavioral Health Helpline 800-652-2010

Oklahoma Department of Mental Health and Substance Abuse Services:

Oklahoma Network of Care https://oklahoma.networkofcare.org/mh/index.aspx

BH SCREENING: BEST PRACTICES

Psychiatric Consultation Program

- PCPs have access to free, informal telephonic consultation with board-certified psychiatrists.
- These physicians offer advise on psychotropic medication management issues for children, adolescents and adults.

How it works

- The SoonerCare contracted PCP contacts the OHCA BH unit at 405-522-7597 to schedule a time to review the case.
- An appointment will be scheduled with an OHCA psychiatrist during business hours.

DIABETIC CONTROL

- Diabetes is a major health concern due to negative health outcomes when poorly controlled, and the large number of intersecting comorbidities.
- Diabetes can be appropriately monitored and managed, reducing short term complications that may need to be addressed in an inpatient setting.
- This measure will assess monitoring and control of diabetes. In year one, this measure is largely based upon <u>CMS</u> <u>Core Set measure PQI01-AD (NFQ #</u> <u>0272)</u> adjusted for age range, 10-64 years of age.



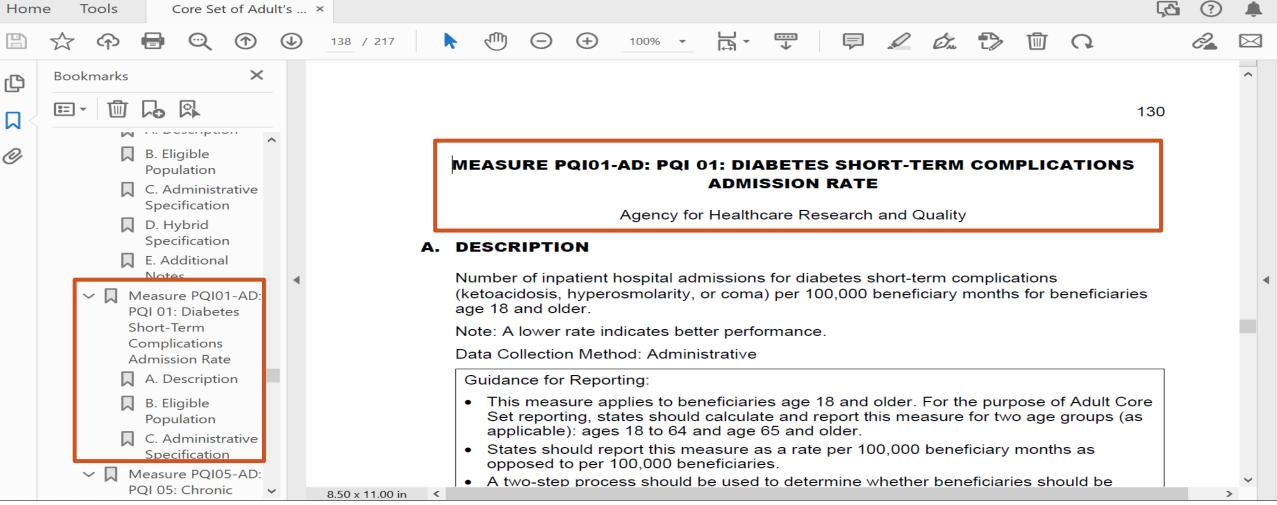
DIABETIC CONTROL: CMS RESOURCES CONTINUED



Q Search Archive Site Map FAQs

| Federal Policy Guidance | Resources for States \checkmark Medicaid \checkmark CHIP \checkmark Basic Health Program State Overviews \checkmark About Us \checkmark |
|---|---|
| Home › Medicaid › Quality of Care › Pe | rformance Measurement - Adult and Child Health Care Quality Measures - Adult Core Set Reporting Resources 🛱 🗞 🗟 🚽 f 🕂 |
| Performance Measurement | Adult Core Set Reporting Resources |
| Adult and Child Health Ca Quality Measures Child Core Set | |
| Child Core Set Reporting Resources | |
| Adult Core Set | resource manual for federal fiscal year (FFY) 2021 is also available. |
| Adult Core Set Reportin Resources | Additional Reporting Resources |

DIABETIC CONTROL: CMS RESOURCES CONTINUED



DIABETIC CONTROL: CMS RESOURCES CONTINUED

| AutoSave 💽 off) 🖫 🍤 🗸 🤝 🗢 2021-Adult-HEDIS-Codes - Read-Only - Excel 📃 🔎 Searce Find and Replace | ? × 🖬 – O × |
|---|---|
| File Home Insert Page Layout Formulas Data Review View Help A Find Rep | ace Share 🖓 Comments |
| $\begin{array}{c c c c c c c c c c c c c c c c c c c $ | O46F Options >> Options >> Options >> |
| Clipboard 🖾 Font 🖾 Alignment 🖾 | Sensitivity |
| E46907 \cdot : \times \checkmark f_x Hemoglobin A1c greater than 9% indicating poor diabetic c | Find All Eind Next Close |
| Value Set Name 🗘 Value Set OID 🔽 Value Set Vers 🔽 Code 🗐 Definition | ▼ Code System ↓↑ Code System OID ▼ Code System Version ▼ . |
| HbA1c Level Greater Than 2.16.840.1.113883.3.464.1004.1977 10/26/2020 3052F Most recent hemoglobin greater than or equal to 8.0 and Less 46898 Than or Equal To 9.0 equal to 9.0% (DM) | |
| HbA1c Level Less Than 7.0 2.16.840.1.113883.3.464.1004.1115 10/26/2020 3044F Most recent hemoglobin less than 7.0% (DM) | A1c (HbA1c) level CPT-CAT-II 2.16.840.1.113883.6.12 2020.4.20AA |
| HbA1c Level Less Than 7.0 2.16.840.1.113883.3.464.1004.1115 10/26/2020 165679005 Hemoglobin A1c less that diabetic control (finding) 46900 <t< td=""><td>n 7% indicating good SNOMED CT US Edition 2.16.840.1.113883.6.96 2020.03.19AB</td></t<> | n 7% indicating good SNOMED CT US Edition 2.16.840.1.113883.6.96 2020.03.19AB |
| HbA1c Test Result or 2.16.840.1.113883.3.464.1004.1756 10/26/2020 3044F Most recent hemoglobin 46901 Finding Image: Comparison of the second s | A1c (HbA1c) level CPT-CAT-II 2.16.840.1.113883.6.12 2020.4.20AA |
| 46902 Finding 9.0% (DM) | A1c level greater than CPT-CAT-II 2.16.840.1.113883.6.12 2020.4.20AA |
| HbA1c Test Result or 2.16.840.1.113883.3.464.1004.1756 10/26/2020 3051F Most recent hemoglobin Finding greater than or equal to 7 8.0% (DM) 8.0% (DM) | |
| HbA1c Test Result or 2.16.840.1.113883.3.464.1004.1756 10/26/2020 3052F Most recent hemoglobin Finding greater than or equal to 8 greater than or equal to 8 greater than or equal to 8 46904 9.0% (DM) 9.0% (DM) 9.0% (DM) | |
| HbA1c Test Result or 2.16.840.1.113883.3.464.1004.1756 10/26/2020 165679005 Hemoglobin A1c less that diabetic control (finding) 46905 Finding < | n 7% indicating good SNOMED CT US Edition 2.16.840.1.113883.6.96 2020.03.19AB |
| HbA1c Test Result or 2.16.840.1.113883.3.464.1004.1756 10/26/2020 451051000124101 Hemoglobin A1c between borderline diabetic contr 46906 Finding | - |
| HbA1c Test Result or2.16.840.1.113883.3.464.1004.175610/26/2020451061000124104Hemoglobin A1c greater poor diabetic control (fin46907Findingpoor diabetic control (fin | |
| 46908 High Risk HPV Lab Test 2.16.840.1.113883.3.464.1004.1527 10/26/2020 87620 | CPT 2.16.840.1.113883.6.12 2020.4.20AA |
| 46909 High Risk HPV Lab Test 2.16.840.1.113883.3.464.1004.1527 10/26/2020 87621 | CPT 2.16.840.1.113883.6.12 2020.4.20AA . |
| Copyright & Licensing Adult Measures to Value Sets Adult Value Sets to Codes Summary of C | hanges - Codes Summary of Changes - Value Set (+) : |

DIABETIC CONTROL: BEST PRACTICES

This measure will in part review **lab claims**, specifically **lab** codes

- 83036 Glycosylated Hemoglobin Test Alc &
- 83037 Glycosylated HB Home device Hemoglobin Alc level, by device for home use.
- This measure will in part review **inpatient claims** with primary diagnoses related to short term diabetic complications.

DIABETIC CONTROL: BEST PRACTICES CONTINUED

- CPT II codes are submitted on claims to reflect lab values for the last AIc test.
- Adult HEDIS codes- Alc Control

| CPT II | Description |
|--------|---|
| 3044F | Most recent HbA1c level less than 7.0% |
| 3046F | Most recent HbA1c level greater than 9.0% |
| 3051F | Most recent HbA1c level >= 7.0% and < 8.0% |
| 3052F | Most recent HbA1c level >= 8.0% and <= 9.0% |

- Obesity is a chronic disease with complex causes and detrimental consequences. It is one area the state has chosen to focus on to work toward a healthier Oklahoma.
- The measure is largely based upon the <u>CMS Core Set measure</u> <u>WCC-CH (NQF #0024)</u> adjusted for age range 3-64 years.
- Providers' score on this measure will be based on three components submitted on claims:
 - BMI
 - Counseling for Nutrition
 - Counseling for Physical Activity

BMI

- Providers will submit ICD 10 diagnostic codes applying to BMI on the claim <u>Z68-</u> <u>Z68.54</u>.
 - Please be aware most BMI diagnoses are not acceptable as a primary diagnosis.



Counseling For Nutrition

G0447 Behavioral Counseling for Obesity

• 15 minutes on the claim along with any other services rendered that day.

• Z71.3 Dietary Counseling and Surveillance

- Must be coded with BMI.
- Acceptable as a primary diagnosis.

Counseling for Physical Activity

G0447 Behavioral Counseling for Obesity

 15 minutes on the claim along with any other services rendered that day

• Z71.82 Exercise Counseling

- Must be coded with BMI
- Acceptable as primary diagnosis



OBESITY BEST PRACTICES

- **Primary Care Practitioners** within the PCMH bill for obesity counseling (G0447).
- G0447 reimburses up front at \$0 and must be coded with BMI for the PCMH provider to be eligible for the SoonerExcel incentive.

| Procedure Code | | | | | |
|---|-------------------------------------|--|--|--|--|
| G0447 AND Behavioral Counseling Obesity | | | | | |
| Diagnostic Codes | Diagnostic Codes | | | | |
| Z68-Z68.54 AND | BMI | | | | |
| Z71.3 AND/OR | Dietary Counseling and Surveillance | | | | |
| Z71.82 | Exercise Counseling | | | | |

PCMH PROVIDER RESOURCES

PROVIDER SCORECARDS



PCMH providers began receiving new provider scorecards in November 2021 and will continue receiving them quarterly throughout 2022.



November scorecards highlight baseline data for Emergency Department Utilization and Behavioral Health Screening.



The first 2022 scorecard will be available in July and will highlight all four clinical measures.

PROVIDER SCORECARDS

| My Home | Eligibility | Claims | Prior Authorizations | Referrals | Files Exchange | Financial | Letters | Reports | Resources | |
|--------------|----------------|--------|-----------------------------|-----------|----------------|-----------|---------|---------|-------------------------|--------|
| Provider Let | ters | | | | | | | | | |
| | | | | | | | | | Contact Us | Logout |
| Letters > P | rovider Letter | 5 | | | | | | | Friday 11/12/2021 09:33 | AM CST |
| | | | | | | | | | | |
| | | | | | | | | | | |

| der Letters | | |
|--|---|---------|
| Indicates a required field. er your search criteria and click th *Letter Type *Available From Date () Search Reset | Change in Provider Information C-section Annual Rate Letter-Hospital C-section Annual Rate Letter-ProviderV1 C-section Annual Rate Letter-ProviderV2 C-section Quarter Rate Letter-Hospital C-section Quarter Rate Letter-Provider C-section Semi-annual Rate Hospital C-section Semi-annual Rate Provider | .2/2021 |

How to find the new SoonerExcel Scorecards:

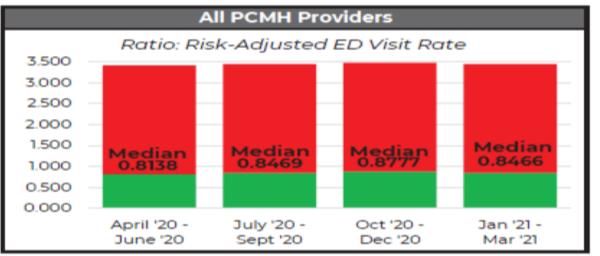
- 1. Log into the SoonerCare provider portal for the PCMH clinic/provider.
- 2. Select the Letters tab.
- 3. Use the dropdown box to find SoonerExcel Scorecard.

Patient-Centered Medical Home (PCMH) Performance Summary

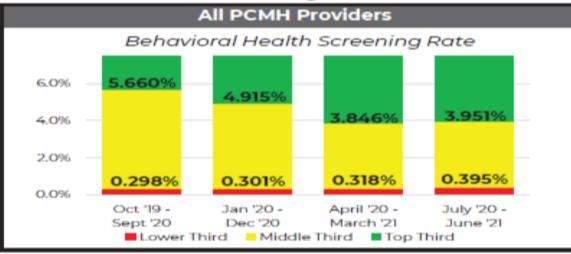
Provider Name Example Medical Clinic

100123456 A

Emergency Department (ED) Utilization (Lower Score is Better)



Behavioral Health Screening



| Your Practice | | | | | | |
|---------------------------------|-------------------------|------------------------|----------------------|----------------------|--|--|
| Reporting Period (Quarterly) | April '20 - June '20 | July '20 - Sept '20 | Oct '20 - Dec '20 | Jan '21 - Mar '21 | | |
| Results | 0.7304 | 0.6231 | 0.5432 | 0.6743 | | |
| Performance | Meets | Meets | Meets | Meets | | |
| Improvement to Next Cohort? | No | No | No | No | | |

| Your Practice | | | | | | | |
|---------------------------------------|-----------------------|----------------------|--------------------------|------------------------|--|--|--|
| Reporting Period (Rolling Average) | Oct '19 - Sept '20 | Jan '20 - Dec '20 | April '20 - March '21 | July '20 - June '21 | | | |
| Results | 0.113% | 0.193% | 1.678 % | 2.625 % | | | |
| Performance | Low Performer | Low Performer | Middle Performer | Middle Performer | | | |
| Improvement to Next Cohort? | No Data Available | No | Yes | No | | | |

Patient-Centered Medical Home (PCMH) Performance Summary

Example Medical Clinic

Diabetic Control

Provider Name

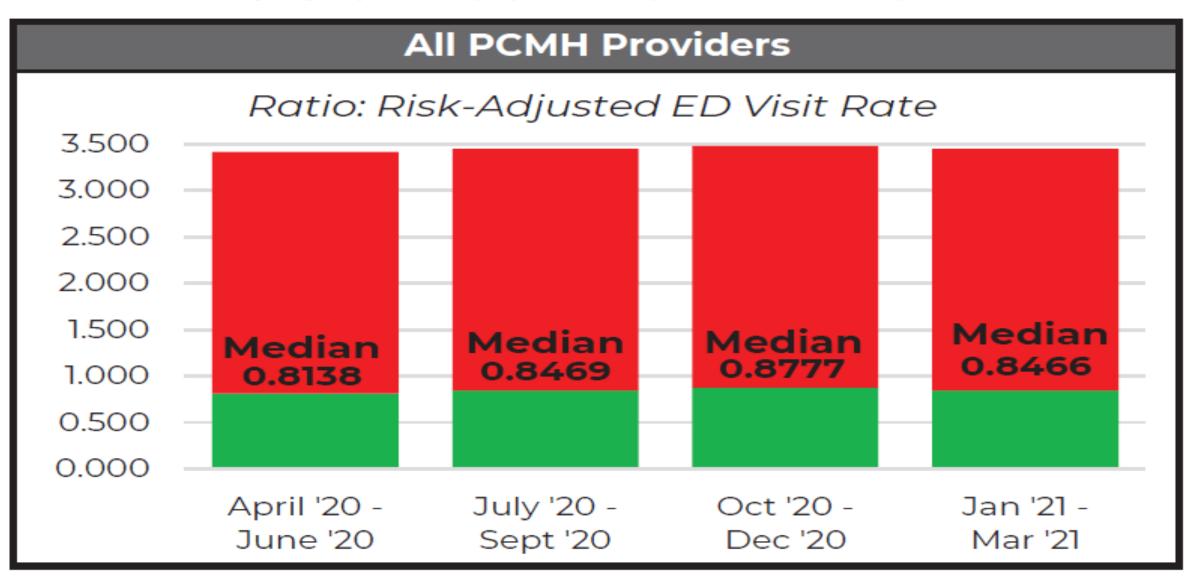


Obesity



| Your Practice | | | | | | |
|--------------------------------|-----------|-----------|-----------|-----------|--|--|
| | Quarter 1 | Quarter 2 | Quarter 3 | Quarter 4 | | |
| Reporting Period | July-Sept | Oct-Dec | Jan-Mar | Apr-June | | |
| | 2020 | 2020 | 2021 | 2021 | | |
| Results | | | | | | |
| Performance | | oming | in 2027 | | | |
| Improvement to Next Cohort? | | | | | | |

Emergency Department (ED) Utilization (Lower Score is Better)



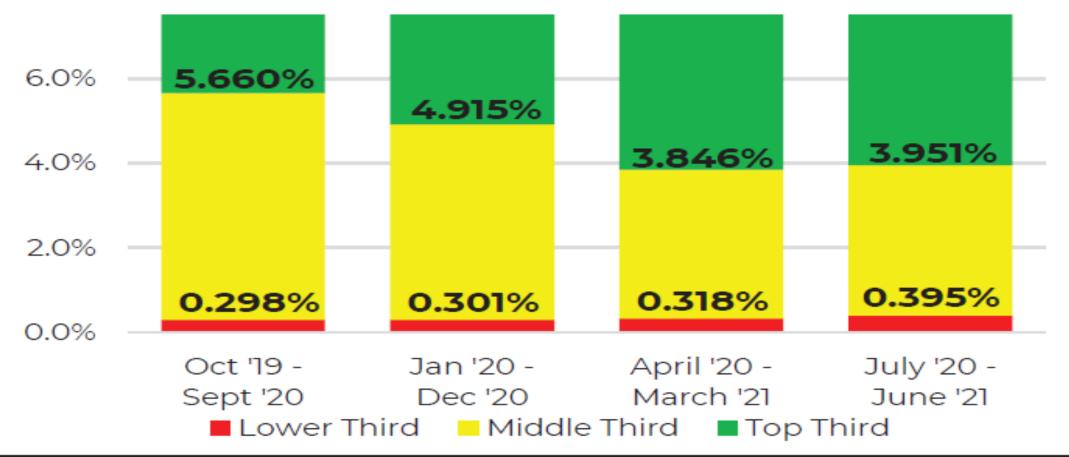
Emergency Department (ED) Utilization (Lower Score is Better)

| Your Practice | | | | | | |
|---------------------------------|-------------------------|------------------------|----------------------|----------------------|--|--|
| Reporting Period (Quarterly) | April '20 - June '20 | July '20 - Sept '20 | Oct '20 - Dec '20 | Jan '21 - Mar '21 | | |
| Results | 0.7304 | 0.6231 | 0.5432 | 0.6743 | | |
| Performance | Meets | Meets | Meets | Meets | | |
| Improvement to Next Cohort? | No | No | No | No | | |

Behavioral Health Screening

All PCMH Providers

Behavioral Health Screening Rate



Behavioral Health Screening

| Your Practice | | | | | |
|---------------------------------------|-----------------------|----------------------|--------------------------|------------------------|--|
| Reporting Period (Rolling Average) | Oct '19 - Sept '20 | Jan '20 - Dec '20 | April '20 - March '21 | July '20 - June '21 | |
| Results | 0.113 % | 0.193 % | 1.678 % | 2.625 % | |
| Performance | Low Performer | Low Performer | Middle Performer | Middle Performer | |
| Improvement to Next Cohort? | No Data Available | No | Yes | No | |

Oklahoma Health Care Authority > Providers > Types > SoonerCare Choice > Incentive Payments

SoonerExcel

SoonerExcel is the performance-based reimbursement component that recognizes achievement of excellence in improving quality and providing effective care. The SoonerExcel "bonus" payments are made to qualifying providers that meet or exceed various quality-of-care targets within an area of clinical focus selected by OHCA.

- SoonerExcel Performance Measures and Payment Criteria Manual
- Behavioral Health
- Diabetic Control
- Emergency Dept Utilization
- <u>Obesity</u>
- <u>SoonerExcel Payment Letter</u>

SOONEREXCEL

SoonerExcel Performance Measure and Criteria Manual

- The SoonerExcel Performance Measure and Criteria Manual contains all the technical specifications and details on the incentives.
- The manual is available on the <u>SoonerExcel</u> <u>webpage</u>.

Allocation of funds among incentive measures:

| Incentive Measure | Annual Cap | Quarterly Cap |
|-------------------------------------|-------------|---------------|
| Emergency Department Utilization | \$1,000,000 | \$250,000 |
| Behavioral Health Screening | \$750,000 | \$187,500 |
| Diabetic Control | \$750,000 | \$187,500 |
| Obesity | \$500,000 | \$125,000 |

No changes are being made to care coordination rates or fee-forservice payments.

The amount dispensed to each practice will be calculated by combining:

- Specific quality indicator performance on the whole set of metrics.
- The composite performance relative to the state.
- Whether the practice moved to the next level of performance.

Every dollar will be dispensed to qualifying providers. The funds not dispensed for the incentive measures are placed in the improver bonus pool.

For the **Emergency Department Utilization** incentive, there are two ways a provider can qualify for reimbursement.

1. Relative to median

2. Improver Bonus- recognizes movement to the next level of performance

Emergency Department Utilization

Relative to median - This standard is used for the ED utilization measure.

- A lower rate, relative to all providers, is better.
- When performance is **below** the median compared to all other PCMH providers, the provider receives 100% of available measure incentive.
- When performance is **at or above** the median compared to all PCMH providers, the provider receives none of the available incentive.

Emergency Department Utilization

Improver Bonus - recognizes movement to the next level of performance

• This pool is divided evenly among all practices that moved from at or above the median to below the median.

 For the Behavioral Health Screening, Obesity and Diabetic Control SoonerExcel incentives, there are two ways a provider can qualify for reimbursement.

1. Rule of thirds

2. Improver bonus- recognizes movement to the next level of performance

Behavioral Health Screening, Obesity and Diabetic Control Rule of Thirds

- Top third of Oklahoma practices: receive 100% of available measure incentive.
- Mid third of Oklahoma practices: receive 66% of available measure incentive.
- Bottom third of Oklahoma practices: receive 0% of available measure incentive.

Behavioral Health Screening, Obesity and Diabetic Control

Improver Bonus - recognizes movement to the next level of performance

- A pool is created utilizing the dollars left over after compensating the top third and mid third best performers.
- This pool is divided evenly among all practices that moved to the next level of performance.



GET IN TOUCH

medhomecomments@okhca.org

4345 N. Lincoln Blvd.oklahoma.gov/ohcaOklahoma City, OK 73105mysoonercare.org

Agency: 405-522-7300 Helpline: 800-987-7767

