

PINNACLE PLAN MEASURES

MONTHLY SUMMARY REPORT

October 2020

PINNACLE PLAN MEASURES - MONTHLY SUMMARY REPORT - October 2020

The Department of Human Services (DHS) is committed to improving the safety, permanency, and well-being of children served by the child welfare system. Public reporting is critical to ensuring transparency and accountability of the current performance on the measures included in the Pinnacle Plan. The OKDHS Metrics, Baselines, and Targets Agreement - 3/7/13 outlines how the outcomes and other indicators are to be measured and reported. Monthly, Quarterly, and Semi-Annual Reports will be made published on the OKDHS Infonet and made available to the public.

Oklahoma is committed to good faith efforts and positive trending toward the goals outlined in the plan. Each monthly report will include four performance areas, comprised of ten specific metric elements. These are: Foster Care Safety, Counts for New Foster Homes and TFC homes, Worker Contacts, and Shelter Usage. The demographics of children served during the reporting period are included in monthly and semi-annual reports as context data. This information is provided to assist in understanding the population being served by the child welfare system.

Beginning with the August 2014 Monthly Report, there has been a decrease in the lag time to 30 days from the end of the reporting period to the time that the data is reported on Measure 2 – Resource Homes, Measure 3 – Frequency of Worker Contacts, and Measure 5 – Shelter Use. There will continue to be a 90-day lag time on Measure 1 – Foster Care Safety to allow time for the Program Review Process to be completed.

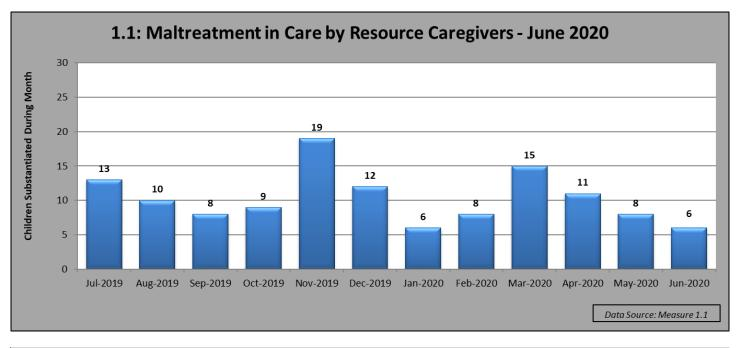
OKDHS was the first state agency to have a federally approved Statewide Automated Child Welfare Information System (KIDS System) and continually strives for high quality data. The data in this report is subject to change due to ongoing data entry, changes in policy, changes in practice, and changes in definitions, and/or data quality issues that may be discovered through the process.

If you have questions or feedback regarding the Pinnacle Plan, please email us at dhs.childwelfareplan@okdhs.org

Data Source: KIDS Data Page **2** of **16**

Monthly Summary Report – October 2020

Pinna	ıcle		Pinnacle Plan Measures - Monthly Summar		ctober 2020	срои ос	
Meas		Name	Description	Period Ending	M	onthly Count	
					# o	f Victims - June	
Foster Care Safety	1.1	Maltreatment in Care by Resource Caregivers	Of all children in foster care during the reporting period, the number of victims of substantiated or indicated maltreatment (abuse and/or neglect) by foster parent or facility staff member.	6/30/2020		6 Children	
Foster Saf	1.2	Maltreatment in Care by Parents	Of all children in foster care during the reporting period, the number of victims of substantiated or indicated maltreatment (abuse and/or neglect) by a parent.	6/30/3030			
					August Total	SFY21 Tot	al to Date
Resource Homes	2.1	New Family Foster Care Homes	Newly approved Foster Homes	8/31/2020	64	113 Foste	er Homes
Reso	2.3	New Therapeutic Foster Homes	Newly approved Therapeutic Foster Homes (TFC and ITFC)	8/31/2020	3	6 TFC/ ITI	C Homes
					Contacts Made	Contacts Required	% Contacts Made
Contacts	3.1	Frequency of Worker Contacts			7,268 7,387		98.4%
Worker	3.1 Frequency of Worker Contacts Frequency of Primary Worker Contacts		The percentage of the total minimum number of required monthly face-to- face contacts that took place during the reporting period between primary caseworkers and children in foster care for at least 1 calendar month during the reporting period.	8/31/2020	6,883	7,185	95.8%
					August Total	6 Month To	tal - NIGHTS
	5.1	Shelter Use Age 0-1 Years	The number of child-nights during the past six months involving children under age 2 years.	8/31/2020	0 Nights 0 Children	0 Ni	ghts
Shelter Use	5.2	Shelter Use Age 2-5 Years	The number of child-nights during the past six months involving children age 2 years to 5 years.	8/31/2020	0 Nights 0 Children	1 N	ght
Shelte	5.3	Shelter Use Age 6-12 Years	The number of child-nights during the past six months involving children age 6 years to 12 years.	8/31/2020	933 Nights 50 Children	4,487	Nights
	5.4	Shelter Use Age 13 and Over	The number of child-nights during the past six months involving children age 13 years or older.	8/31/2020	1860 Nights 99 Children	11,343	Nights
				1			
			The percentage of all Child Welfare Workers that meet caseload standards, are close to meeting workload standards, and are over		% of Workers that Meet Standard	1-20% Above Standard	>20% Above Standard
spa			workload standards. (Point in Time as last day of Quarter and Quarterly Total)	Quarterly	89.2%	7.0%	3.8%
Caseloads	7.1	Worker Caseloads	(2 as assessed as a quarter and quarterly rotal)	Report: 7 /1/2020-	91.6%	5.6%	2.8%
Cä			Supervisor Ratios - Statewide the number of Child Welfare Workers in respect to the number of supervisors.	9/30/2020	% of Supervisors that Meet Standard	1-20% Above Standard	>20% Above Standard
			1		84.1%	12.7%	3.2%
		Context Data	Demographical Information on Children In Care,		NOTE:** This is n		
		Context Data	including age and race		Demogr	raphical Data (Only



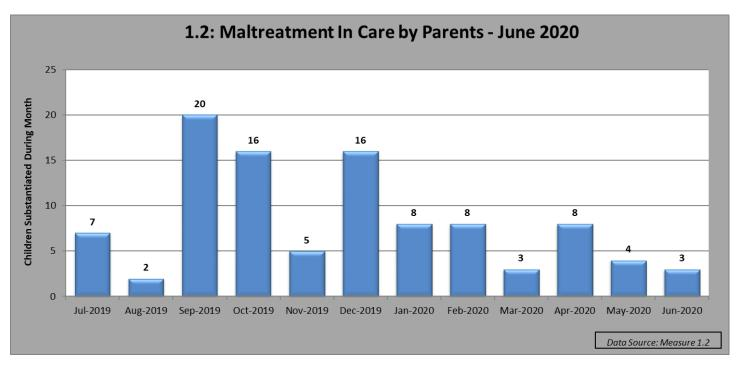
	Jul-2019	Aug-2019	Sep-2019	Oct-2019	Nov-2019	Dec-2019	Jan-2020	Feb-2020	Mar-2020	Apr-2020	May-2020	Jun-2020
# of												
Substantiations	13	10	8	9	19	12	6	8	15	11	8	6

Data: The Maltreatment in Care Measure by Resource Caregiver incorporates a 90-day delay from the time the investigation is complete to the report date. This delay allows for further review which may result in changes in the findings. All substantiations on children in Out of Home Care will go through an automatic Program Review. The data reported reflects substantiations in the month that the investigation was completed and not necessarily in the month that the abuse or neglect occurred. This measure includes all children placed in traditional foster care homes, kinship homes (relative or non-relative), therapeutic foster care homes, group homes, shelters, and residential facilities. This measure also includes children substantiated of maltreatment by the Office of Client Advocacy while placed in institutional settings. Every time a child is a substantiated as a victim, that child will be counted in the monthly reporting. Children who are victimized more than once will be counted in each month their victimization is substantiated. Note: This is different from the federal metric, which counts each child only once, even if a child is victimized more than once in the course of a year.

Comments - October 2020:

For the month of June 2020 there were a total of 6 substantiations of Maltreatment while in Out of Home Care. These victims were reported in 3 separate referrals for children in foster care and 1 referral for children in OCA placements. Of the 5 children placed in foster care, 1 child was placed in a CW Kinship/Non-Relative Home and 4 chilldren were placed in a CW Foster Family Care Home. There was 1 child involved in the referral for OCA placements. One child was placed in an OCA-Level D+ Residential Facility. Of the 6 substantiated victims in June 2020, 3 victims had a substantiated finding of threat of harm only.

Data Source: KIDS Data Page 4 of 16



	Jul-2019	Aug-2019	Sep-2019	Oct-2019	Nov-2019	Dec-2019	Jan-2020	Feb-2020	Mar-2020	Apr-2020	May-2020	Jun-2020
#of												
Substantiations	7	2	20	16	5	16	8	8	3	8	4	3

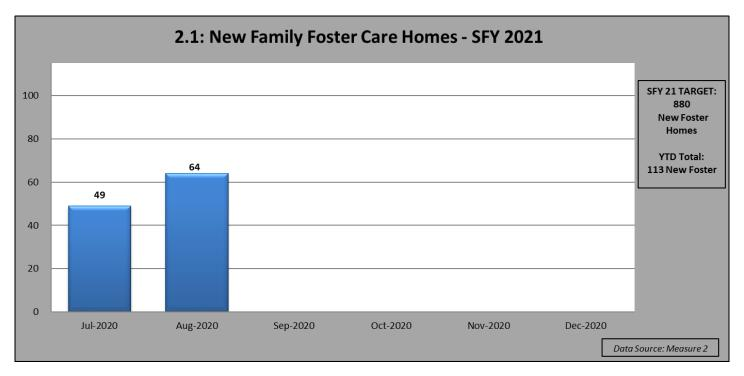
Data: The Maltreatment in Care by Parents measure incorporates a 90-day delay from the time the investigation is complete to the report date. This delay allows for further review which may result in changes in the findings. The data reflects substantiations in the month that the investigation was completed and not necessarily in the month that the abuse or neglect occurred.

Beginning with the November 2013 report, every time a child is a victim, that child will be counted. Children who are victimized more than once will be counted in each month their victimization is substantiated. Note: This is different from the federal metric, which counts each child only once, even if a child is victimized more than once in the course of a year. Also, children who are disclosing abuse that occurred prior to coming into DHS custody will not be included in the count of monthly victims.

Comments - October 2020:

For the month of June 2020, there were 3 substantiations of abuse by parents of children in out of home care. These 3 victims were reported in 3 separate referrals. All 3 children were placed in Trial Reunification.

Data Source: KIDS Data Page **5** of **16**

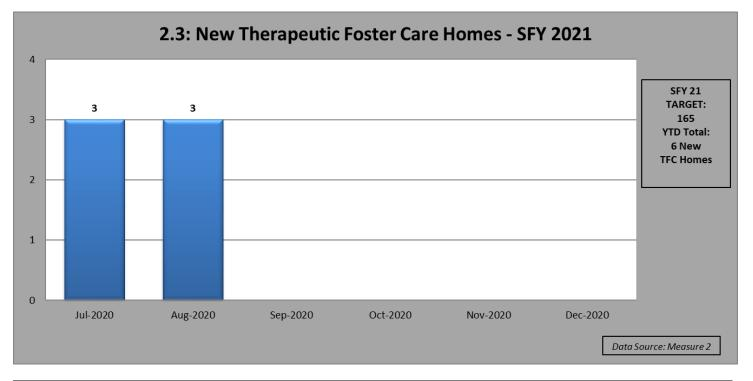


	Jul-2020	Aug-2020	Sep-2020	Oct-2020	Nov-2020	Dec-2020	Jan-2021	Feb-2021	Mar-2021	Apr-2021	May-2021	Jun-2021	Total
# of New													
FFC Homes	49	64											113

Data: Total Count of New Foster Homes includes all Foster Family Homes and Supported Foster Homes by month that they were opened using the agreed upon criteria. (This does not include Kinship or Tribal Homes.) The target for SFY20 is 898 new foster homes.

Comments – October 2020: In August 2020, there were 64 foster homes opened that met the Pinnacle Plan criteria to be counted as new at the time of reporting. As of 8/31/20, there were a total of 113 new homes for SFY21. The Foster Family Care net gain as of 8/31/20 was -24 homes. The Net gain target for SFY21 is 57 homes.

Data Source: KIDS Data Page **6** of **16**

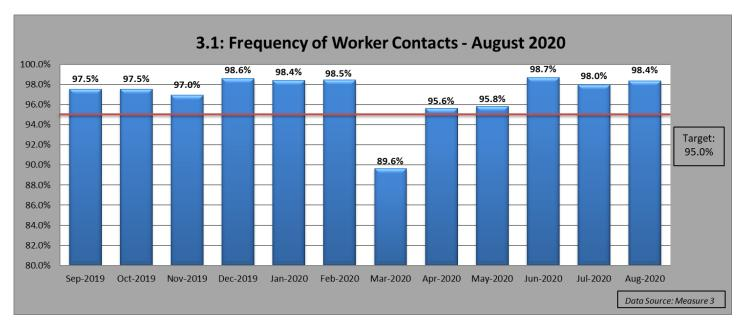


	Jul-2020	Aug-2020	Sep-2020	Oct-2020	Nov-2020	Dec-2020	Jan-2021	Feb-2021	Mar-2021	Apr-2021	May-2021	Jun-2021	Total
# of New													
TFC Homes	3	3											6

Data: Total Count of New Therapeutic Foster Homes includes all new TFC Homes, by month that they were opened using the agreed upon criteria. The target for new TFC Homes in SFY20 is 108 new TFC homes.

Comments – October 2020: In August 2020, 3 new TFC homes and 0 new ITFC homes opened for a total of 3 new therapeutic homes during the month. There are a total of 6 new TFC and ITFC homes for SFY21. The TFC net gain as of 8/31/20 was 2 homes for SFY21. The Net Gain target for SFY21 is 108 homes.

Data Source: KIDS Data Page **7** of **16**

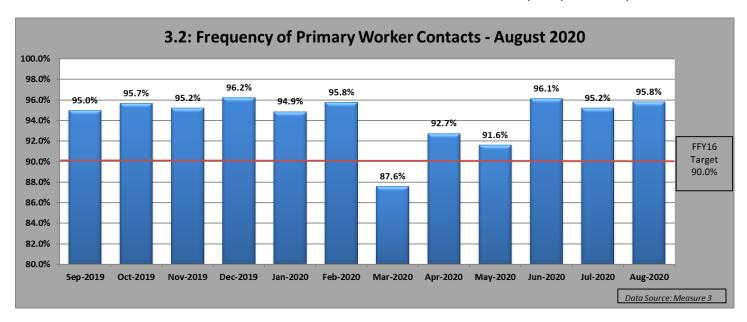


	Sep-2019	Oct-2019	Nov-2019	Dec-2019	Jan-2020	Feb-2020	Mar-2020	Apr-2020	May-2020	Jun-2020	Jul-2020	Aug-2020
Contacts												
Made by Any												
Worker	7437	7420	7341	7308	7300	7315	6711	7206	7145	7298	7260	7268
Minimum												
Contacts												
Required	7626	7607	7571	7412	7419	7430	7486	7534	7456	7395	7408	7387
% Made	97.5%	97.5%	97.0%	98.6%	98.4%	98.5%	89.6%	95.6%	95.8%	98.7%	98.0%	98.4%

Data: The Data reflects the total number of required visits due to children in Out of Home Care and the number of total required visits made for a given month. Only one visit per month is counted even though multiple visits may have been made during the month.

Comments - October 2020: The visitation rate for all worker visits in August 2020 was 98.4%.

Data Source: KIDS Data Page **8** of **16**

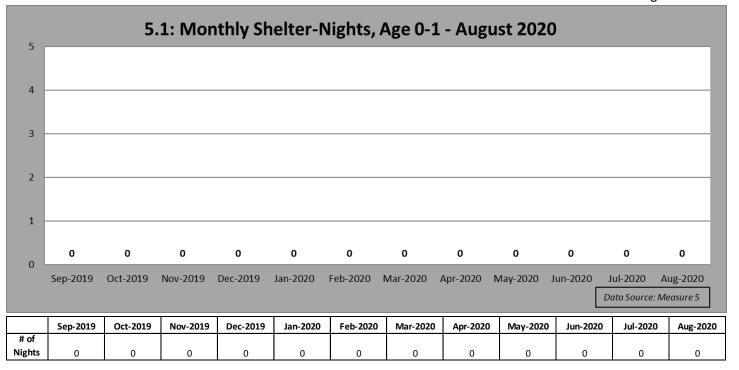


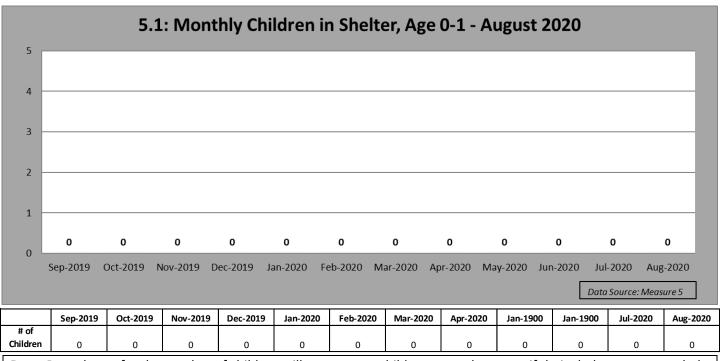
	Sep-2019	Oct-2019	Nov-2019	Dec-2019	Jan-2020	Feb-2020	Mar-2020	Apr-2020	May-2020	Jun-2020	Jul-2020	Aug-2020
Contacts Made by Primary Worker	6999	7043	6990	6917	6831	6918	6360	6783	6637	6916	6861	6883
Contacts Required	7369	7361	7341	7189	7201	7223	7261	7314	7246	7195	7207	7185
% Made	95.0%	95.7%	95.2%	96.2%	94.9%	95.8%	87.6%	92.7%	91.6%	96.1%	95.2%	95.8%

Data: The Data reflects the total number of required visits due to children in Out of Home Care and the number of total required visits made by the primary assigned worker for a given month. Only one visit per month by the primary worker is counted even though multiple visits may have been made by multiple workers during the month. Beginning in October 2015, the target for FFY16 is 90.0%.

Comments – October 2020: The worker visitation rate for primary workers in August 2020 was 95.8%.

Data Source: KIDS Data Page **9** of **16**

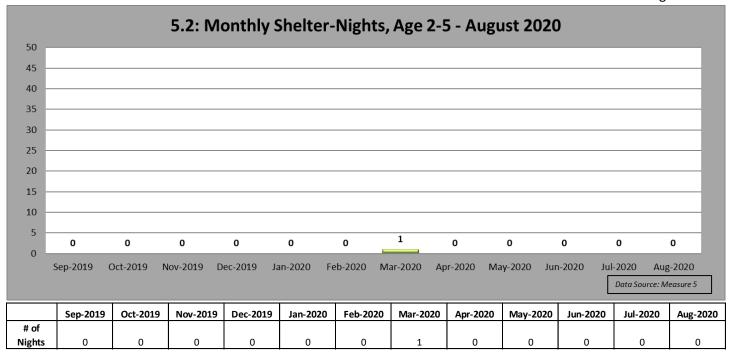


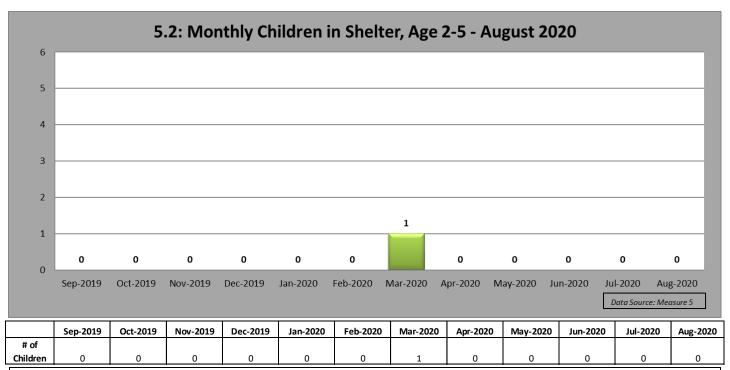


Data: Data shown for the number of children will count some children more than once if their shelter stay extended from one month into the next. This Pinnacle Plan Measure was implemented 12/31/12. Automatic exceptions will be made for children in the following circumstances: If the child is part of a sibling set of 4 or more or a child placed with a minor parent who is also in DHS custody.

Comments – October 2020: In August 2020, 0 children age 0-1 year spent a total of 0 nights in the shelter. There were 1,753 children age 0-1 year in Out of Home Care in August 2020 and none of those children spent a night in the shelter (100% of children age 0-1 year). There were 136 children age 0-1 year removed during the month of August and none of the children had a shelter stay (100% of children in care age 0-1 year).

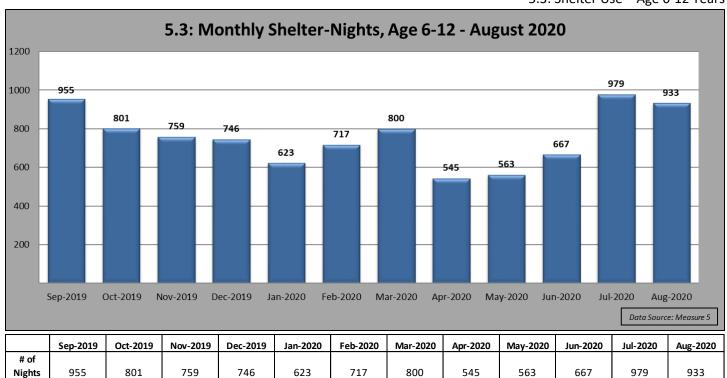
Data Source: KIDS Data Page **10** of **16**

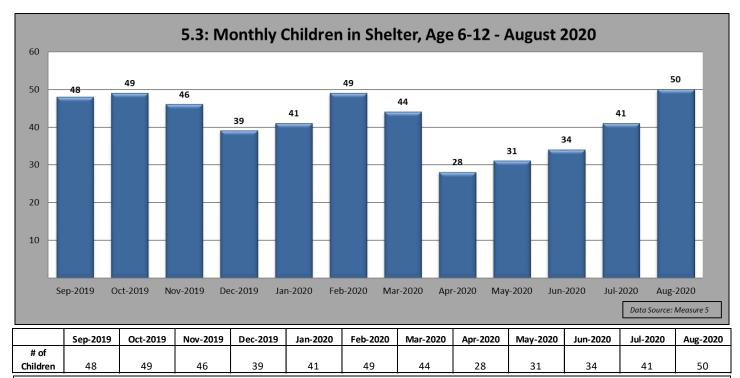




Data: Data shown for the number of children will count some children more than once if their shelter stay extended from one month into the next. The Pinnacle Plan commitment to stop the use of shelters for children age 2-5 years was implemented on 7/1/13.

Comments – October 2020: In August 2020, 0 children age 2-5 years spent a total of 0 nights in the shelter. There were 2,476 children age 2-5 years in care in August 2020 and none of those children spent a night in the shelter (100% of children age 2-5 years). There were 89 children age 2-5 years removed during the month of August and none of those children had a shelter stay (100% of children in care age 2-5 years).

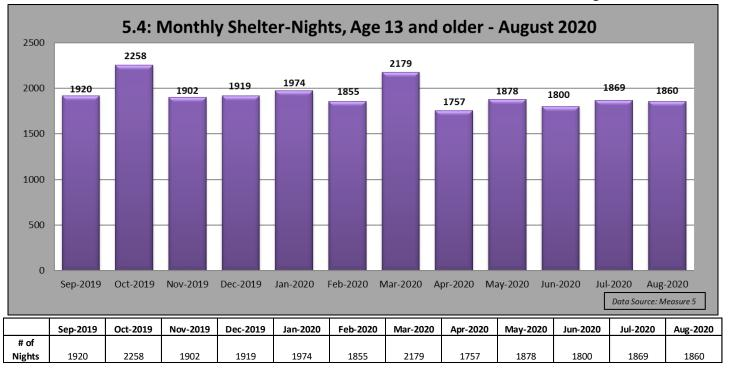


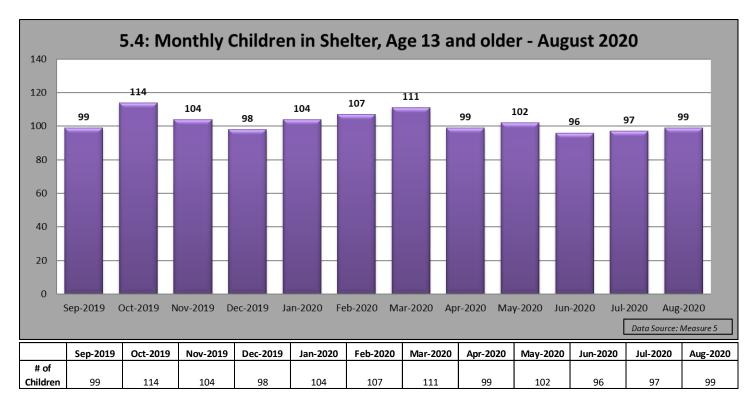


Data: Data shown for the number of children will count some children more than once if their shelter stay extended from one month into the next. The Pinnacle Plan commitment to stop the use of shelters for children age 6-12 years was fully implemented by 1/1/15.

Comments – October 2020: In August 2020, 50 children age 6-12 years spent a total of 933 nights in the shelter. There were 2,552 children age 6-12 years in care in August 2020 and 2,502 of those did not spend a night in the shelter (98.0% of children age 6-12 years). There were 82 children age 6-12 years removed in August and 72 of those children did not have a shelter stay (87.8% of children in care age 6-12 years).

Data Source: KIDS Data Page **12** of **16**

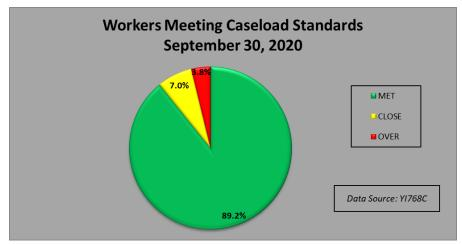




Data: Data shown for the number of children will count some children more than once if their shelter stay extended from one month into the next.

Comments – October 2020: In August 2020, 99 children age 13 and older spent a total of 1,860 nights in the shelter. There were 1,287 children age 13-18 years in care in August 2020. Of those, 1,188 children did not spend a night in the shelter (92.3% of children in care age 13-18 years). There were 42 children age 13-18 years removed during the month of August and 32 of these children did not have a shelter stay (76.2% of children in care age 13-18 years).

Data Source: KIDS Data Page 13 of 16




Quarterly Workload Standards Report July 1, 2020 - September 30, 2020								
Worker Type	Worker Days	% Met	% Close	% Over				
ADOPTION SPECIALIST	4861	97.9%	1.6%	.5%				
RESOURCE FAMILY SPECIALIST	18418	89.6%	9.2%	1.2%				
COMPREHENSIVE	5236	84.2%	10.6%	5.2%				
PERMANENCY PLANNING	57741	91.6%	4.6%	3.7%				
PREVENTIVE/VOLUNTARY	6933	95.7%	3.0%	1.4%				
INVESTIGATION	42997	90.6%	6.3%	3.0%				
RECRUITMENT	3601	100.0%	.0%	.0%				
ATU	4015	97.9%	2.1%	.0%				
STATEWIDE TOTAL	STATEWIDE TOTAL 143802 91.6% 5.6% 2.8%							
Data Source: KIDS Data Quarterly Workload Summary Ending 9/30/20								

Data: Utilizing the standards set forth in the Pinnacle Plan, each individual type of case is assigned a weight and then the weights are added up in order to determine a worker's caseload. The consolidated workload tracking process allows Oklahoma to factor in the worker's "Workload Capacity." A snapshot is taken every morning at 12:00 am of the workload of all Child Welfare workers. The entire workload of workers with a qualifying assignment to a case (CPS, PP, FCS, Adoption, and Resource) are calculated and compared against the caseload standards. The workload is classified as meeting standards if it is 100% or below a caseload. If the workload is over 100% but less than 120% of a caseload, it is considered to be "over but close"; otherwise the workload is considered to be over the standard. The measure tracks each worker - each day to determine if they meet the standard, and this is called a "worker day". Work performed by Child Welfare Specialists, is broken into multiple categories. This measure will look specifically at Permanency Planning, Preventive/Voluntary, Investigation, Adoption, Resource Family Specialist, Recruitment, and Adoption Transition Unit Workers. For reporting purposes, the Quarterly totals will be included, as well as a point in time percentage of the number of workers "meeting," "close," and "over" workload standards on the last day of the reporting period.

Comments – Oct 2020: As of 9/30/20, using the point in time YI768C Workload data report, the percentage of Child Welfare Workers meeting the standard is 89.2%, with 7.0% being "Close", and 3.8% "Over Standard". Of the 1560 workers, 1392 workers were meeting workload standards, 109 workers were close, and 59 workers were over the standard. For the period of Jul 1, 2020 – Sept 30, 2020, the quarterly data shows that the percentage of Child Welfare Workers "meeting" the standard is 91.6%, with 5.6% being "Close", and 2.8% "Over Standard."

Data Source: KIDS Data Page **14** of **16**

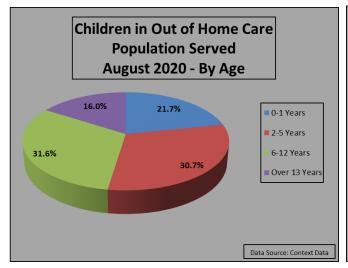


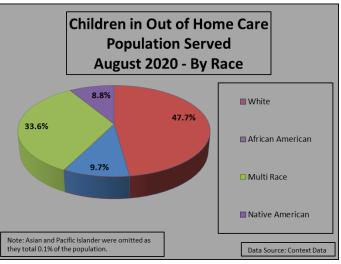
Data: This measure looks at Supervisor Units in regards to the worker standard per unit. There are two parts to determine if a supervisor unit meets the standard. First, the measure looks at the number of Child Welfare Workers each supervisor is currently supervising in their unit. The target is for each unit to have a ratio of 5 Child Welfare Workers to 1 Supervisor. If a Unit has a ratio of 5:1 or less, they are considered to meet the standard. Units are "Close" if they are 1-20% over with a ratio of 6:1. All Units with a ratio of 7:1 or over are considered "Over". Each worker accounts for 0.2% of a supervisor's workload capacity. Secondly, the measure looks at any of those supervisors who are currently supervising caseload carrying workers and also have primary assignments on their own workload. Because these workload assignments deduct from a supervisor's capacity to supervise their workers, this additional caseload must be factored into the measurement. Initially a supervisor was allowed to carry up to two case assignments, and those case assignments would not be calculated into the total workload. Any additional assignments on a supervisor's caseload would then be calculated at the same case type weight as on the worker's caseload and then combined with the supervisor capacity, which includes the number of workers supervised. Beginning with the reporting period ending December 2019, supervisors were no longer allotted the one or two assignments that did not add to the overall workload total. All assigned, countable work is now calculated into the supervisor's workload. With this combined calculation of the supervisor's workload capacity, it is then determined how many of these supervisor units are meeting the workload standard. This information is based on KIDS ORG data and HRMD Data and is point in time as of the last date of the reporting period.

Comments – Oct 2020: The total number of Child Welfare Supervisor Units "Meeting the Standard" is 84.1%, with 12.7% being "Close", and 3.2% "Over Standard". There are 378 supervisor units with 318 units meeting the standard, 48 units close and 12 units over the standard.

Data Source: KIDS Data Page **15** of **16**

Co	Context Data									
Children in Out of Home Care Population Served August 2020 - 8,068 Children										
Age	# of Children	% of Total								
0-1 Years	1753	21.7%								
2-5 Years	2476	30.7%								
6-12 Years	2552	31.6%								
Over 13 Years	1287	16.0%								
TOTAL	8068	100.0%								
Race	# of Children	% of Total								
White	3847	47.7%								
African American	786	9.7%								
Multi Race	2713	33.6%								
	2/13	33.0%								
Native American	706	8.8%								
Native American Pacific Islander / Asian										
	706	8.8%								
Pacific Islander / Asian	706 16	8.8% 0.2%								





Data Source: KIDS Data Page **16** of **16**