# Oil and Gas Wells Regulatory Solutions Preliminary Results




2019

## IDLE & ORPHAN WELL CHALLENGES


- Transfer of ownership
- Bonding adequacy
- Plugging & restoration funding
- Undocumented wells

#### **PREVIOUS WORK**

A Study of Idle Oil and Gas Wells in the United States







1992


1996


2000

2008

#### LEGAL & REGULATORY AFFAIRS COMMITTEE







2016 2017 2018

#### **2019 STUDY**

#### **Survey of states & provinces**

- Definitions
- Idle wells
- Orphan wells
- Plugging funds
- Financial assurance
- Incentives
- Innovations and successes

Incorporates Legal & Regulatory Affairs Committees studies

## STATES SURVEYED AND RESPONDING

1996: 31 States

2000: 31 States

2006: 28 States

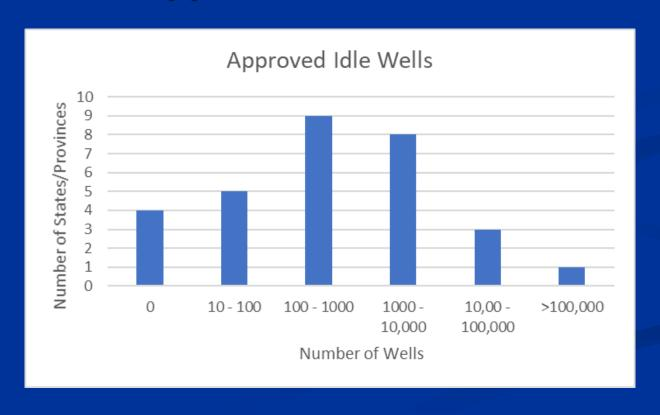
2019: 31 States + 5 Provinces

#### PRELIMINARY STUDY RESULTS

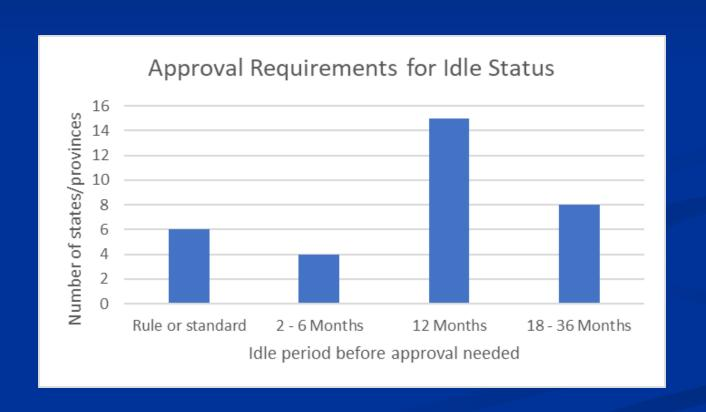
Idle and Orphan
Oil and Gas Wells
Regulatory Solutions

#### **IDLE WELLS**

- Total approved idle wells: 290,422
- May be approved by rule or specific written approval

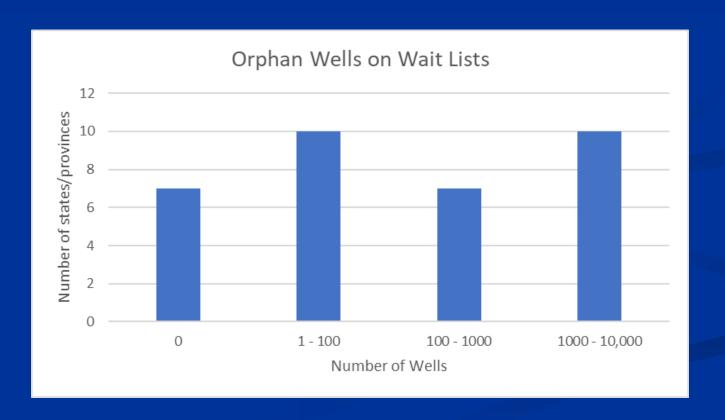


## PERIOD A WELL MAY REMAIN IDLE BEFORE APPROVAL IS REQUIRED

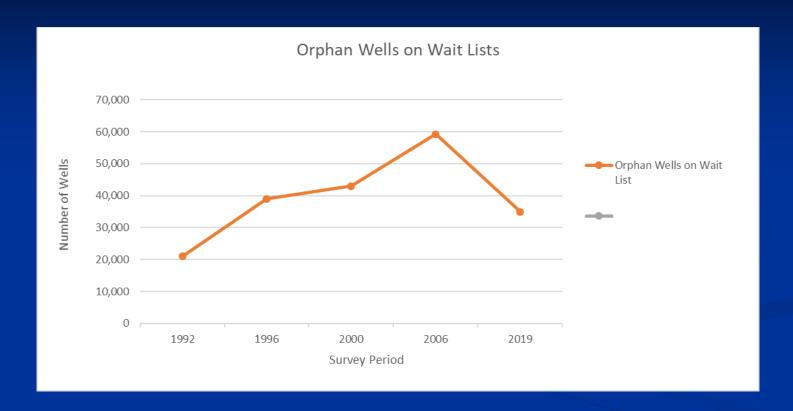


#### **ORPHAN WELLS**

- 29 states: 36,353 orphan wells on wait lists
- 5 provinces: 3,610 orphan wells on wait lists

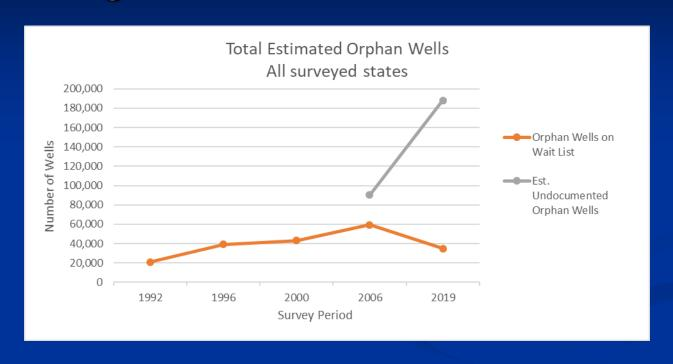


#### ORPHAN WELL TRENDS



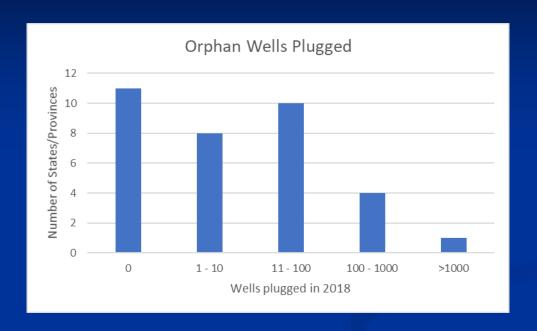
- States have made progress in reducing orphans
- Chart does not include provinces (no numbers < 2019)</li>

## ORPHAN WELL TRENDS Including Estimated Undocumented Wells



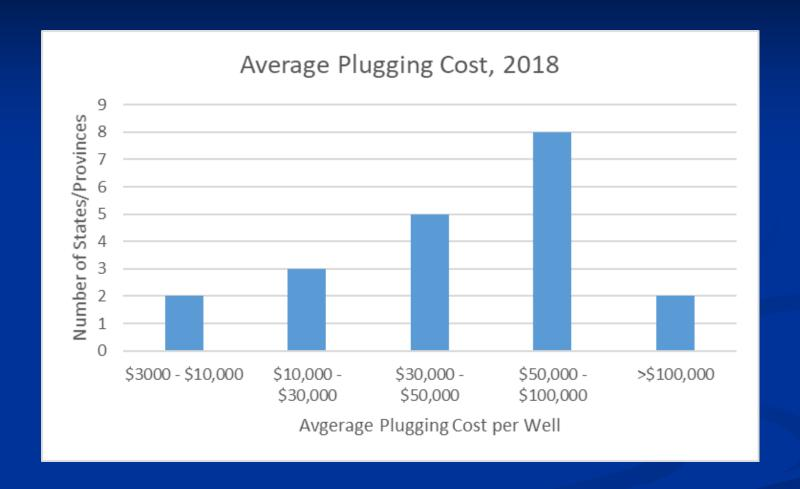
- Total undocumented wells: 188,000 (<u>minimum</u>)
- 11 states provided estimates of undocumented wells
- 11 states may have undocumented orphan wells but no estimate
- 7 states & 5 provinces: no undocumented orphan wells

#### ORPHAN WELL PLUGGING



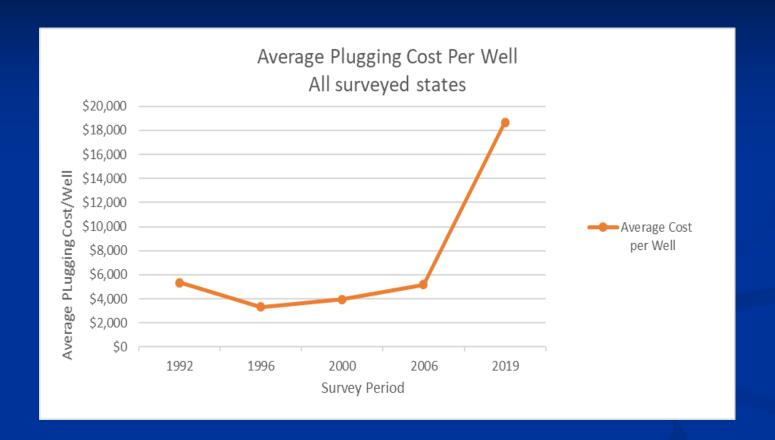
- > 90% of states & provinces have orphan well plugging funds
- 23 states and provinces plugged total of 3,334 orphan wells in 2018

#### ORPHAN WELL PLUGGING COSTS



Most states & provinces spent \$30,000 - \$50,000/well

#### **ORPHAN WELL PLUGGING COSTS**



Cost/well increased >300% since 2006

### FINANCIAL ASSURANCE

Type of financial assurance	Percent of
	states and
	provinces
	w/ type
Surety or performance bonds	85%
Cash deposit	74%
CD	68%
Letter of credit, irrevocable	68%
Financial statements	18%
Security interest	6%
Certificate of insurance	3%
Escrow account	3%
Liens	3%

#### FINANCIAL ASSURANCE

- Most states & provinces: single-well & blanket securities
- Set amount or multi-tier
- Single-well: \$1,500 \$400,000/well
   \$2 \$12/foot
- Blanket: \$15,000 \$30,000,000

## SIX STATES HAVE INCENTIVES TO PLUG ORPHAN WELLS

- Grants & reimbursements
- Exemptions to bonding
- Liability relief

## EIGHT STATES HAVE INCENTIVES TO REACTIVATE IDLE WELLS

- Tax or fee reductions
- Reduction of bonding
- Temporary test permit
- Transfer of ownership with conditions & new bond

## 15 STATES REPORTED INNOVATIONS & SUCCESSES

- Outreach
- Program efficiencies
- Tax structure
- GIS & drone technologies
- Creative bonding solutions
- Landowner assistance

## STATE AND PROVINCE SUMMARIES

#### STATE/PROVINCE

**Regulatory Agency** 

**Statutory or Regulatory Authority** 

**Definitions** 

Idle Well:

Orphan Well:

Site restoration:

**Idle Wells** 

**Classification:** 

Inactive period without approval:

Inactive period after approval:

Requirements for approval:

Provisions for exceptions:

**Orphan wells** 

Orphan wells on wait list:

Estimated undocumented orphan wells:

Actions to address undocumented orphan wells:

**Plugging Funds** 

**Description:** 

Sources of funding:

Annual authorized expenditure target:

Funds for emergency remedial actions:

Funds for site restoration:

Process for prioritizing orphan wells for plugging:

**Financial Assurance** 

Types of Financial Assurance Allowed

Single Well Securities

Amount Criteria

Minimum:

Maximum:

**Blanket Securities** 

Amount Criteria

Minimum:

Maximum:

#### **QUESTIONS?**

Oil and Gas Wells
Regulatory Solutions
Preliminary Results

