2021 Highway Safety Crash Facts Book

Alcohol and Drug-Related Crashes

- Alcohol-Related Crashes
 - Alcohol-related crashes statewide
 - Statewide crashes by county and severity...... pp. 88-89
 - Crashes by highway class.....p. 90
 - Number of vehicles involved......p. 90
 - Crashes by time (month, day, time of day)...... p. 91
 - Alcohol-related crashes in cities
 - Crashes in cities by city and severity...... pp. 92-93
 - Persons in Alcohol-Related Crashes
 - Persons in statewide crashes by county and injury severity ... pp. 94-95
 - Persons in urban crashes by city and injury severity......pp. 96-97
 - Drivers with an Alcohol-Related Condition in Crashes
 - Drivers in crashes by age and injury severity...... p. 98
 - Drivers in crashes by age and gender.....p. 99
 - Driver contributing factors in alcohol-related crashes......p. 100
- o Drug-Related Crashes
 - Drug-related crashes statewide
 - Statewide crashes by county and severity......pp. 101-102
 - Crashes by highway class.....p. 103
 - Number of vehicles involved......p. 103
 - Crashes by time (month, day, time of day)...... p. 104
 - Drug-related crashes in cities
 - Crashes in cities by city and severity...... pp. 105-106
 - Persons in Drug-Related Crashes
 - Persons in statewide crashes by county and injury severity ... pp. 107-108
 - Persons in urban crashes by city and injury severity......pp. 109-110
 - Drivers with a Drug-Related Condition in Crashes
 - Drivers in crashes by age and injury severity...... p. 111
 - Drivers in crashes by age and gender.....p. 111
 - Driver contributing factors in drug-related crashes...... p. 112



	1			by Coun	ty & Cras		severity				
					Crash Injui						
	Fa	atal	Seri	ous	Mir		Pos		No	one	Total
County	OHP	Police	OHP	Police	OHP	Police	OHP	Police	OHP	Police	Crashes
Adair	4		1		8		2	1	5		21
Alfalfa	1								4		5
Atoka	1	1			4		3	1	5		15
Beaver							1		4		5
Beckham	1				2		2	3	11	5	24
Blaine			1				1				2
Bryan	1	1	5	1	7	1	5	4	12	23	60
Caddo			3		3		2		10		18
Canadian	2	2	2	1	2	7	5	16	6	26	69
Carter	2		2	1	4	3	2	4	12	16	46
Cherokee	1		1		9		5	1	24	13	54
Choctaw	1		4		2		2		5		14
Cimarron					2		1				3
Cleveland	1	5	2	7	2	22	6	23	10	75	153
Coal			1						4		5
Comanche	2	4	3	3	2	3	4	12	11	44	88
Cotton					1				2		3
Craig	1				1				2	4	8
Creek	1		3		3	3	11	1	16	4	42
Custer			1		1	1	2	1	9	4	19
Delaware	3	2	3		10	1	5		9	6	39
Dewey	1				1						2
Ellis	1				1				2		4
Garfield		1			2	5	2	1	5	9	25
Garvin	1		1		4		2		11	1	20
Grady	1		1	1	4	1			10	9	27
Grant									1		1
Greer	1		1		1		1				4
Harmon											0
Harper	1		2						2		5
Haskell	2		2		1		4		1		10
Hughes							1		2		3
Jackson					1	2	1		7	4	15
Jefferson			2		1		1		1		5
Johnston			1		1		1		2		5
Кау	4		4		1	1	11	4	8	6	39
Kingfisher	2		1		4		1		3	2	13
Kiowa	_				1				2	_	3
Latimer	1				3				2		6
LeFlore	1	1		1	7		3	2	12	8	35
Lincoln	-	1	4		5		3	-	9	Ŭ	22
Logan	3	1	1		2		7	1	7	6	22
Love	5				1		3		, 14	Ū	18
McClain	3	1	2	1	4		4	1	7	6	29



					Alcohol- ty & Cras						
				-	Crash Injur						
	Fa	ital	Serie	ous	Mir	nor	Pos	sible	No	one	Tatal
County	OHP	Police	OHP	Police	OHP	Police	OHP	Police	OHP	Police	Total Crashes
McCurtain	8	1	6		10	1	10	1	22	5	64
McIntosh	7				3		5		10	2	27
Major	1						1				2
Marshall	2				2		3		6		13
Mayes	1	2	1		13		2	2	15		36
Murray	1		2		2		3		5	2	15
Muskogee			1		3	2		4	4	14	28
Noble	2		1		2		5		3		13
Nowata					2			1	2		5
Okfuskee	1								5		6
Oklahoma	5	13	5	21	20	54	26	119	53	305	621
Okmulgee	2		5		2		4		9		22
Osage	1		1		12		5		15		34
Ottawa	7	1	4		5		1	1	7	2	28
Pawnee			1		4		2		3		10
Payne	3	2			7	4	7	3	16	9	51
Pittsburg	1			2	5	2	3	2	13	9	37
Pontotoc			1		4	1	6		8	2	22
Pottawatomie	2	1	3	2	7	1	8	5	12	10	51
Pushmataha	5				1		1		5		12
Roger Mills			1						1		2
Rogers	3		5		9	3	1	3	17	11	52
Seminole	2	1	2		1			1	8	1	16
Sequoyah	3		2		3		3	1	17	5	34
Stephens	1		2		3	1	3		2	7	19
Texas	1								4	2	7
Tillman					2		2		1		5
Tulsa	6	20	3	20	24	77	20	90	46	218	524
Wagoner	1		7		3	4	4	2	7	7	35
Washington	3		1	1	4	1	1	6	3	10	30
Washita	1				1		1		10		13
Woods					2			1		1	4
Woodward	1		2		4		1		6	6	20
	115	60	110	62	268	201	232	318	604	899	2869
Total		75	17		46			50		603	2869

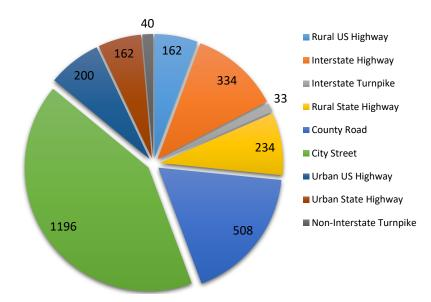
OHP indicates crashes worked by the Oklahoma Highway Patrol. These crashes are generally on rural roads and highways. Police indicates crashes worked by agencies (police, sheriff, campus police, etc.) other than the Oklahoma Highway Patrol. These crashes are generally worked within municipalities.

* A crash is categorized as "alcohol-related" when at least one driver in the crash has been categorized by law enforcement as having a condition of either "drinking, ability impaired" or "odor of alcoholic beverage" on the crash report form, and/or has a positive (0.01+) BAC (blood alcohol content) result in a blood or breath test.



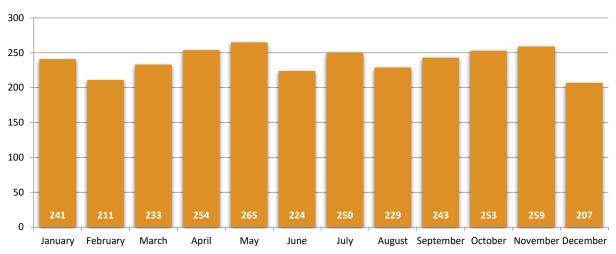
	-		-Related Crashes ass & Injury Severit	y								
	Injury Severity											
Highway Class	Fatal	Serious	Minor	Possible	None	Total Crashes						
Rural US Highway	18	20	36	29	59	162						
Interstate Highway	20	15	51	72	176	334						
Interstate Turnpike	1	3	6	5	18	33						
Rural State Highway	28	18	61	36	91	234						
County Road	44	48	104	79	233	508						
City Street	34	48	165	235	714	1196						
Urban US Highway	13	10	19	39	119	200						
Urban State Highway	16	8	21	45	72	162						
Non-Interstate Turnpike	1	2	6	10	21	40						
Total	175	172	469	550	1503	2869						

Alcohol-Related Crashes by Highway Class



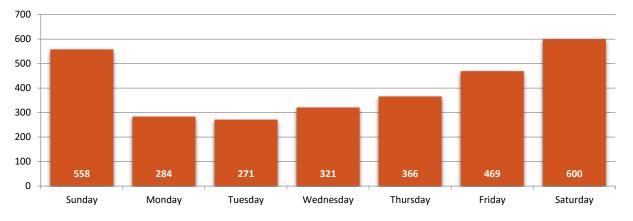
Alcohol-Related Crashes Crash Injury Severity & Number of Vehicles Involved													
	Injury Severity												
Number of Vehicles	Fatal	Serious	Minor	Possible	None	Total Crashes							
One Vehicle	99	107	266	224	777	1473							
Two Vehicles	62	51	169	280	656	1218							
Three Vehicles	12	8	25	35	53	133							
Four or More Vehicles	2	6	9	11	17	45							
Total	175	172	469	550	1503	2869							



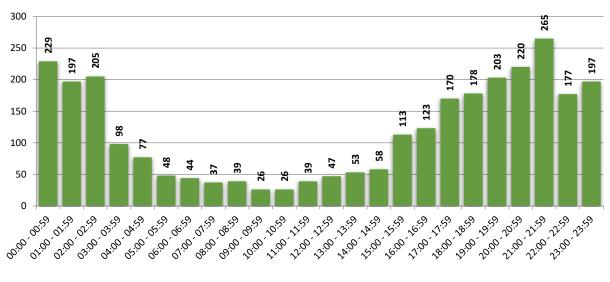


Alcohol-Related Crashes by Month











ALCOHOL-RELATED CRASHES IN CITIES

		bv				ted Crashe Crash Inju		itv			
		~ /			Crash Injury						Total
	Fa	atal	Seri	ious	Mir		Poss	ible	N	one	Total Crashes
City	OHP	City PD	OHP	City PD	OHP	City PD	OHP	City PD	ОНР	City PD	erabilee
Ada			-	/	1	1	-	/		2	4
Altus						2				4	6
Ardmore			1	1		3	1	3		15	24
Bartlesville				1		-		3		10	14
Bethany		1		1		3		1		6	12
Bixby		2	1			2		2		5	12
Blanchard										1	1
Broken Arrow		1		1	1	13	2	6	4	24	52
Catoosa						1		1	1	1	4
Chickasha				1		1				8	10
Choctaw								2		4	6
Claremore						2		2		5	9
Clinton						1			1	2	4
Collinsville	1						1	1	2	2	7
Coweta						1				1	2
Cushing						1	1	1		1	4
Del City				1		7	1	1	1	20	31
Duncan						1				7	8
Durant		1		1		1		3		17	23
Edmond	1			1		3	3	5	3	28	44
El Reno	1					1	1	2	1	10	16
Elk City								2	1	5	8
Enid		1				5	1	1		9	17
Glenpool	1			1		1		2	1	6	12
Grove		1				1				4	6
Guthrie							1	1	3	4	9
Guymon										2	2
Harrah										1	1
Henryetta			1								1
Idabel			1			1		1		5	8
Jenks					1					1	2
Lawton	1	4		3		3		12		44	67
Lone Grove								1			1
McAlester				2		2		1	1	8	14
Miami	1	1						1		2	5
Midwest City				1	1	2		5	1	12	22
Moore		1	1	1		7	1	3	5	22	41
Muskogee		_	_	_	1	2		4	1	14	22
Mustang						1			_	1	2
Newcastle	1	1		1				1		4	8
Nichols Hills	_	_		1						1	2
Noble				_						2	2
Norman		3		6	2	11	4	12	5	35	78
Oklahoma City	4	11	5	15	20	45	25	118	48	253	544
Okmulgee			-		1		2				1



ALCOHOL-RELATED CRASHES IN CITIES

		b				ed Crashe		•a			
		Бу	City (5,0			Crash Inju	ry Sever	ity			
	5		C		Crash Injury			-1-1-			
C 1		atal	Seri		Mir			sible		one	Total
City	OHP	City PD	OHP	City PD	OHP	City PD	OHP	City PD	OHP	City PD	Crashes
Owasso			1			1	1	1	1	11	16
Pauls Valley									3	1	4
Piedmont								1		1	2
Ponca City						1		4		6	11
Poteau				1				1		6	8
Pryor		2						2			4
Purcell	1		1						3	1	6
Sallisaw								1	1	5	7
Sand Springs		1				3		2		4	10
Sapulpa			2		1	2	2	1	3	3	14
Seminole		1						1		1	3
Shawnee	1			1	1	1	2	5	1	9	21
Skiatook									1		1
Stillwater		2			1	3		1		8	15
Tahlequah								1		13	14
Tecumseh		1		1						1	3
The Village				l l		1		2			3
Tulsa	3	16	1	18	14	60	13	77	28	170	400
Tuttle										1	1
Vinita										4	4
Wagoner								1	2	1	4
Wagoner Warr Acres								3		1	4
Weatherford								1	1	2	4
Woodward									1	6	7
Yukon				1		1		3	1	3	8
TUNUII	10	F.4	45		45		60		124		
Tatal	16	51	15	61	45	198	60	306	124	866	1742
Total Unlisted cities did		57	7	6	24	13	30	56	9	90	1742



						Alcohol Person		d Crashe Severity	S				
					F	Person Inju	ıry Severit	:y					
	Fa	ital	Ser	ious	Mi	nor	Pos	sible	No	one	Unk	nown	Total
County	OHP	Police	OHP	Police	OHP	Police	OHP	Police	OHP	Police	OHP	Police	Persons
Adair	4		3		10		3	2	12				34
Alfalfa	1								10				11
Atoka	1	2	1		5		5	1	8	1			24
Beaver							1		10		1		12
Beckham	1				2		3	3	18	6	1	1	35
Blaine			1				1						2
Bryan	1	1	5	1	7	1	6	5	34	61	1	2	125
Caddo			4		3		3		13		2		25
Canadian	2	2	3	3	3	11	11	23	15	49		4	126
Carter	2		3	1	9	3	3	4	35	26		1	87
Cherokee	1		4		12		7	2	47	17			90
Choctaw	1		4		3		2		16		2		28
Cimarron					2		3		3				8
Cleveland	2	5	5	8	2	31	13	43	44	140		8	301
Coal			1		1				6		1		9
Comanche	2	4	3	5	3	10	7	18	20	76	5	1	154
Cotton					1				2				3
Craig	1		1		1				4	5	1		13
Creek	1		3		10	4	12	1	28	12	2		73
Custer			1		2	1	3	1	22	4			34
Delaware	3	2	5		17	1	10	1	23	8	1	1	72
Dewey	1		1		1								3
Ellis	1				2		1		5				9
Garfield		2			2	6	2	2	6	14	1		35
Garvin	1		1		6		2		24	1	1		36
Grady	1		1	1	4	1	2	3	19	13	2		47
Grant									1				1
Greer	1		2		1		1		1				6
Harmon													0
Harper	1		3				1		3				8
Haskell	2		2		4		6		2				16
Hughes							1		4				5
Jackson					2	3	3		15	5			28
Jefferson			2		1		1		5				9
Johnston			1		2		1		5				9
Кау	5		7		3	1	11	4	19	14			64
Kingfisher	2		1		4		3		5	3			18
Kiowa	_				3				2	-			5
Latimer	1				3				2				6
LeFlore	1	1	1	1	13	1	6	2	26	11		1	64
Lincoln	-	1	4	_	8	_	4	_	23		1	_	41
Logan	3	-	1		7		8	1	12	10	-		42
Love	5		-		1		3	-	38	10	1		43
McClain	4	1	5	3	8	1	7	1	34	8	4		76
McCurtain	9	1	14	1	15	1	, 19	2	43	8	т	1	114



					P	erson Inju	ry Severit	y					
	Fa	tal	Ser	ious	Mi	nor	Pos	sible	No	ne	Unkı	nown	Total
County	OHP	Police	OHP	Police	OHP	Police	OHP	Police	OHP	Police	OHP	Police	Person
McIntosh	7		1		4		7		22	3	2		4
Major	1						1		2				
Marshall	2				3		7		9		2		2
Mayes	2	3	1	2	20	3	4	2	33	3	2		7
Murray	1		3		3		3		13	3	1		2
Muskogee			1		4	2	1	6	10	25			4
Noble	3		1		4		9		5				2
Nowata					2			2	7				1
Okfuskee	1								9				1
Oklahoma	5	14	5	27	32	74	43	185	130	731	5	61	131
Okmulgee	2		5		3		6		15		1		3
Osage	1		2		13		6		26				4
Ottawa	10	1	9		10		2	1	14	3	1		5
Pawnee			1		4		2		7		1		1
Payne	3	2		4	8	4	8	4	39	16	4	1	9
Pittsburg	1			2	6	2	6	4	33	15	1		7
Pontotoc			1		5	1	13		25	3	2		5
Pottawatomie	2	1	4	3	7	1	16	8	38	21		1	10
Pushmataha	5				1		1		4		1		1
Roger Mills			1						2				
Rogers	3		6		17	3	3	5	40	18	1		g
Seminole	2	1	2		6		1	1	16	2			3
Sequoyah	3		3		3		6	1	27	5		1	4
Stephens	1		2		4	1	4		3	8			2
Texas	1								6	2	1		1
Tillman					2		2		2				
Tulsa	7	26	4	26	34	119	28	139	112	629	1	56	118
Wagoner	1		7		7	6	8	5	12	16	2	2	6
Washington	3		1	1	8	1	5	8	8	14			4
Washita	1				1		1		17		1		2
Woods					3			1		1			
Woodward	1		2		4		1		11	9		1	2
	125	70	155	89	401	293	369	491	1361	2019	56	143	557
Total Persons		95		44	69			60		80		99	557

OKLAHOMA

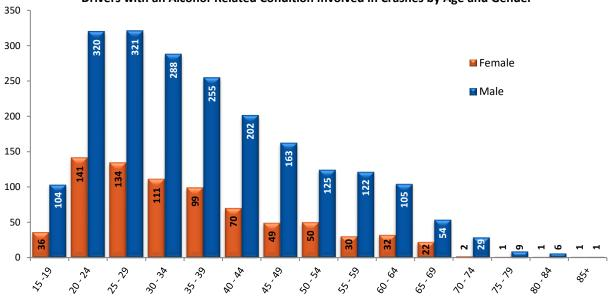
			A	ll Persor		& Injur			snes				
						Person Inju							
	Fa	atal	Ser	ious		nor		sible	No	one	Unki	nown	Total
City	OHP	Police	OHP	Police	OHP	Police	OHP	Police	OHP	Police	OHP	Police	Persons
Ada					2	1	4		1	3			11
Altus						3				5			8
Ardmore			1	1		3	2	3	1	25		1	37
Bartlesville				1				3		12			16
Bethany		1		1		3		3		13			21
Bixby		3	1			2		3	1	11			21
Blanchard										2			2
Broken Arrow		1		1	1	24	2	11	6	50		4	100
Catoosa						1		1	5	4			11
Chickasha				1		1		3		12			17
Choctaw								2		5		1	8
Claremore						2		4		9			15
Clinton						1			2	2			5
Collinsville	1				1	_	1	1	6	2		1	13
Coweta						1				2		1	4
Cushing						1	1	2	1	1		1	7
Del City				1		8	1	3	2	36	1	4	56
Duncan						1				8			ç
Durant		1		1		1		4		42		1	50
Edmond	1			1	1	4	3	8	9	43	1	1	72
El Reno	1					1	1	2	1	13		2	21
Elk City								2	1	5		1	g
Enid		2				6	1	2		14			25
Glenpool	2		1	1		4	1	3	1	14			27
Grove		1				1				6			8
Guthrie							1	1	4	7			13
Guymon										2			2
, Harrah										2			2
Henryetta			1										1
Idabel			2			1	2	1		7		1	14
Jenks					2					2			4
Lawton	1	4		5		10		18		76		1	115
Lone Grove								1					1
McAlester				2		2		3	2	14			23
Miami	1	1	1		1			1		3			8
Midwest City		_		2	1	4		6	3	22		2	40
Moore		1	1	2		8	1	10	21	41		1	86
Muskogee		_			1	2		6	3	25			37
Mustang					-	1				2			37
Newcastle	2	1	3	3	1	1		1	4	5			21
Nichols Hills		_		1	_	_		_		1			
Noble				_						3			
Norman		3		6	2	18	9	20	21	60		3	142
Oklahoma City	4	12	5	21	32	65	42	175	114	652	3	57	1182
Okmulgee	-	12	5	~ ~ ~	1	55	۲Ł	1,5	114	0.52	5	5,	1102



			A	ll Person		an Alcol & Injury			shes				
						erson Inju							
	Fa	tal	Ser	rious		nor		sible	No	one	Unki	nown	Total
City	OHP	Police	OHP	Police	OHP	Police	OHP	Police	OHP	Police	ОНР	Police	Persons
Owasso			1			1	1	1	4	17			25
Pauls Valley									5	1	1		7
Piedmont								1		1			2
Ponca City						1		4		14			19
Poteau				1				1		7		1	10
Pryor		3		2		3		2		3			13
Purcell	1		1		1		2		10	1	2		18
Sallisaw								1	1	5		1	8
Sand Springs		1				7		3		7		3	21
Sapulpa			2		6	2	4	1	5	9			29
Seminole		1						1		2			4
Shawnee	1		1	1	1	1	3	8	9	19		1	45
Skiatook									1				1
Stillwater		2		4	1	3		1		14			25
Tahlequah								2		17			19
Tecumseh		1		2						2			5
The Village						1		6		3			10
Tulsa	3	21	1	24	20	86	18	121	72	536		49	951
Tuttle										1			1
Vinita										5			5
Wagoner								1	3	4			8
Warr Acres								5		4			9
Weatherford								1	1	2			4
Woodward									1	9		1	11
Yukon				1		1		5		8			15
	18	60	22	86	75	287	100	468	321	1954	8	139	3538
Total Persons	7	'8	1	.08	30	62	5	68	22	.75	1	47	3538



			an Alcohol-Re ver Age & Drive				
			Crash Injur	y Severity			
Driver Age	Fatal	Serious	Minor	Possible	None	Unknown	Total
Unknown				2	2		4
15		1	1		3		5
16	1			2	9		12
17		1	6	3	13	1	24
18		4	9	6	28	2	49
19	1	3	4	9	32	1	50
20 - 24	19	17	73	62	277	13	461
25 - 29	20	14	56	65	293	8	456
30 - 34	15	26	50	46	253	9	399
35 - 39	14	19	45	39	225	12	354
40 - 44	8	12	29	52	164	7	272
45 - 49	15	12	26	24	129	6	212
50 - 54	18	12	24	27	89	5	175
55 - 59	8	4	22	24	87	7	152
60 - 64	7	10	20	15	80	5	137
65 - 69	4	1	7	9	54	1	76
70 - 74	2	1	4	4	20		31
75 - 79			2	2	6		10
80 - 84			1	3	3		7
85+					2		2
Total	132	137	379	394	1769	77	2888



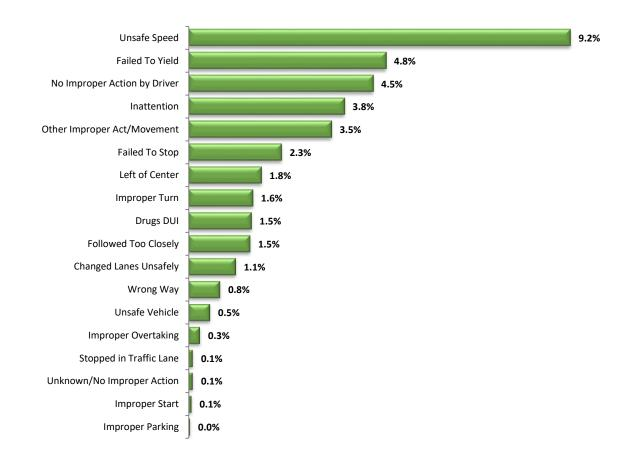
Drivers with an Alcohol-Related Condition Involved in Crashes by Age and Gender

Chart does not include drivers of unknown age or gender.



DRIVERS IN ALCOHOL-RELATED CRASHES

Driver Contributing Factor in Alcohol-Related Crashes (for drivers with an alcohol-related condition)*



* On the current Oklahoma crash report form, every driver in a crash is assigned a contributing factor for the crash. The majority of crashes caused by a driver with an alcohol-related condition had a contributing factor of "Alcohol DUI/DWI". This accounted for 62.7% of all drivers in the category of "Alcohol-Related Crashes." Therefore, it was left off of the above chart to show other contributing factors that were chosen on the crash report form. "Other Improper Act/Movement" includes failure to signal, disregarding warning signal, improper lane use, improper backing, sleepy driver, failure to secure load, and unknown/other movements.



				Statewic	de Drug-F	Related C	rashes*				
				by Coun	ty & Cras	h Injury S	Severity				
		F			Crash Inju	ry Severity					
	Fa	ital	Seri	ous	Mi	nor	Pos	sible	No	one	Total
County	OHP	Police	OHP	Police	OHP	Police	OHP	Police	OHP	Police	Crashes
Adair	2								1		3
Alfalfa	1								1		2
Atoka	2								1	2	5
Beaver			1								1
Beckham							1		2	4	7
Blaine	1										1
Bryan	4	1	1		1	3		2	1	9	22
Caddo	2						1		1		4
Canadian	3	4			1	1	1	3	1	6	20
Carter	3	1	2	2	2		1	2	6	3	22
Cherokee	5	1					2		3	3	14
Choctaw	3		1		3	1			2		10
Cimarron											0
Cleveland	2	7	1			5	1	8	2	21	47
Coal							1				1
Comanche		3	1			2	1	8	6	27	48
Cotton									2		2
Craig				1					1	1	3
Creek	3		1	2	1	2	1	2	2	5	19
Custer	1						1		2	2	6
Delaware	4					1	1		2	1	9
Dewey											0
Ellis											0
Garfield	1	2	1			2		2		3	11
Garvin	3				2		1	1	3	1	11
Grady	4		1						1	2	8
Grant											0
Greer											0
Harmon											0
Harper											0
Haskell	2								1		3
Hughes	2				2				1		5
Jackson									2	2	4
Jefferson			1				2		2		5
Johnston	1								2	2	5
Кау	2	2					2	2	1	2	11
Kingfisher	1					1		1	1		4
Kiowa	1										1
Latimer	1				1					1	3
LeFlore	3	2				2	2	1	2	3	15
Lincoln	2	1						1	2		6
Logan	5				1		1			1	8
Love					2		3		1		6
McClain	4	2						1	1	2	10



					le Drug-R ty & Cras						
				by Courr	Crash Inju		beventy				
	Fa	ital	Serie	ous	Mir	nor	Pos	sible	No	one	-
County	OHP	Police	ОНР	Police	OHP	Police	OHP	Police	OHP	Police	Total Crashes
McCurtain	7	1			1	1	3		5		18
McIntosh	2				1						3
Major									1		1
Marshall	3	1			1						5
Mayes	5	1		1	2		1	1	1	2	14
Murray	1				2				1		4
Muskogee	8	1	1		1	1	1	4	1	4	22
Noble	2		1						1		4
Nowata	2										2
Okfuskee	4		1		1		1				7
Oklahoma	10	21	1	12	3	17	7	38	15	76	200
Okmulgee			2				2		2		6
Osage	1	1			1				2	1	6
Ottawa	5				1		1	1	1	2	11
Pawnee					2				1		3
Payne	6				3	1	3	1		4	18
Pittsburg	3				1				6	3	13
Pontotoc	3				1	1			5	2	12
Pottawatomie	5	3				1		3	2	6	20
Pushmataha	5						1		2		8
Roger Mills											0
Rogers	5	1		1	2			2	3	3	17
Seminole	4	2	1				1		2	2	12
Sequoyah	4				1		1		2	2	10
Stephens	1					2		4	6	5	18
Texas	2				1				1	2	6
Tillman	1				1						2
Tulsa	6	29	1	7	6	25	2	32	15	51	174
Wagoner	5	1			1	1	1	1		3	13
Washington						1		2	1	8	12
Washita											0
Woods											0
Woodward	1		1		1					1	4
	169	88	20	26	50	71	48	123	132	280	1007
Total		57	4		12		1			12	1007

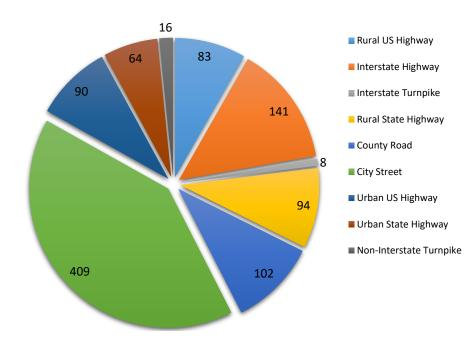
OHP indicates crashes worked by the Oklahoma Highway Patrol. These crashes are generally on rural roads and highways. Police indicates crashes worked by agencies (police, sheriff, campus police, etc.) other than the Oklahoma Highway Patrol. These crashes are generally worked within municipalities.

* A crash is categorized as "drug-related" when at least one driver in the crash has been categorized by law enforcement as having a condition of either "illegal drugs" or "under the influence of medication" on the crash report form, and/or has a positive test for drugs in their system. This includes both prescription medications and illicit drugs. However, there is currently no quantification for a level of impairment for drugs, therefore, a positive drug test does not necessarily imply impairment.



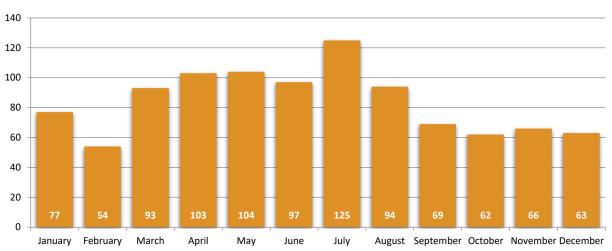
			Related Crashes ass & Injury Severit	ý									
	Injury Severity												
Highway Class	Fatal	Serious	Minor	Possible	None	Total Crashes							
Rural US Highway	38	5	11	8	21	83							
Interstate Highway	31	6	17	27	60	141							
Interstate Turnpike	2				6	8							
Rural State Highway	52	1	12	6	23	94							
County Road	39	5	9	17	32	102							
City Street	61	18	53	80	197	409							
Urban US Highway	17	3	12	20	38	90							
Urban State Highway	12	7	5	12	28	64							
Non-Interstate Turnpike	5	1	2	1	7	16							
Total	257	46	121	171	412	1007							

Drug-Related Crashes by Highway Class



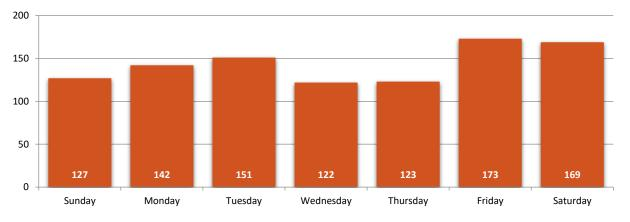
Drug-Related Crashes Crash Injury Severity & Number of Vehicles Involved											
			Injury Severity								
Number of Vehicles	Fatal	Serious	Minor	Possible	None	Total Crashes					
One Vehicle	116	19	56	66	179	436					
Two Vehicles	110	19	52	91	210	482					
Three Vehicles	23	5	8	10	18	64					
Four or More Vehicles	8	3	5	4	5	25					
Total	257	46	121	171	412	1007					



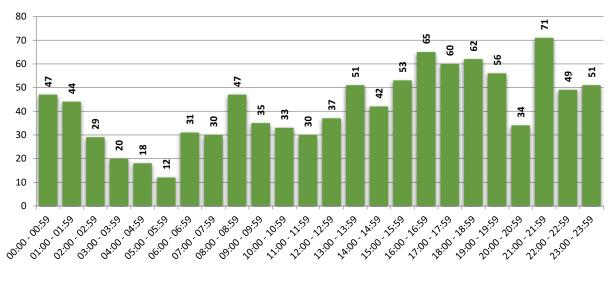


Drug-Related Crashes by Month











DRUG-RELATED CRASHES IN CITIES

		by				d Crashes Crash Inju		ity			
					Crash Injury		-				Total
	Fa	atal	Ser	ious	Mir	nor	Pos	sible	N	one	Crashes
City	OHP	City PD	OHP	City PD	OHP	City PD	OHP	City PD	OHP	City PD	
Ada	1					1			1	2	5
Altus										2	2
Ardmore		1		2				2	1	3	9
Bartlesville						1		2		8	11
Bethany				1		1				3	5
Bixby		1				5		3		3	12
Blackwell							1				1
Broken Arrow		4				3		1		5	13
Catoosa	2				1				1		4
Chickasha	1									1	2
Claremore	_			1				2		2	5
Clinton	1			-						_	1
Coweta	-							1		1	2
Del City	1	1		2				2		2	8
Duncan	1			_		2		3		4	10
Durant	-	1				2		2		6	11
Edmond				2	1		2	4		6	15
El Reno	2			_	-					1	3
Elk City	-									4	4
Enid		2				2		2		3	9
Glenpool				1				1		2	4
Grove				_		1				1	2
Guthrie										1	1
Guymon										2	2
Holdenville					1						1
Hugo					1	1					1
Idabel						1					1
Lawton		3				2		8	2	27	42
McAlester										3	3
Miami	1							1		2	4
Midwest City	-	2				1		3		4	10
Moore						2	1	2		13	18
Muskogee						1	1	3		4	8
Newcastle	1	2				1		1		1	5
Nichols Hills	1	2								1	1
Norman	2	4	1			3		4	2	8	24
Oklahoma City	9	24	1	7	3	16	6	30	16	60	172
Okmulgee	5	27	1	,	J	10	0	50	10	00	1/2
Owasso		1	1					5		4	10
Pauls Valley		1			1			1	1	1	4
Ponca City		2			T			2	1	2	6
		2				2					6
Poteau		1		1	2	2	1	1		3	7
Pryor Purcell		1		1	2		1		1		2
Sallisaw									T	1	1



DRUG-RELATED CRASHES IN CITIES

City											
Sand Springs				1		1	-	1	1		4
Sapulpa	1			1		2		2		4	10
Seminole		2								2	4
Shawnee		3						2		5	10
Stillwater						1		1		4	6
Tahlequah										3	3
Tecumseh						1		1		1	3
Tulsa	3	25	1	5	5	17	1	21	9	38	125
Tuttle										1	1
Vinita				1						1	2
Wagoner										1	1
Warr Acres										1	1
Weatherford										1	1
Woodward										1	1
Yukon								3		3	6
	26	79	4	25	14	69	12	117	35	265	646
Total	1	05	2	9	8	3	12	29	3	300	646
Unlisted cities did r	not report an	y crashes.									



						n Drug-F Person		Crashes Severity					
						Person Inju							
	Fa	ital	Serious		Mi	nor	Pos	sible	No	one	Unk	nown	Total
County	OHP	Police	OHP	Police	OHP	Police	OHP	Police	OHP	Police	OHP	Police	Persons
Adair	2		1						1				4
Alfalfa	1								2				3
Atoka	2		1		2				3	4			12
Beaver			1				1		1				3
Beckham							5		5	5		1	16
Blaine	1				1				1				3
Bryan	4	1	1		2	4		6	3	23		1	45
Caddo	3		1		1		1		2				8
Canadian	3	4		2	1	3	2	4	4	11		2	36
Carter	3	1	2	2	6	3	5	2	6	9	1		40
Cherokee	5	1	5		2		2		9	5			29
Choctaw	4		2		3	1			5				15
Cimarron													0
Cleveland	2	7	1	2		8	1	13	13	40		8	95
Coal							1						1
Comanche		3	1			6	1	14	11	48		2	86
Cotton									2				2
Craig				1					1	2		1	5
Creek	3		2	2	2	3	3	6	5	12			38
Custer	1						2		7	3			13
Delaware	4		1		1	2	1	1	4	2			16
Dewey													0
Ellis													0
Garfield	1	3	2			5		2	2	6			21
Garvin	4		1		2		1	1	13	4			26
Grady	4		2		1				5	3			15
Grant													0
Greer													0
Harmon													0
Harper													0
Haskell	2								2				4
Hughes	2				2				2				6
Jackson									3	3			6
Jefferson			1				3		3				7
Johnston	1								4	1		1	7
Кау	2	2				1	4	3	2	5		1	20
Kingfisher	1					1		1	2				5
Kiowa	1				2	_	2	_	_				5
Latimer	1				1		1		1	1			5
LeFlore	4	2	2	1		3	3	4	5	5			29
Lincoln	2	1		_		-		1	4	-			8
Logan	8	-			6		2	-	3	2			21
Love	Ű				2		6		4	-			12
McClain	7	2	3	2	1	1	2	2	7	4			31
McCurtain	7	1	3		3	1	7		19	2			43



					P	erson Inju	ry Severit	y					
	Fa	tal	Ser	ious	Mi	nor	Pos	sible	No	one	Unkı	nown	Total
County	OHP	Police	ОНР	Police	OHP	Police	OHP	Police	OHP	Police	ОНР	Police	Person
McIntosh	2				1		1						
Major									1				
Marshall	3	1		1	2	1	1		1				1
Mayes	7	1		1	9		1	1	9	7			3
Murray	1		1		2				3		1		
Muskogee	9	1	2	1	7	2	3	4	10	6		2	4
Noble	3		3		2		2		8				1
Nowata	3				2		1		1				
Okfuskee	4		2		4		2		2				1
Oklahoma	11	23	7	20	8	40	15	70	47	238		14	49
Okmulgee			2		3		2		5				1
Osage	1	2			1	1			6	1			1
Ottawa	10		5		5		1	1	4	3			2
Pawnee					2		1		1				
Payne	8		4		9	1	8	1	4	7		1	4
Pittsburg	6		1		3				11	4			2
Pontotoc	3		1		1	2		1	12	4			2
Pottawatomie	5	3	1	1		2		4	4	15			3
Pushmataha	5						1		5				1
Roger Mills													
Rogers	5	1	1	3	2	1		3	13	7			3
Seminole	6	2	4		5		3		13	5			3
Sequoyah	5				1		2		7	3		1	1
Stephens	4				1	3		6	8	10		1	3
Texas	2		2		2				1	3			1
Tillman	1				2				1				
Tulsa	8	33	1	15	11	45	4	60	20	159	1	16	37
Wagoner	5	1			2	1	2	2		7			2
Washington						1		3	1	11			1
Washita													
Woods													
Woodward	1		2		1				1	2			
	203	96	72	54	129	142	106	216	365	692	3	52	213
Total Persons		99		29	27			22		57		5	213



				All Perso		rban Dru v & Injury			hes				
					I	Person Inju	ury Severi	ty					
	Fa	atal	Ser	ious	Mi	nor	Pos	sible	Nc	ne	Unk	nown	Total
City	OHP	Police	OHP	Police	OHP	Police	OHP	Police	OHP	Police	OHP	Police	Persons
Ada	1		1			2		1	1	4			10
Altus										3			3
Ardmore		1		2		3		2	2	9			19
Bartlesville						1		3		11			15
Bethany				1		3		1		5			10
Bixby		2				10		5		8		2	27
Blackwell							2						2
Broken Arrow		4				5		2		14			25
Catoosa	2				1				4				7
Chickasha	1		1						2	1			5
Claremore				3		1		3		4			11
Clinton	1						1						2
Coweta								2		2			4
Del City	1	1	4	2	2		3	2	2	8			25
Duncan	4				1	3		5		7		1	21
Durant		1				3		4		17		1	26
Edmond				2	1	3	2	4		15			27
El Reno	2								2			1	5
Elk City										5		1	6
Enid		3				5		2		6			16
Glenpool				1		1		3		4			9
Grove						2		1		2			5
Guthrie										2			2
Guymon										3			3
Holdenville					1								1
Hugo						1							1
Idabel						1				2			3
Lawton		3				6		14	4	48		2	77
McAlester										4			4
Miami	1		1		1			1		3			7
Midwest City		2				1		5		7			15
Moore						3	1	2	1	22		4	33
Muskogee						2		3		6		2	13
Newcastle	2	2	3	2	1	1		2	4	2			19
Nichols Hills										1			1
Norman	2	4	1			4		8	12	15		4	50
Oklahoma City	10	26	3	18	6	37	11	59	47	203		15	435
Okmulgee			1		1								2
Owasso		1						5		11			17
Pauls Valley					1			1	6	4			12
Ponca City		2				1		3		5		1	12
Poteau						2		4		5			11
Pryor		1		1	4		1		4	6		1	17
Purcell									2	2			4
Sallisaw										1		1	2

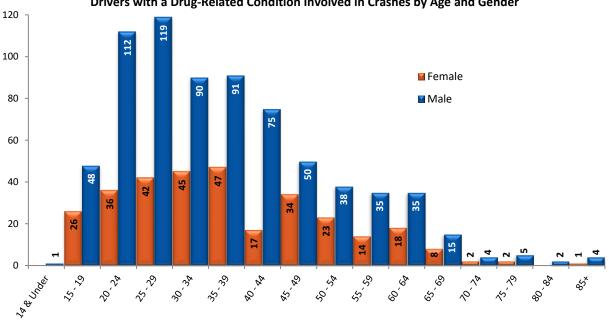


			ļ	All Persor		ban Dru & Injury			hes						
		Person Injury Severity													
	Fa	tal	Ser	ious	Mi	nor	Pos	sible	No	one	Unkı	nown	Total		
City	OHP	Police	OHP	Police	OHP	Police	OHP	Police	OHP	Police	OHP	Police	Persons		
Sand Springs				1		1		3	1	4			10		
Sapulpa	1			1		3	1	6		11			23		
Seminole		2								5			7		
Shawnee		3		1		1		3		11			19		
Stillwater						1		1		7		1	10		
Tahlequah										5			5		
Tecumseh						1		1		4			6		
Tulsa	5	29	1	13	7	30	2	42	14	121	1	14	279		
Tuttle										2			2		
Vinita				1						2		1	4		
Wagoner										2			2		
Warr Acres										4			4		
Weatherford										2			2		
Woodward										2			2		
Yukon								3		7			10		
	33	87	16	49	27	138	24	206	108	666	1	51	1406		
Total Persons	12	20	(65	10	65	2	30	7	74	5	52	1406		



DRIVERS IN DRUG-RELATED CRASHES

				d Condition in (Injury Severity			
			Crash Inju	ry Severity			
Driver Age	Fatal	Serious	Minor	Possible	None	Unknown	Total
Unknown				1	1	1	3
14			1				1
16		1	2	2	4		9
17	3		1	1	7	1	13
18	1	1	5	2	14		23
19	5	4	1	5	14		29
20 - 24	20	3	23	26	74	2	148
25 - 29	33	4	12	28	81	3	161
30 - 34	22	7	14	20	66	6	135
35 - 39	25	10	8	15	77	3	138
40 - 44	12	6	9	20	43	2	92
45 - 49	15	4	15	15	34	1	84
50 - 54	18	1	8	11	22	1	61
55 - 59	12		4	8	22	3	49
60 - 64	11	1	6	10	24	1	53
65 - 69	11	1		2	9		23
70 - 74	3	1	1		1		6
75 - 79	1			1	5		7
80 - 84	2						2
85+	1		2	1	1		5
Total	195	44	112	168	499	24	1042



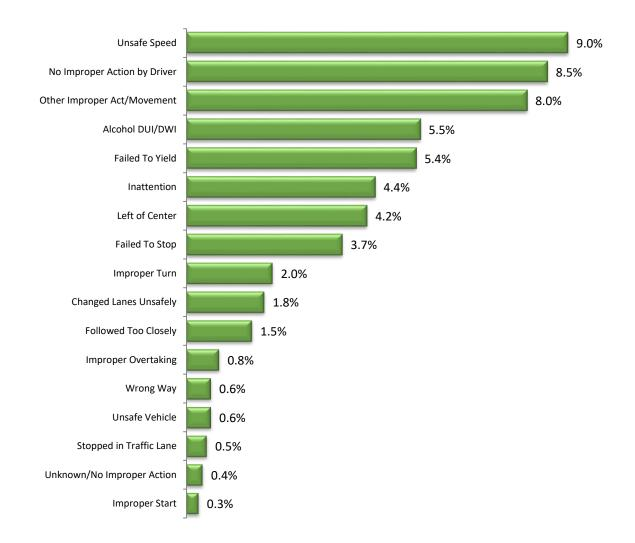
Drivers with a Drug-Related Condition Involved in Crashes by Age and Gender

Chart does not include drivers of unknown age or gender.



DRIVERS IN DRUG-RELATED CRASHES

Driver Contributing Factor in Drug-Related Crashes (for drivers with a drug-related condition)*



* On the current Oklahoma crash report form, every driver in a crash is assigned a contributing factor for the crash. The majority of crashes caused by a driver with a drug-related condition had a contributing factor of "Drugs DUI". This accounted for 42.9% of all crashes in the category of "Drug-Related Crashes." Therefore, it was left off of the above chart to show other contributing factors that were chosen on the crash report form. "Other Improper Act/Movement" includes failure to signal, disregarding warning signal, improper lane use, improper backing, sleepy driver, failure to secure load, and unknown/other movements.

