### 2021 Highway Safety Crash Facts Book

#### **Occupant Protection & Child Passenger Safety**

| 0 | Occupant Protection – All Persons*   |
|---|--|
|   | <ul> <li>All unrestrained persons in crashes by county and injury severitypp. 142-143</li> </ul> |
|   | <ul> <li>Unrestrained fatalities, 5-year trendp. 144</li> </ul>                                  |
|   | <ul><li>Unrestrained fatalities by vehicle typep. 144</li></ul>                                  |
|   | <ul><li>Unrestrained fatalities by month, day, and time</li></ul>                                |
|   | <ul><li>Unrestrained fatalities by age, gender, and occupant typep. 146</li></ul>                |
|   | <ul> <li>Unrestrained fatalities by age and genderp. 146</li> </ul>                              |
|   | ■ Ejection status among unrestrained fatalitiesp. 147  |
|   | <ul> <li>Unrestrained fatalities by seating positionp. 147</li> </ul>                            |
| 0 | Child Passenger Safety – All Children Age 0-12*  |
|   | <ul> <li>All child passengers in crashes by county and injury severitypp. 148-149</li> </ul>     |
|   | <ul><li>Child passengers with fatal and serious injuries, 5-year trend p. 150</li></ul>          |
|   | <ul><li>Child passengers in crashes by vehicle type and injury severityp. 150</li></ul>          |
|   | <ul><li>Crashes involving a child passenger by month, day, and timep. 151</li></ul>              |
|   | <ul> <li>Child passenger fatalities by age and restraint usep. 152</li> </ul>                    |
|   | <ul> <li>Unrestrained child passenger fatalities, 5-year trendp. 152</li> </ul>                  |
|   |  |



<sup>\*</sup> Occupant protection is measured only for those individuals in passenger vehicles (cars, SUVs, and passenger vans), and pickup trucks. Unless otherwise stated, the numbers shown reflect only those individuals for whom restraint use is known. Child passenger data is presented for those children age 12 and under who were occupants of a passenger vehicle or a pickup truck.

# **OCCUPANT PROTECTION – ALL PERSONS**

|                  |     |        |     |        |              | ined Per |          |        |      |        |         |  |         |
|------------------|-----|--------|-----|--------|--------------|----------|----------|--------|------|--------|---------|--|---------|
|                  |     |        |     | Col    |              | Person l |          |        |      |        |         |  |         |
|                  |     |        | 6   |        | Person Injur |          | 1        |        | News |        |         |  | -       |
| Carrata          |     | tal    |     | ious   |              | nor      | Possible |        | None |        | Unknown |  | Total   |
| County           | OHP | Police | OHP | Police | OHP          | Police   | OHP      | Police | OHP  | Police | OHP     | Police   | Persons |
| Adair            | 5   |        | 6   |        | 16           |          | 7        |        | 10   | 4      |         | 1  | 49      |
| Alfalfa          | 1   |        |     |        | _            |          | 3        | _      | 1    |        | 1       |  | 6       |
| Atoka            | 3   |        | 1   | 1      | 6            |          | 2        | 1      | 8    | 1      |         |  | 23      |
| Beaver           |     |        | 1   |        | 3            |          | 4        |        | 4    |        |         |  | 12      |
| Beckham          |     |        | 2   |        | 4            | 2        | 13       |        | 13   | 13     |         | 1  | 48      |
| Blaine           |     |        |     |        | 2            |          | 7        |        | 9    |        | 2       |  | 20      |
| Bryan            | 4   | 1      | 8   | 3      | 10           |          | 3        | 1      | 10   | 20     |         |  | 60      |
| Caddo            | 3   |        | 4   |        | 7            |          | 7        |        | 17   |        |         |  | 38      |
| Canadian         | 3   | 2      | 3   | 2      | 8            | 13       | 10       | 16     | 11   | 29     |         | 1  | 98      |
| Carter           | 3   | 1      | 5   | 3      | 12           | 1        | 9        | 9      | 8    | 10     | 2       |  | 63      |
| Cherokee         | 4   |        | 4   |        | 15           | 3        | 12       | 1      | 14   | 2      | 2       |  | 57      |
| Choctaw          | 3   |        | 6   | 1      | 13           |          | 7        | 1      | 21   | 2      | 2       |  | 56      |
| Cimarron         |     |        |     |        | 1            |          | 3        |        | 2    |        |         |  | 6       |
| Cleveland        | 2   | 6      | 2   | 9      | 5            | 41       | 9        | 30     | 15   | 52     |         | 1  | 172     |
| Coal             |     |        | 3   |        | 3            |          | 1        |        | 10   |        |         |  | 17      |
| Comanche         | 1   | 2      | 7   | 3      | 12           | 12       | 4        | 14     | 9    | 26     | 3       | 2  | 95      |
| Cotton           |     |        | 1   |        | 9            |          | 2        |        | 7    |        |         |  | 19      |
| Craig            | 2   |        | 2   |        | 5            |          | 2        |        | 9    | 4      |         |  | 24      |
| Creek            | 2   |        | 5   | 2      | 12           | 8        | 22       | 7      | 15   | 10     | 1       |  | 84      |
| Custer           | 4   |        | 5   |        | 8            | 4        | 6        | 2      | 14   | 5      |         |  | 48      |
| Delaware         | 4   | 1      | 8   |        | 22           | 4        | 9        |        | 15   |        |         |  | 63      |
| Dewey            | 2   |        | 5   |        | 1            |          |          |        | 3    |        |         |  | 11      |
| Ellis            |     |        |     |        | 1            |          | 2        |        | 3    |        |         |  | 6       |
| Garfield         | 1   |        | 1   | 5      | 10           | 6        | 5        | 5      | 13   | 9      |         |  | 55      |
| Garvin           | 3   |        | 4   |        | 10           |          | 10       | 5      | 9    | 8      | 1       | 1  | 51      |
| Grady            | 4   | 1      | 4   | 3      | 14           | 6        | 5        | 5      | 21   | 4      | 2       |  | 69      |
| Grant            |     |        | 1   |        | 2            |          |          |        | 3    |        |         |  | 6       |
| Greer            | 1   |        | 3   |        | 3            |          | 2        |        | 3    |        |         |  | 12      |
| Harmon           |     |        | 1   |        | 2            |          |          |        |      |        |         |  | 3       |
| Harper           |     |        | 5   |        | 3            |          | 4        |        | 4    |        | 1       |  | 17      |
| Haskell          | 1   |        | 3   |        | 6            |          | 17       |        | 11   |        | _       |  | 38      |
| Hughes           | _   |        | 2   |        | 5            |          | 3        |        | 6    |        |         |  | 16      |
| Jackson          |     |        |     |        | 3            |          | 1        | 3      | 11   | 7      |         |  | 25      |
| Jefferson        |     |        |     |        | ,            |          | 2        | ,      | 2    | ,      |         |  | 4       |
| Johnston         | 1   |        | 1   |        | 3            |          | 3        |        | 6    |        |         |  | 14      |
| Kay              | 7   |        | 8   | 1      | 8            | 2        | 17       | 7      | 18   | 13     |         | 1  | 82      |
| Kingfisher       | 1   |        | 3   |        | 7            | 5        | 4        | 1      | 15   | 2      | 1       |  | 39      |
|                  | 1   |        | 1   |        | 4            | 3        | 3        | 1      | 8    | 2      | 1       | <del> </del>                                     | 18      |
| Kiowa<br>Latimer | 1   |        | 1   |        | 9            |          | 1        |        | 3    | 1      | 1       | <del>                                     </del> | 15      |
|                  | 3   | 1      | 0   |        | 7            | 3        | 3        | 9      |      |        |         |  |         |
| LeFlore          |     | 1      | 9   |        |              |          |          | 9      | 18   | 2      | 4       | <del>                                     </del> | 55      |
| Lincoln          | 3   | 1      | 9   |        | 7            | 1        | 6        | _      | 20   |        | 1       | -  | 48      |
| Logan            | 4   |        | 2   | 3      | 11           | 4        | 6        | 2      | 7    | 5      | 1       |  | 45      |
| Love             | 2   |        | 2   |        | 1            |          | 5        | _      | 10   |        |         |  | 20      |
| McClain          | 6   | 1      | 1   | 1      | 12           |          | 10       | 4      | 11   | 6      |         | 1  | 53      |
| McCurtain        | 8   |        | 11  | 1      | 16           | 1        | 16       | 2      | 23   | 6      |         | 2  | 86      |



# **OCCUPANT PROTECTION – ALL PERSONS**

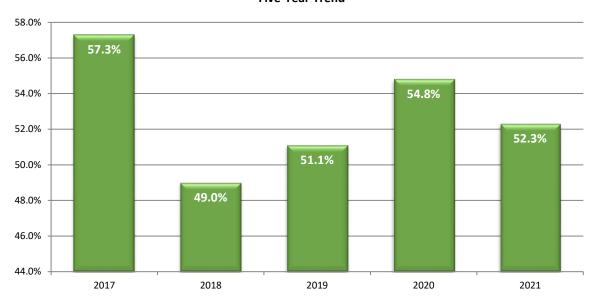
| All Unrestrained Persons in Crashes |     |        |     |        |          |             |             |        |      |        |     |        |         |
|-------------------------------------|-----|--------|-----|--------|----------|-------------|-------------|--------|------|--------|-----|--------|---------|
|                                     |     |        |     | Co     | unty & I | Person II   | njury Se    | verity |      |        |     |        |         |
|                                     |     |        |     |        | F        | Person Inju | ıry Severit | :y     |      |        |     |        |         |
|                                     | Fa  | tal    | Ser | ious   | Mi       | nor         | Possible    |        | None |        | Unk | nown   | Total   |
| County                              | OHP | Police | OHP | Police | OHP      | Police      | OHP         | Police | OHP  | Police | OHP | Police | Persons |
| McIntosh                            | 7   |        | 1   | 1      | 6        |             | 9           |        | 17   | 1      |     |        | 42      |
| Major                               | 4   |        |     |        | 3        |             | 2           |        | 7    |        | 2   |        | 18      |
| Marshall                            | 4   |        |     |        | 6        |             | 5           | 1      | 7    |        | 2   |        | 25      |
| Mayes                               | 3   |        | 4   |        | 19       | 2           | 12          | 1      | 18   | 3      | 1   |        | 63      |
| Murray                              | 2   |        | 1   |        | 4        |             | 3           |        | 17   | 1      | 1   |        | 29      |
| Muskogee                            | 5   | 1      | 5   |        | 10       | 1           | 6           | 4      | 14   | 10     | 1   |        | 57      |
| Noble                               | 2   |        | 5   |        | 8        |             | 2           |        | 5    |        | 1   |        | 23      |
| Nowata                              | 1   |        | 2   |        | 7        |             | 4           |        | 8    | 2      |     |        | 24      |
| Okfuskee                            | 3   |        | 2   |        | 4        |             | 6           |        | 10   |        |     |        | 25      |
| Oklahoma                            | 7   | 19     | 12  | 33     | 32       | 73          | 34          | 156    | 67   | 309    | 4   | 27     | 773     |
| Okmulgee                            | 1   |        | 9   |        | 8        |             | 7           |        | 11   | 2      |     |        | 38      |
| Osage                               | 2   | 1      | 4   |        | 16       | 1           | 6           | 3      | 18   | 2      | 1   |        | 54      |
| Ottawa                              | 6   | 1      | 3   |        | 14       |             | 3           |        | 9    | 2      | 2   |        | 40      |
| Pawnee                              |     |        | 5   |        | 7        |             | 4           |        | 2    |        |     |        | 18      |
| Payne                               | 4   | 1      | 3   | 1      | 8        | 7           | 17          | 6      | 22   | 17     | 1   |        | 87      |
| Pittsburg                           | 7   |        | 3   | 1      | 13       | 3           | 7           | 4      | 13   | 17     | 1   |        | 69      |
| Pontotoc                            | 2   |        | 8   | 1      | 9        | 1           | 16          |        | 19   |        |     |        | 56      |
| Pottawatomie                        | 1   | 2      | 4   | 2      | 17       | 7           | 11          | 6      | 12   | 10     | 1   |        | 73      |
| Pushmataha                          | 4   |        | 2   |        | 3        |             | 7           |        | 6    |        | 1   |        | 23      |
| Roger Mills                         |     |        | 1   |        |          |             |             |        | 7    |        |     |        | 8       |
| Rogers                              | 5   |        | 9   | 3      | 22       | 2           | 13          | 8      | 14   | 9      |     |        | 85      |
| Seminole                            | 3   |        | 6   | 1      | 9        |             | 6           | 2      | 12   | 1      | 1   | 1      | 42      |
| Sequoyah                            | 2   |        | 2   |        | 8        | 2           | 3           | 3      | 11   | 12     |     | 1      | 44      |
| Stephens                            | 4   |        | 2   | 2      | 3        | 6           | 7           | 1      | 8    | 8      |     |        | 41      |
| Texas                               | 4   |        | 4   |        |          | 1           | 3           | 5      | 4    | 6      |     | 1      | 28      |
| Tillman                             |     |        | 3   | 1      | 3        |             | 2           |        | 4    |        | 1   |        | 14      |
| Tulsa                               | 10  | 21     | 6   | 44     | 27       | 105         | 18          | 109    | 31   | 188    | 1   | 19     | 579     |
| Wagoner                             | 4   | 2      | 6   | 2      | 10       | 1           | 4           | 3      | 20   | 7      |     |        | 59      |
| Washington                          | 1   |        | 2   | 2      | 2        | 3           | 1           | 14     | 4    | 6      |     |        | 35      |
| Washita                             | 2   |        | 2   |        | 3        |             | 4           |        | 10   |        |     |        | 21      |
| Woods                               |     |        | 1   |        | 5        |             | 1           | 1      | 5    | 2      |     |        | 15      |
| Woodward                            | 1   |        |     |        | 4        | 2           | 2           |        | 9    | 7      |     |        | 25      |
|                                     | 194 | 65     | 266 | 132    | 608      | 333         | 492         | 452    | 871  | 863    | 43  | 60     | 4379    |
| Total Persons                       |     | 59     |     | 98     |          | 41          | 9           | 44     | 17   | '34    |     | 03     | 4379    |

OHP indicates crashes worked by the Oklahoma Highway Patrol. These crashes are generally on rural roads and highways. Police indicates crashes worked by agencies (police, sheriff, campus police, etc.) other than the Oklahoma Highway Patrol. These crashes are generally worked within municipalities.

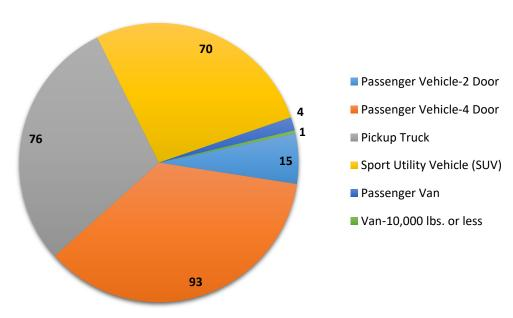


| Unrestrained Fatalities in Passenger Vehicles/Pickup Trucks Five-Year Trend |       |       |       |       |       |  |  |  |  |  |  |  |
|---|-------|-------|-------|-------|-------|--|--|--|--|--|--|--|
| 2017 2018 2019 2020 2021  |       |       |       |       |       |  |  |  |  |  |  |  |
| Total Fatalities with Known Restraint Use                                   | 403   | 412   | 407   | 414   | 495   |  |  |  |  |  |  |  |
| Total Number of Unrestrained Fatalities                                     | 231   | 202   | 208   | 227   | 259   |  |  |  |  |  |  |  |
| Unrestrained Fatalities as Percentage of Total                              | 57.3% | 49.0% | 51.1% | 54.8% | 52.3% |  |  |  |  |  |  |  |

# Unrestrained Fatalities as a Percentage of Fatalities with Known Restraint Use Five-Year Trend

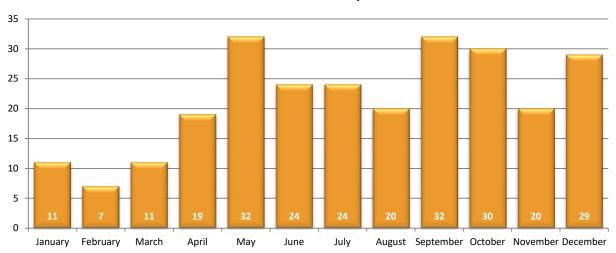


#### **Unrestrained Fatalities by Vehicle Type**

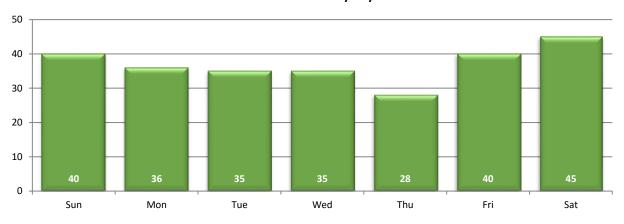




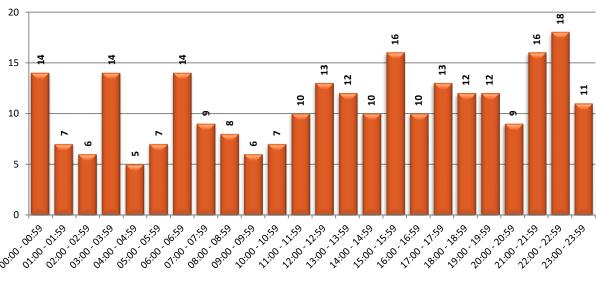
#### **Unrestrained Fatalities by Month**



#### **Unrestrained Fatalities by Day of Week**

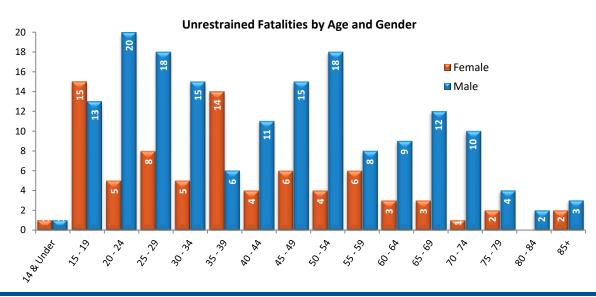


#### **Unrestrained Fatalities by Time of Day**

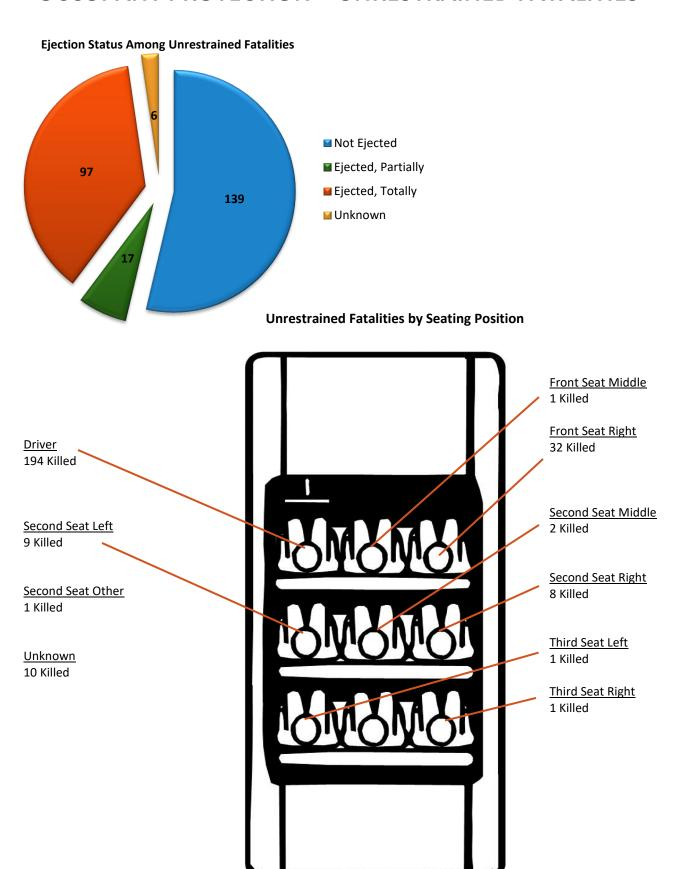




|                  | Unrestrained | Fatalities by A | ge, Gender, and | d Occupant Type |       |
|------------------|--------------|-----------------|-----------------|-----------------|-------|
|                  | Driv         | er              | Pass            | senger          |       |
| Age Group        | Female       | Male            | Female          | Male            | Total |
| 1                |              |                 | 1               | 1               | 2     |
| 3                |              |                 | 1               | 1               | 2     |
| 4                |              |                 | 1               |                 | 1     |
| 5                |              |                 |                 | 2               | 2     |
| 6                |              |                 | 1               |                 | 1     |
| 7                |              |                 | 1               | 1               | 2     |
| 9                |              |                 |                 | 1               | 1     |
| 10               |              |                 | 1               | 1               | 2     |
| 12               |              |                 |                 | 1               | 1     |
| 13               |              |                 | 1               |                 | 1     |
| 14               |              |                 | 1               | 1               | 2     |
| 15               |              |                 | 3               | 1               | 4     |
| 16               |              | 3               | 2               | 1               | 6     |
| 17               | 1            | 1               | 1               | 1               | 4     |
| 18               | 1            | 3               | 2               | 2               | 8     |
| 19               | 2            |                 | 3               | 1               | 6     |
| 20 - 24          | 3            | 17              | 2               | 3               | 25    |
| 25 - 29          | 7            | 16              | 1               | 2               | 26    |
| 30 - 34          | 3            | 12              | 2               | 3               | 20    |
| 35 - 39          | 13           | 6               | 1               |                 | 20    |
| 40 - 44          | 3            | 10              | 1               | 1               | 15    |
| 45 - 49          | 5            | 13              | 1               | 2               | 21    |
| 50 - 54          | 4            | 17              |                 | 1               | 22    |
| 55 - 59          | 4            | 8               | 2               |                 | 14    |
| 60 - 64          | 2            | 9               | 1               |                 | 12    |
| 65 - 69          | 3            | 9               |                 | 3               | 15    |
| 70 - 74          |              | 9               | 1               | 1               | 11    |
| 75 - 79          | 2            | 4               |                 |                 | 6     |
| 80 - 84          |              | 2               |                 |                 | 2     |
| 85+              |              | 2               | 2               | 1               | 5     |
|                  | 53           | 141             | 33              | 32              | 259   |
| Total Fatalities | 194          | 4               |                 | 65              | 259   |









|            |     |        |         |        |       | assenge<br>Child In |            |       |            |       |            |       |               |
|------------|-----|--------|---------|--------|-------|---------------------|------------|-------|------------|-------|------------|-------|---------------|
|            |     |        |         |        |       | Person Inju         |            |       |            |       |            |       |               |
|            | Fa  | ıtal   | Serious |        | Minor |                     | Possible   |       | None       |       | Unknown    |       | Total         |
| County     | ОНР | Police | OHP     | Police | OHP   | Police              | OHP Police |       | OHP Police |       | OHP Police |       | Total Persons |
| Adair      | 0   | . 000  | 0       | . 000  | 0     | . 000               | 2          | . 000 | 13         | . 000 | <u> </u>   | . 000 | 15            |
| Alfalfa    |     |        |         |        |       |                     |            |       | 5          |       |            |       | 5             |
| Atoka      |     |        |         |        |       | 1                   | 1          | 2     | 22         |       |            |       | 26            |
| Beaver     |     |        |         |        |       |                     | 1          |       | 8          |       |            |       | 9             |
| Beckham    |     |        |         |        |       |                     | 3          |       | 37         |       |            |       | 40            |
| Blaine     |     |        |         |        |       |                     | 3          |       | 11         |       |            |       | 11            |
| Bryan      |     |        |         |        | 8     | 2                   | 5          | 11    | 32         | 102   |            |       | 160           |
| Caddo      | 1   |        | 1       |        | 3     |                     | 7          | - 11  | 32         | 102   |            |       | 44            |
| Canadian   | _   |        | 1       |        | 2     | 10                  | 9          | 31    | 67         | 119   |            | 8     | 247           |
| Carter     | 1   |        | 3       |        | 3     | 3                   | 3          | 9     | 22         | 113   | 2          | U     | 46            |
| Cherokee   | 1   |        | 1       | 1      | 1     | , ,                 | 4          | ,     | 32         |       | 2          |       | 42            |
| Choctaw    | 1   |        | 1       |        | 3     |                     | 5          |       | 8          | 17    |            | 2     | 35            |
| Cimarron   |     |        |         |        | ,     |                     | 1          |       | 3          | 1,    |            |       | 4             |
| Cleveland  |     | 1      | 2       | 1      | 1     | 26                  | 8          | 84    | 94         | 127   |            | 4     | 348           |
| Coal       |     | 1      |         | 1      | 2     | 20                  |            | 04    | 8          | 127   |            | 7     | 10            |
| Comanche   |     | 1      |         |        | 2     | 3                   | 3          | 18    | 31         |       |            |       | 58            |
| Cotton     |     |        |         |        | 3     | 3                   | 5          | 10    | 4          |       |            |       | 12            |
| Craig      |     |        |         |        | 3     |                     |            | 1     | 22         |       |            |       | 23            |
| Creek      |     |        | 1       |        | 4     |                     | 20         | 15    | 53         |       |            |       | 93            |
| Custer     | 2   |        |         |        | -     | 2                   | 3          | 3     | 23         |       |            |       | 33            |
| Delaware   |     |        |         |        | 5     |                     |            | 1     | 33         |       |            |       | 39            |
| Dewey      |     |        |         |        |       |                     |            |       | 1          |       |            |       | 1             |
| Ellis      |     |        |         |        |       |                     |            |       | 4          |       |            |       | 4             |
| Garfield   |     |        |         |        |       | 3                   | 1          | 11    | 12         |       |            |       | 27            |
| Garvin     |     |        |         |        | 2     |                     | 5          |       | 53         |       |            |       | 60            |
| Grady      |     |        |         |        | 4     | 2                   | 1          | 4     | 37         |       |            |       | 48            |
| Grant      |     |        |         |        |       |                     |            |       | 7          |       |            |       | 7             |
| Greer      |     |        |         |        |       |                     | 2          |       | 9          |       |            |       | 11            |
| Harmon     |     |        |         |        |       |                     |            |       | 1          |       |            |       | 1             |
| Harper     |     |        |         |        |       |                     |            |       | 5          |       |            |       | 5             |
| Haskell    |     |        |         |        |       |                     | 3          |       | 7          |       |            |       | 10            |
| Hughes     |     |        |         |        | 2     |                     | 3          |       | 8          |       |            |       | 13            |
| Jackson    |     |        |         |        |       |                     | 2          | 3     | 15         |       |            |       | 20            |
| Jefferson  |     |        |         |        |       |                     |            |       | 1          |       |            |       | 1             |
| Johnston   |     |        |         |        |       |                     |            |       | 7          |       |            |       | 7             |
| Kay        |     |        | 1       |        | 4     | 4                   | 6          | 3     | 22         |       |            |       | 40            |
| Kingfisher | 2   |        | _       |        | 1     |                     | 3          |       | 9          |       |            |       | 15            |
| Kiowa      |     |        |         |        | -     |                     |            |       | 9          |       |            |       | 9             |
| Latimer    |     |        |         |        | 1     |                     |            |       | ,          |       |            |       | 1             |
| LeFlore    | 1   |        |         |        | 3     | 4                   | 10         | 15    | 44         | 1     | 1          |       | 79            |
| Lincoln    | 1   |        |         |        | 1     | -                   | 5          | 13    | 49         | 1     |            |       | 56            |
| Logan      |     |        |         |        | 5     |                     | 1          | 2     | 49         |       |            | 2     | 54            |
| Logan      |     |        |         |        | 1     |                     | 7          |       | 44         |       |            |       | 52            |
| McClain    |     |        | 2       |        | 4     |                     | 6          | 3     | 78         |       |            |       | 93            |
| McCurtain  |     |        |         |        | 5     | 1                   | 8          | 3     | 54         |       |            |       | 68            |

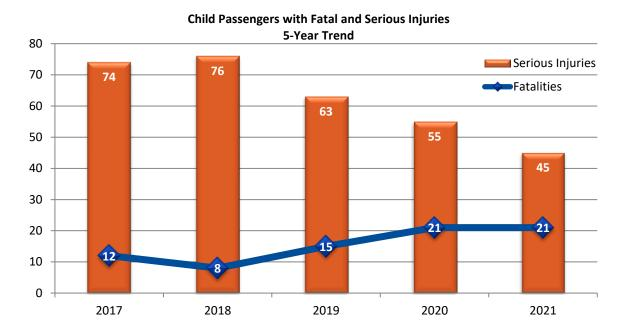


|               | All Child Passengers in Crashes* County & Child Injury Severity |        |     |        |     |             |     |        |      |        |      |        |         |  |
|---------------|---|--------|-----|--------|-----|-------------|-----|--------|------|--------|------|--------|---------|--|
|               |   |        |     |        |     | Person Inju |     |        |      |        |      |        |         |  |
|               | Fa  | ital   | Ser | ious   | Mi  | nor         | Pos | sible  | None |        | Unkı | nown   | Total   |  |
| County        | OHP   | Police | OHP | Police | OHP | Police      | OHP | Police | OHP  | Police | OHP  | Police | Persons |  |
| McIntosh      | 1   |        |     |        |     |             | 5   |        | 28   |        |      |        | 34      |  |
| Major         |   |        |     |        | 1   |             |     |        | 5    |        |      |        | 6       |  |
| Marshall      |   |        |     |        |     |             | 1   |        | 11   |        |      |        | 12      |  |
| Mayes         |   |        |     |        | 6   |             | 11  | 1      | 46   |        |      |        | 64      |  |
| Murray        |   |        |     |        |     |             | 2   |        | 18   |        |      |        | 20      |  |
| Muskogee      |   |        | 1   |        | 3   | 2           | 10  | 14     | 20   |        |      |        | 50      |  |
| Noble         |   |        | 1   |        |     |             | 3   |        | 22   |        |      |        | 26      |  |
| Nowata        |   |        |     |        | 1   |             |     | 1      | 14   |        |      |        | 16      |  |
| Okfuskee      |   |        |     |        | 1   |             | 1   |        | 18   |        |      |        | 20      |  |
| Oklahoma      |   |        | 4   | 8      | 19  | 82          | 72  | 272    | 710  | 1967   | 4    | 72     | 3210    |  |
| Okmulgee      |   |        | 1   |        | 2   |             | 8   |        | 32   |        |      |        | 43      |  |
| Osage         |   |        |     |        | 2   |             | 1   | 2      | 28   | 4      |      |        | 37      |  |
| Ottawa        | 4   |        | 2   |        | 7   | 1           | 4   | 3      | 25   |        |      |        | 46      |  |
| Pawnee        |   |        | 1   |        | 3   |             | 2   |        | 21   |        |      |        | 27      |  |
| Payne         | 3   |        | 1   | 1      | 4   | 1           | 8   | 9      | 32   |        | 2    |        | 61      |  |
| Pittsburg     | 1   |        | 1   |        |     | 4           | 10  | 3      | 54   |        |      |        | 73      |  |
| Pontotoc      |   |        | 2   |        | 2   |             | 8   |        | 44   |        |      |        | 56      |  |
| Pottawatomie  |   |        |     |        | 2   | 1           | 7   | 9      | 63   |        |      |        | 82      |  |
| Pushmataha    |   |        |     |        |     |             | 1   |        | 19   |        |      |        | 20      |  |
| Roger Mills   |   |        |     |        |     |             |     |        | 1    |        |      |        | 1       |  |
| Rogers        |   |        | 1   |        | 10  | 4           | 10  | 6      | 68   |        |      |        | 99      |  |
| Seminole      |   |        | 2   |        | 2   |             | 2   |        | 28   |        |      |        | 34      |  |
| Sequoyah      | 1   |        |     |        | 3   |             | 9   | 6      | 88   |        |      |        | 107     |  |
| Stephens      |   |        |     |        | 3   | 2           | 2   | 6      | 10   |        |      |        | 23      |  |
| Texas         |   |        |     |        |     |             |     | 3      | 6    | 1      |      |        | 10      |  |
| Tillman       |   |        |     |        |     |             |     |        | 14   |        |      |        | 14      |  |
| Tulsa         |   |        |     | 4      | 8   | 86          | 35  | 226    | 183  | 1273   | 2    | 35     | 1852    |  |
| Wagoner       |   |        |     |        | 6   | 2           | 9   | 7      | 53   |        | 1    |        | 78      |  |
| Washington    |   |        |     | 1      |     |             |     | 2      | 14   |        |      |        | 17      |  |
| Washita       |   |        |     |        | 1   |             |     |        | 15   |        |      |        | 16      |  |
| Woods         |   |        |     |        |     |             |     | 1      | 2    |        |      |        | 3       |  |
| Woodward      | 1   |        |     |        | 2   |             |     | 6      | 10   | 51     |      |        | 70      |  |
|               | 19  | 2      | 29  | 16     | 158 | 246         | 364 | 794    | 2782 | 3662   | 14   | 123    | 8209    |  |
| Total Persons | 2   | 21     | 4   | 15     | 4   | 04          | 11  | .58    | 64   | 44     | 1    | 37     | 8209    |  |

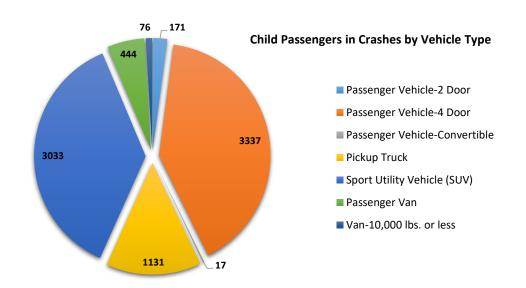
OHP indicates crashes worked by the Oklahoma Highway Patrol. These crashes are generally on rural roads and highways. Police indicates crashes worked by agencies (police, sheriff, campus police, etc.) other than the Oklahoma Highway Patrol. These crashes are generally worked within municipalities.



<sup>\*</sup> Child passengers include those children from age 0-12 years who were occupants of a passenger vehicle (car, van, or SUV), or a pickup truck.

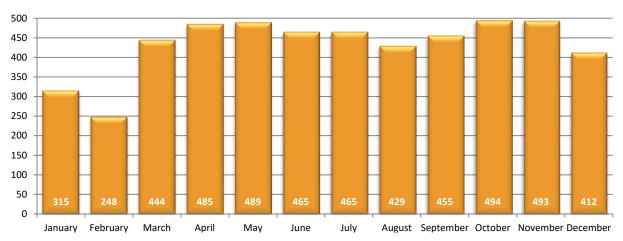


| All Child Passengers in Crashes  Vehicle Type & Child Injury Severity |       |                       |       |          |      |         |       |  |  |  |  |  |  |
|---|-------|-----------------------|-------|----------|------|---------|-------|--|--|--|--|--|--|
|   |       | Child Injury Severity |       |          |      |         |       |  |  |  |  |  |  |
| Vehicle Type  | Fatal | Serious               | Minor | Possible | None | Unknown | Total |  |  |  |  |  |  |
| Passenger Vehicle – 2 Door  | 2     | 2                     | 18    | 27       | 117  | 5       | 171   |  |  |  |  |  |  |
| Passenger Vehicle – 4 Door  | 12    | 16                    | 163   | 482      | 2578 | 86      | 3337  |  |  |  |  |  |  |
| Passenger Vehicle – Convertible                                       |       |                       | 1     | 3        | 13   |         | 17    |  |  |  |  |  |  |
| Pickup Truck  | 1     | 5                     | 57    | 137      | 917  | 14      | 1131  |  |  |  |  |  |  |
| Sport Utility Vehicle (SUV)   | 6     | 19                    | 134   | 435      | 2409 | 30      | 3033  |  |  |  |  |  |  |
| Passenger Van   |       | 3                     | 24    | 71       | 344  | 2       | 444   |  |  |  |  |  |  |
| Van – 10,000 lbs. or less   |       |                       | 7     | 3        | 66   |         | 76    |  |  |  |  |  |  |
| Total   | 21    | 45                    | 404   | 1158     | 6444 | 137     | 8209  |  |  |  |  |  |  |

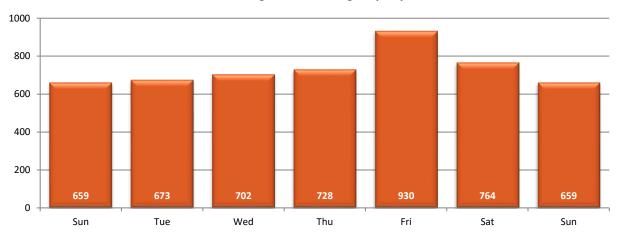




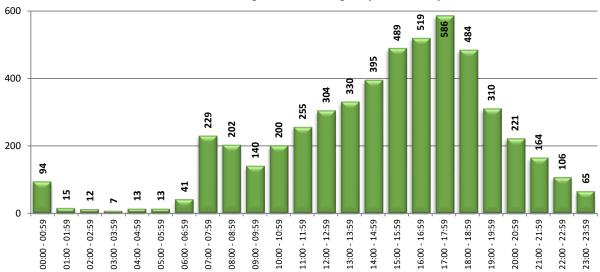
#### Crashes Involving a Child Passenger by Month



#### Crashes Involving a Child Passenger by Day of Week



#### Crashes Involving a Child Passenger by Time of Day





|           | Child Passenger Fatalities Child Age & Restraint Use |                  |         |       |   |   |    |  |  |  |  |  |  |
|-----------|--|------------------|---------|-------|---|---|----|--|--|--|--|--|--|
|           |  |                  |         |       |   |   |    |  |  |  |  |  |  |
| Child Age | None Used  | Lap Belt<br>Only | Unknown | Total |   |   |    |  |  |  |  |  |  |
| 1         | 2  |                  |         |       |   |   | 2  |  |  |  |  |  |  |
| 2         |  |                  |         |       |   |   | 0  |  |  |  |  |  |  |
| 3         | 2  |                  |         |       |   |   | 2  |  |  |  |  |  |  |
| 4         | 1  |                  |         |       | 1 |   | 2  |  |  |  |  |  |  |
| 5         | 2  |                  |         |       |   |   | 2  |  |  |  |  |  |  |
| 6         | 1  |                  |         |       | 1 |   | 2  |  |  |  |  |  |  |
| 7         | 2  |                  |         |       | 1 | 1 | 4  |  |  |  |  |  |  |
| 8         |  |                  |         |       |   |   | 0  |  |  |  |  |  |  |
| 9         | 1  |                  |         |       |   |   | 1  |  |  |  |  |  |  |
| 10        | 2  | 1                |         |       |   |   | 3  |  |  |  |  |  |  |
| 11        |  |                  | 2       | _     |   |   | 2  |  |  |  |  |  |  |
| 12        | 1  |                  |         |       |   |   | 1  |  |  |  |  |  |  |
| Total     | 14   | 1                | 2       | 0     | 3 | 1 | 21 |  |  |  |  |  |  |

| Unrestrained Child Passenger Fatalities in Passenger Vehicles/Pickup Trucks<br>Five-Year Trend |       |       |       |       |       |  |  |  |  |  |  |  |
|--|-------|-------|-------|-------|-------|--|--|--|--|--|--|--|
| 2017 2018 2019 2020 2021   |       |       |       |       |       |  |  |  |  |  |  |  |
| Total Child Passenger Fatalities   | 12    | 8     | 15    | 21    | 21    |  |  |  |  |  |  |  |
| Unrestrained Child Passenger Fatalities  | 7     | 2     | 3     | 7     | 14    |  |  |  |  |  |  |  |
| Unrestrained Child Passenger Fatalities as Percentage of Total                                 | 58.3% | 25.0% | 20.0% | 33.3% | 66.7% |  |  |  |  |  |  |  |

# Unrestrained Child Passenger Fatalities as a Percentage of All Child Passenger Fatalities Five-Year Trend

