OKLAHOMA COVID-19 WEEKLY REPORT

Weekly Epidemiology and Surveillance Report April 23 – 29, 2023



PURPOSE To provide up-to-date weekly epidemiological data on COVID-19 in Oklahoma.

WEEKLY SUMMARY FOR APRIL 23 – 29, 2023

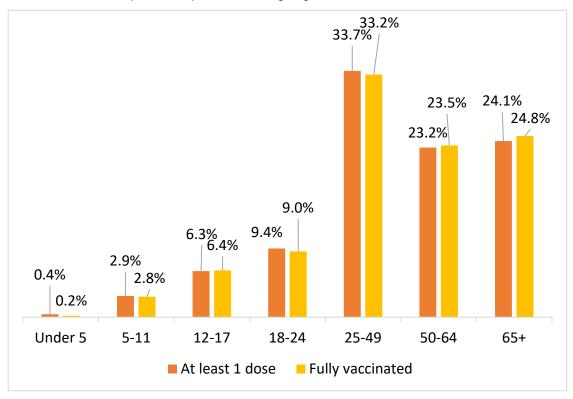
Cases ¹	
Previously Reported Cases	1,305,398
New Cases week of April 23 – 29, 2023	725
Total Cumulative Cases	1,306,350
Deaths	
Previously Reported Deaths	16,119
Newly Reported Deaths	38
Total Deaths	16,157

^{1.} Weekly case total is based on the number of cases with a symptom onset/specimen collection date in the given time frame. The cumulative total includes new cases as well as older cases identified as a result of delayed reported.

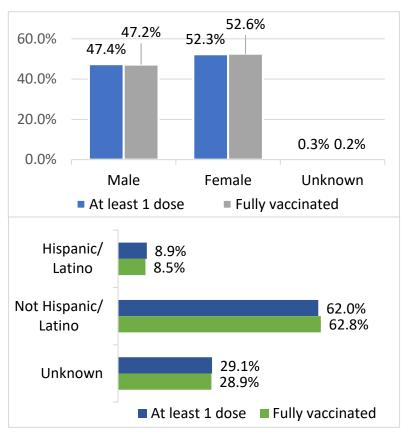
COVID- 19 VACCINE DATA BY TOTAL AND KEY METRICS

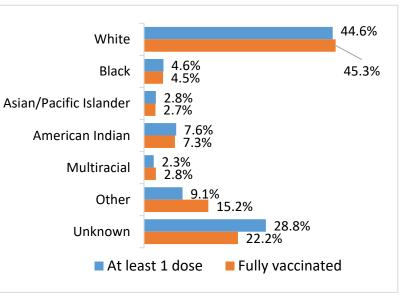
	Total Number
Doses Administered	6,752,460
At least 1 dose ¹	2,957,861
Fully vaccinated ²	2,396,612

- 1. Refers to eligible individuals receiving Pfizer and Moderna COVID-19 vaccines and/or receiving single shot of J&J/Janssen Vaccine.
- 2. Refers to eligible individuals (ages 5 years+) fully vaccinated after receiving either Pfizer and/or Moderna COVID-19 vaccines (both doses) and/or receiving single shot of J&J/Janssen Vaccine.



Data Source: CDC COVID Data Tracker - Tiberius Database. Data as of: March 29. Posted: March 30, 2023

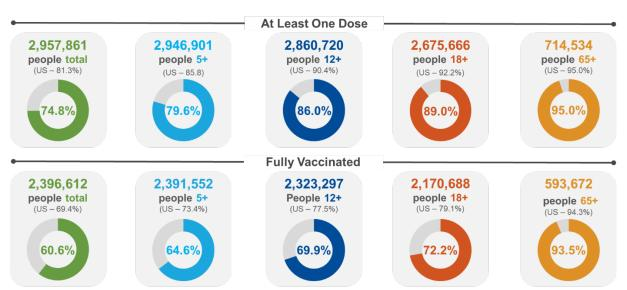




COVID-19 VACCINATIONS IN OKLAHOMA - FEDERAL AND STATE, AS OF MARCH 30, 2023

	Count*	Adult Rate per 100K
Total Doses Administered	6,752,460	205,968

^{*}Includes state and federal administered doses.



Percent of 5+ Population with At Least 1 Dose-Oklahoma Counties

County	At Least 1 Dose (%)	County	At Least 1 Dose (%)	County	At Least 1 Dose (%)	County	At Least 1 Dose (%)	County	At Least 1 Dose (%)
Adair	60.9%	Cotton	64.5%	Jackson	70.4%	McIntosh	67.6%	Roger Mills	45.5%
Alfalfa	55.7%	Craig	73.3%	Jefferson	54.5%	Murray	57.5%	Rogers	61.1%
Atoka	45.8%	Creek	56.5%	Johnston	56.6%	Muskogee	73.5%	Seminole	69.9%
Beaver	42.8%	Custer	63.2%	Kay	57.5%	Noble	80.8%	Sequoyah	59.7%
Beckham	52.6%	Delaware	59.6%	Kingfisher	60.5%	Nowata	63.8%	Stephens	63.2%
Blaine	60.0%	Dewey	31.6%	Kiowa	65.5%	Okfuskee	58.2%	Texas	63.6%
Bryan	58.2%	Ellis	43.6%	Latimer	43.5%	Oklahoma	93.6%	Tillman	64.9%
Caddo	84.7%	Garfield	66.7%	LeFlore	51.6%	Okmulgee	54.3%	Tulsa	86.1%
Canadian	81.2%	Garvin	60.4%	Lincoln	53.3%	Osage	46.3%	Wagoner	62.8%
Carter	61.0%	Grady	51.6%	Logan	46.8%	Ottawa	53.6%	Washington	63.4%
Cherokee	73.3%	Grant	53.9%	Love	58.1%	Pawnee	64.5%	Washita	51.0%
Choctaw	46.7%	Greer	45.8%	Major	61.5%	Payne	66.0%	Woods	54.0%
Cimarron	45.3%	Harmon	63.7%	Marshall	61.9%	Pittsburg	59.6%	Woodward	48.3%
Cleveland	79.5%	Harper	55.3%	Mayes	59.4%	Pontotoc	70.1%		
Coal	52.5%	Haskell	53.2%	McClain	64.0%	Pottawatomie	68.9%		
Comanche	85.2%	Hughes	59.9%	McCurtain	48.6%	Pushmataha	44.9%		

Data Source: CDC COVID Data Tracker - COVID-19 Vaccinations in the United States. Data as of: March 29, 2023. Posted: March 30, 2023.

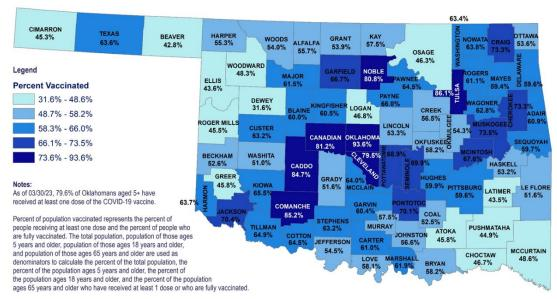
STATE ADMINISTERED COVID- 19 VACCINATION DEMOGRAPHICS

		Total Population	People who received at least 1 dose	People who are fully vaccinated
Oklahoma		3,980,783	2,957,861 (74.3%)	2,396,612 (60.2%)
Gender				
	Male	1,971,181 (49.5%)	1,400,761 (71.1%)	1,131,576 (57.4%)
	Female	2,009,602 (50.5%)	1,547,105 (77.0%)	1,259,489 (62.7%)
	Unknown	,	9,995	5,547
Age group				
	Under 5	253,516 (6.4%)	12,400 (4.9%)	5,060 (2.0%)
	5-11	376,571 (9.5%)	86,057 (22.9%)	68,255 (18.1%)
	12-17	323,433 (8.1%)	184,968 (57.2%)	152,609 (47.2%)
	18-24	381,974 (9.6%)	277,764 (72.7%)	216,840 (56.8%)
	25-49	1,279,215 (32.1%)	995,959 (77.9%)	795,838 (62.2%)
	50-64	712,915 (17.9%)	686,427 (96.3%)	564,338 (79.2%)
	65+	653,159 (16.4%)	714,286 (91.4%)	593,672 (90.9%)
Race				
	White	3,063,684 (77.0%)	1,320,215 (43.1%)	1,086,016 (35.4%)
	Black	361,521 (9.1%)	135,885 (37.6%)	108,644 (30.1%)
	Asian/PI	115,635 (2.9%)	84,112 (72.7%)	65,020 (56.2%)
	American Indian	439,943 (11.1%)	226,098 (51.4%)	174,163 (39.6%)
	Multiracial	-	68,090	67,166
	Other	-	270,230	363,099
	Unknown	-	853,231	532,504
Ethnicity				
_	Hispanic or Latino	452,487 (11.4%)	262,810 (58.1%)	204,079 (45.1%)
	Not Hispanic or Latino	3,528,296 (88.6%)	1,834,400 (52.0%)	1,501,009 (42.5%)
	Unknown	-	860,651	691,524


Note: Fully vaccinated refers to eligible individuals completing series after receiving either Pfizer and/or Moderna COVID-19 vaccines (both doses) and/or receiving single shot of J&J/Janssen Vaccine.

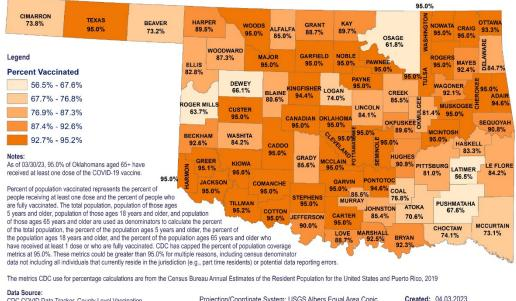
Data Source: 1. Vintage 2020 bridged-race postcensal population estimates files contain estimates of the resident population of the United States as of April 1, 2010 - July 1, 2020 (based on the 2010 census). Released by the National Center for Health Statistics (NCHS) 2. CDC COVID Data Tracker – Tiberius Database. Data as of: March 29. Posted: March 30, 2023

OKLAHOMA COVID-19 AT LEAST 1 DOSE COUNTY LEVEL VACCINE ADMINISTRATION FOR AGES 5+ AND 65+



The metrics CDC use for percentage calculations are from the Census Bureau Annual Estimates of the Resident Population for the United States and Puerto Rico, 2019

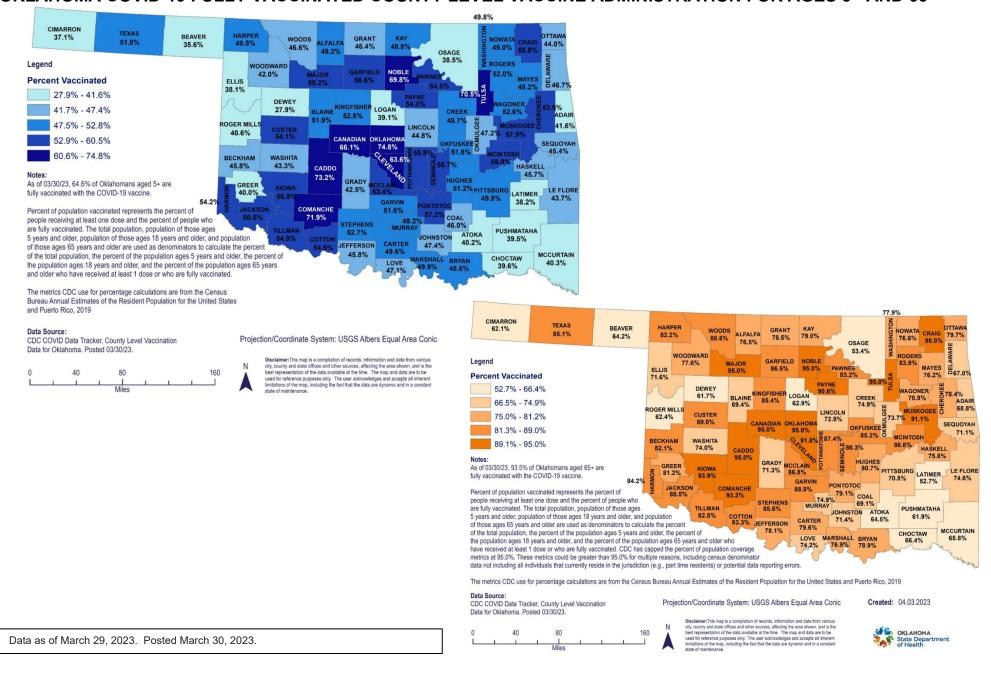






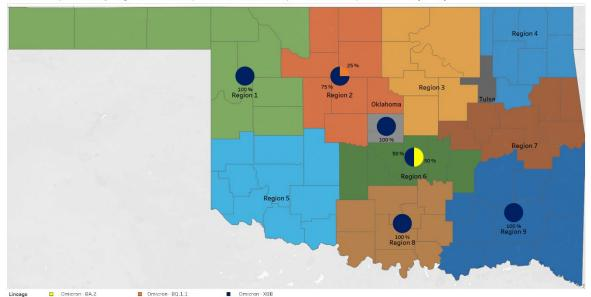
Data as of March 29, 2023. Posted as of March 30, 2023.

OKLAHOMA COVID-19 FULLY VACCINATED COUNTY LEVEL VACCINE ADMINISTRATION FOR AGES 5+ AND 65+



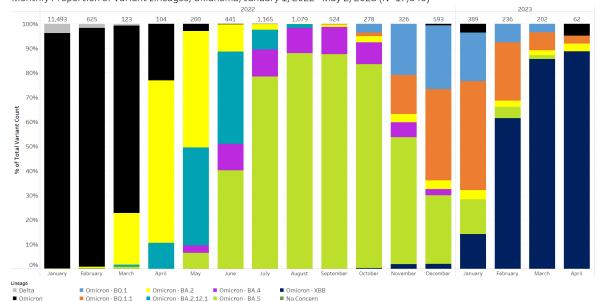
COVID-19 VARIANT STRAINS SEQUENCED*

Variant Proportions by Region, Dates of Specimen Collection: April 12, 2023 - April 21, 2023, (N=20):



^{*}Results for sequenced specimens collected between 4/12-4/21 were available at the time of this report for Region 3, 4, 5, 7 and Tulsa.



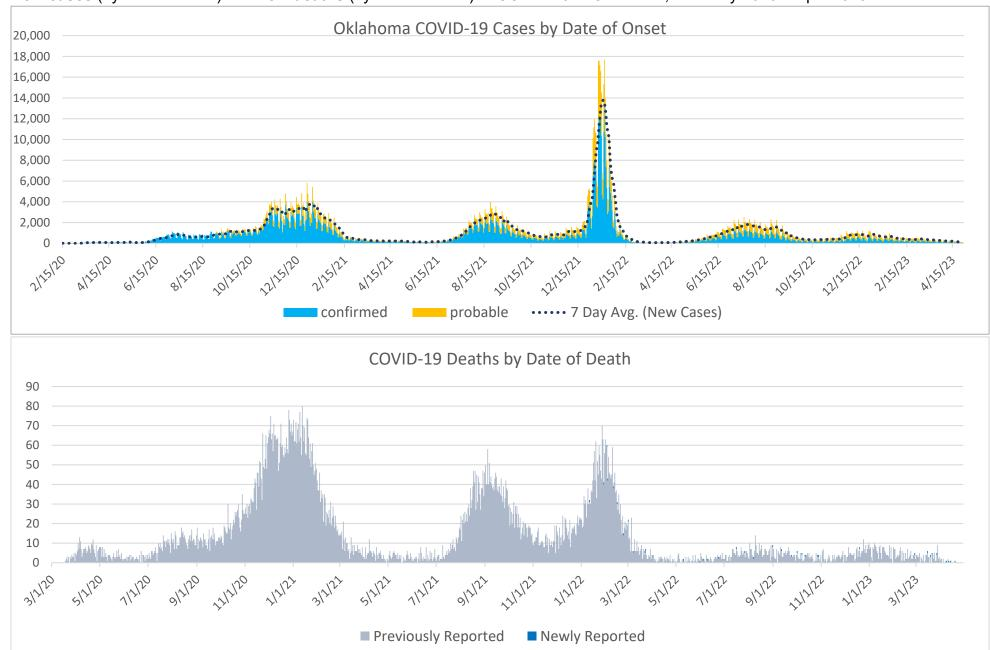


Note: Data presented represent samples sequenced by the Oklahoma Public Health Lab (PHL) or other Reference Labs that reported the results to the OSDH. The PHL sequences all samples which are received and that meet necessary sample collection and specimen quality requirements. As additional samples are sequenced, these percentages may change.

Note: Given the increase in the incidence and concern of impact surrounding the XBB subvariant of Omicron, we have separated out this particular subvariant.

CASES AND DEATHS

New cases (by date of onset) and new deaths (by date of death) of COVID-19 in Oklahoma, February 2020 – April 2023



Please note the different axes for new cases (top—from 0 to 20,000 for new cases) and new deaths (bottom—from 0 to 90 for new deaths).

DEMOGRAPHIC INFORMATION FOR 2023 CASES AS OF MAY 3, 2023

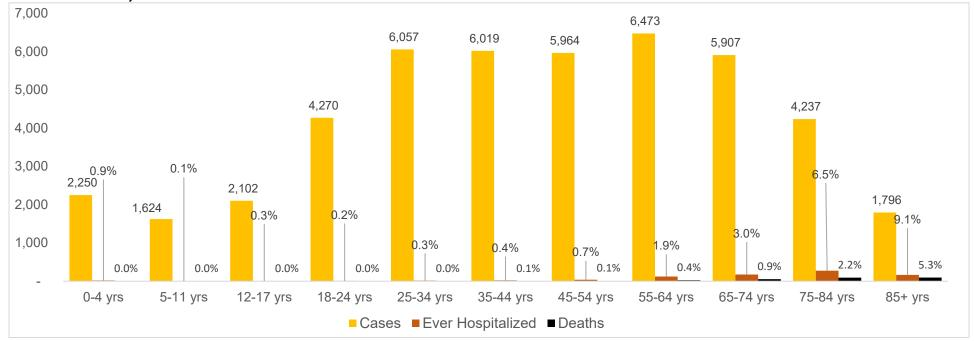
	Case			aths	2023	2023	
	count				Incidence Rate ²	Mortality Rate ²	
Oklahoma	46,7	14	2	278	1,173.5	7.0	
Gender							
Male	18,927	(40.5)	137	(49.3)	960.2	7.0	
Female	27,625	(59.1)	140	(50.4)	1,374.7	7.0	
Unknown	162	(0.3)	1	(0.4)			
Age group							
Under 1- 4	2,250	(4.8)	0	(0.0)	887.5	0.0	
5-11	1,624	(3.5)	0	(0.0)	431.3	0.0	
12-17	2,102	(4.5)	0	(0.0)	649.9	0.0	
18-24	4,270	(9.1)	0	(0.0)	1,117.9	0.0	
25-34	6,057	(13.0)	0	(0.0)	1,111.3	0.0	
35-44	6,019	(12.9)	4	(1.4)	1,189.6	0.8	
45-54	5,964	(12.8)	7	(2.5)	1,321.9	1.6	
55-64	6,473	(13.9)	24	(8.6)	1,321.1	4.9	
65-74	5,907	(12.6)	53	(19.1)	1,552.2	13.9	
75-84	4,237	(9.1)	94	(33.8)	2,144.0	47.6	
85+	1,796	(3.8)	96	(34.5)	2,395.1	128.0	
Unknown	15	(0.0)	0	(0.0)			
Race		•					
American Indian or Alaska Native	7,202	(15.4)	19	(6.8)	1,884.6	5.0	
Asian or Pacific Islander	699	(1.5)	2	(0.7)	664.3	1.9	
Black or African American	2,885	(6.2)	10	(3.6)	930.0	3.2	
At Least 2 or More Races	1,775	(3.8)	6	(2.2)	689.6	2.3	
White	26,637	(57.0)	222	(79.9)	910.4	7.6	
Unknown/Other	7,516	(16.1)	19	(6.8)			
Ethnicity	•	. ,		· · ·			
Hispanic or Latino	2,911	(6.2)	8	(2.9)	643.3	1.8	
Not Hispanic or Latino	29,571	(63.3)	188	(67.6)	838.1	5.3	
Unknown/Other/Missing	14,232	(30.5)	82	(29.5)			

^{1.} Percentages may not add up to 100 due to rounding. 2. Rate per 100,000 population based on 2020 Census Population data.

NEW CASES FOR WEEK OF APRIL 23 – 29, AND HOSPITALIZATIONS AND DEATHS OCCURRING IN THE PAST 90 DAYS

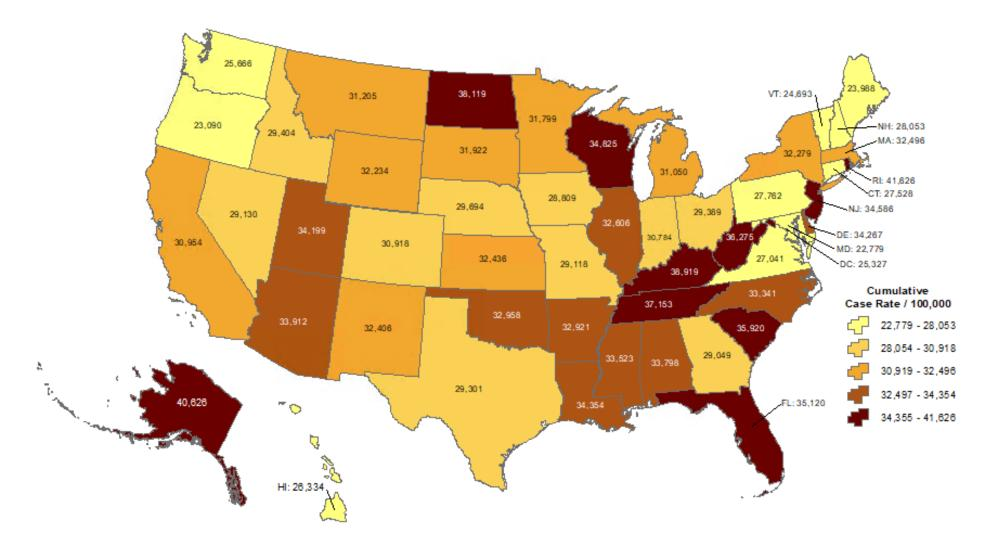
Age group	New Cases (%)	Hospitalizations Admitted in the Past 90 Days (%)	Deaths Occurring in the Past 90 Days (%)
Under 1- 4	43 (5.9%)	10 (1.8%)	0 (0.0%)
5-11	24 (3.3%)	0 (0.0%)	0 (0.0%)
12-17	38 (5.2%)	3 (0.6%)	0 (0.0%)
18-24	59 (8.1%)	6 (1.1%)	0 (0.0%)
25-34	95 (13.1%)	12 (2.2%)	0 (0.0%)
35-44	85 (11.7%)	15 (2.8%)	3 (1.3%)
45-54	93 (12.8%)	25 (4.6%)	7 (3.1%)
55-64	97 (13.4%)	80 (14.8%)	15 (6.7%)
65-74	83 (11.4%)	116 (21.4%)	47 (21.0%)
75-84	80 (11.0%)	172 (31.8%)	77 (34.4%)
85+	28 (3.9%)	102 (18.9%)	75 (33.5%)
Unknown	0 (0.0%)	0 (0.0%)	0 (0.0%)

2023 CASES, PERCENT HOSPITALIZED AND DEATHS BY AGE GROUP



OKLAHOMA IN COMPARISON Cumulative incidence of reported COVID-19 cases

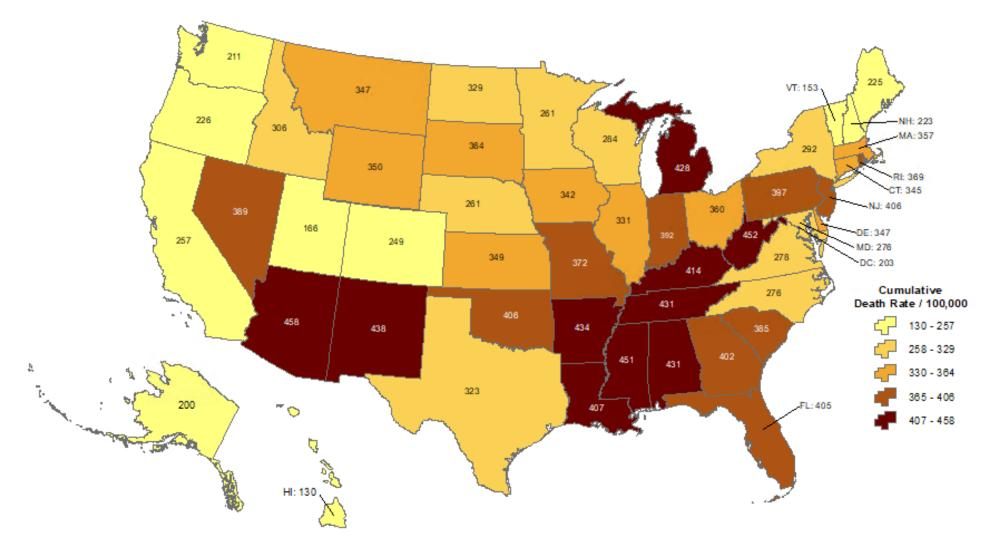
Oklahoma ranks 18 (out of all States and DC) in the cumulative incidence (per 100,000 persons) of reported COVID-19 cases in the US.



Data from CDC. Available at https://www.cdc.gov/covid-data-tracker/index.html Data as of May 2, 2023.

Cumulative death rate of reported COVID-19 cases

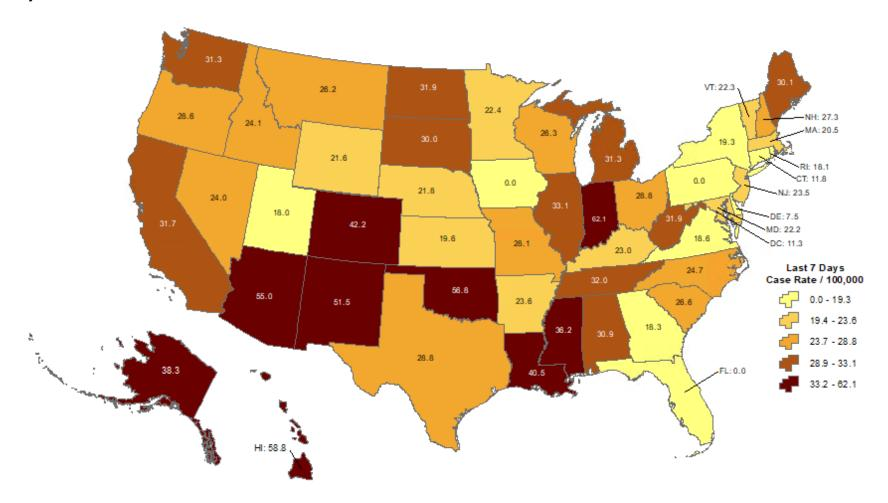
Oklahoma ranks 12 (out of all States and DC) in the cumulative death rate (per 100,000 persons) of reported COVID-19 cases in the US.



Data from CDC. Available at https://www.cdc.gov/covid-data-tracker/index.html Data as of May 2, 2023.

Cumulative incidence of reported COVID-19 cases in last 7 days

Oklahoma ranks 3 (out of all States and DC) in the cumulative incidence (per 100,000 persons) of reported COVID-19 cases in the last 7 days.

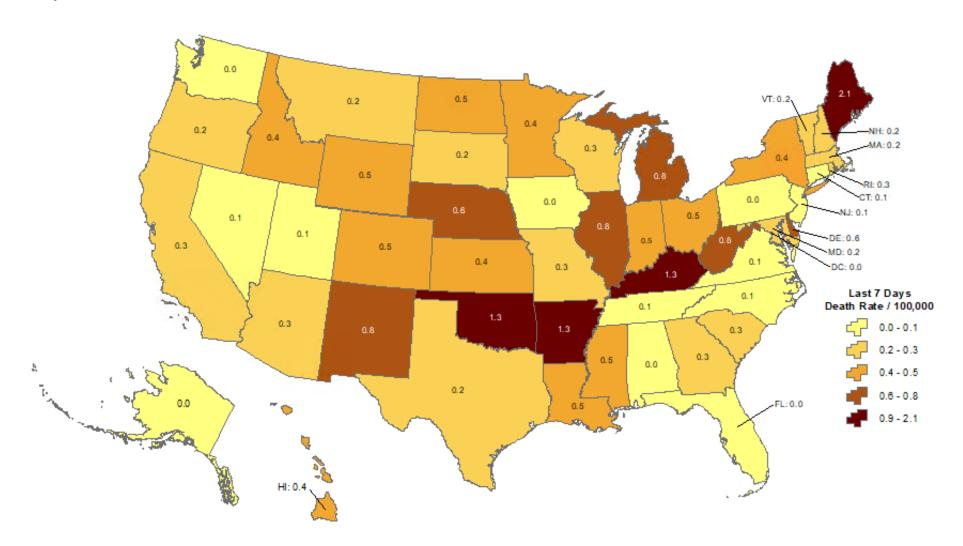


Data from CDC. Available at https://www.cdc.gov/covid-data-tracker/index.html Data as of May 2, 2023.

NOTE: Totals per 100,000 people in the last 7 days are calculated as the 7-day moving average of new cases or deaths (May 2, 2023 + 6 preceding days divided by 7) per 100,000 people using the U.S. Census Bureau, 2019.

Cumulative death rate of reported COVID-19 cases in last 7 days

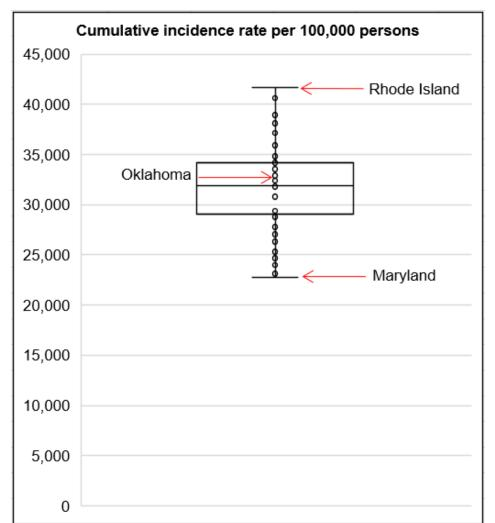
Oklahoma ranks 2 (out of all States and DC) in the cumulative death rate (per 100,000 persons) of reported COVID-19 cases in the last 7 days.

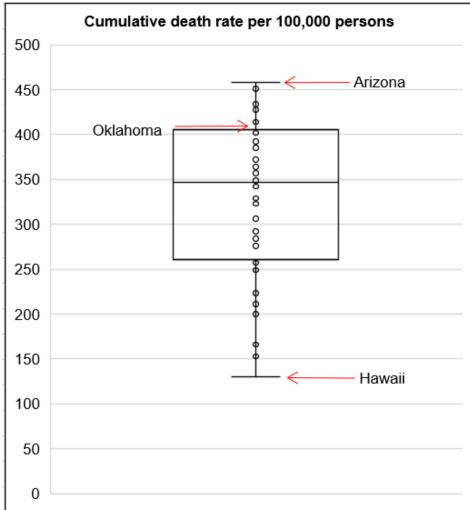


Data from CDC. Available at https://www.cdc.gov/covid-data-tracker/index.html: Data as of May 2, 2023.

NOTE: Totals per 100,000 people in the last 7 days are calculated as the 7-day moving average of new cases or deaths (May 2, 2023 + 6 preceding days divided by 7) per 100,000 people using the U.S. Census Bureau, 2019.

Cumulative incidence and cumulative death rate of reported COVID-19 cases





Interpretation: Oklahoma's cumulative incidence rate is between the 50th and 75th percentile and the cumulative death rate is near the 75th percentile of the US.

OKLAHOMA EXCESS DEATH ANALYSIS*

- + indicates observed count above threshold
- Predicted number of deaths from all causes
- average expected number of deaths
- upper bound threshold for excess deaths

Weekly number of deaths (from all causes)

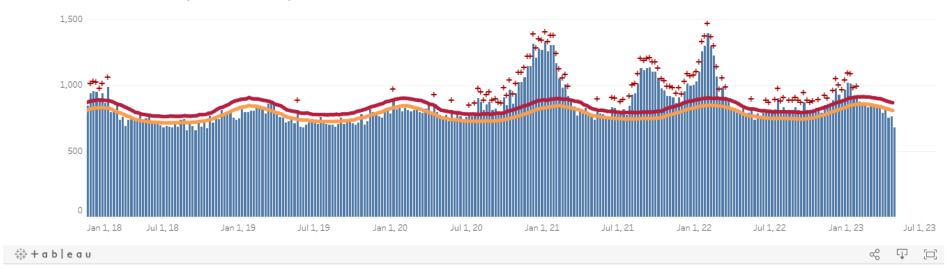


Figure notes: Contains data up to the week-ending date of April 22, 2023. Data in recent weeks are incomplete. Only 60% of the death records are submitted to NCHS within 10 days of the date of death, and completeness varies by jurisdiction.

Source: CDC, National Center for Health Statistics, https://www.cdc.gov/nchs/nvss/vsrr/covid19/excess_deaths.htm#dashboard, accessed May 3, 2023.

COVID-19 LONG TERM CARE FACILITY CASES, Week Ending 4/16/23

Provider Name	County	Current Census	Resident Cases	Staff Cases
ACCEL AT CRYSTAL PARK	Oklahoma	52	0	1
ADA CARE CENTER	Pontotoc	49*	0*	0*
AMBASSADOR MANOR NURSING CENTER	Tulsa	118	0	0
ANADARKO NURSING & REHAB	Caddo	72	0	0
ANTLERS MANOR	Pushmataha	36	0	0
ARBOR VILLAGE	Creek	75	0	0
ARTESIAN HOME	Murray	44	0	0
ASCENSION LIVING VIA CHRISTI VILLAGE PONCA CITY	Kay	49	0	0
ASPEN HEALTH AND REHAB	Tulsa	92	0	0
ATOKA MANOR	Atoka	37	0	0
AYERS NURSING HOME	Kiowa	*	0*	0*
BALLARD NURSING CENTER	Pontotoc	52	0	0
BAPTIST VILLAGE OF OKLAHOMA CITY	Oklahoma	91	7	2
BAPTIST VILLAGE OF OWASSO	Tulsa	64	1	1
BARNSDALL NURSING HOME	Osage	27*	0*	0*
BARTLESVILLE HEALTH AND REHABILITATION COMMUNITY	Washington	64	0	0
BEACON RIDGE	Creek	55*	0*	0*
BEADLES NURSING HOME	Woods	44	0	0
BEARE MANOR	Pittsburg	42	0	0
BEAVER COUNTY NURSING HOME	Beaver	36*	0*	0*
BELL AVENUE NURSING CENTER	Beckham	43	0	0
BELLEVUE HEALTH & REHABILITATION CENTER	Oklahoma	150	0	0
BETTY ANN NURSING CENTER	Delaware	52	4	1
BINGER NURSING AND REHABILITATION	Caddo	35	0	0
BLUE RIVER HEALTHCARE, INC	Johnston	44	0	0
BOYCE MANOR NURSING HOME	Hughes	46	0	0
BRADFORD VILLAGE HEALTHCARE CENTER	Oklahoma	90	0	0
BRENTWOOD EXTENDED CARE & REHAB	Muskogee	45	0	0
BROADWAY LIVING CENTER	Cleveland	84	0	0
BROADWAY MANOR NURSING HOME	Muskogee	71	0	0
BROKEN ARROW NURSING HOME, INC	Tulsa	65	0	0
BROKEN BOW NURSING HOME	McCurtain	52	0	0
BROOKSIDE NURSING CENTER	Marshall	44	0	0
BROOKWOOD SKILLED NURSING AND THERAPY	Oklahoma	104	0	0
BURFORD MANOR	Murray	50	0	0
CALERA MANOR	Bryan	72	0	0
CALLAWAY NURSING HOME	Murray	51	0	0

Provider Name	County	Current Census	Resident Cases	Staff Cases
CAPITOL HILL SKILLED NURSING AND THERAPY	Oklahoma	50	0	0
CARNEGIE NURSING HOME, INC.	Caddo	29	0	0
CEARU MEDICAL RESORT	Tulsa	76	2	0
CEDAR CREST MANOR	Comanche	62	0	0
CEDARCREST CARE CENTER	Tulsa	60	0	1
CHANDLER THERAPY & LIVING CENTER LLC	Lincoln	*	0*	0*
CHECOTAH NURSING CENTER	McIntosh	36	0	0
CHEROKEE COUNTY NURSING CENTER	Cherokee	96	0	0
CHICKASHA NURSING CENTER, INC	Grady	27*	0*	0*
CHOCTAW NATION NURSING HOME	Pushmataha	23	0	0
CIMARRON NURSING CENTER	Kingfisher	59	0	0
CIMARRON POINTE CARE CENTER	Creek	26	0	0
CLAREMORE SKILLED NURSING AND THERAPY	Rogers	71	0	0
CLEVELAND MANOR NURSING HOME	Pawnee	48	0	0
CLINTON THERAPY & LIVING CENTER	Custer	33*	0*	0*
COLONIAL MANOR II	Harmon	42	0	0
COLONIAL MANOR NURSING HOME	Tulsa	43	0	0
COLONIAL PARK MANOR	Okfuskee	62	0	0
COLONIAL TERRACE CARE CENTER	Mayes	49	0	0
COMMUNITY HEALTH CARE OF GORE	Sequoyah	41	5	2
COMMUNITY HEALTH CENTER	Grant	32	0	0
CORDELL NURSING AND REHABILITATION	Washita	51	0	1
CORN HERITAGE VILLAGE AND REHAB	Washita	75	0	0
CORN HERITAGE VILLAGE AND REHAB OF WEATHERFORD	Custer	65	0	0
COTTONWOOD CREEK SKILLED NURSING & THERAPY	Grady	74	0	0
COUNTRY CLUB CARE NURSING AND REHABILITATION	Stephens	54	0	0
COUNTRYSIDE ESTATES	Muskogee	71	0	0
COVENANT LIVING AT INVERNESS	Creek	36	0	0
COWETA MANOR NURSING HOME	Wagoner	71	0	1
CROSS TIMBERS NURSING AND REHABILITATION	Oklahoma	90	0	1
DR W F & MADA DUNAWAY MANOR	Texas	60	0	1
DRUMRIGHT NURSING HOME	Creek	46	0	0
EASTGATE VILLAGE RETIREMENT CENTER	Muskogee	78	0	0
EASTWOOD MANOR	Ottawa	36*	0*	0*
EDMOND HEALTH CARE CENTER	Oklahoma	78	0	0
EL RENO POST-ACUTE REHABILITATION CENTER	Canadian	42	0	0
ELK CITY NURSING AND REHABILITATION CENTER	Beckham	57*	0*	0*
ELK CROSSING	Stephens	75	4	0
ELMBROOK HOME	Carter	60	0	0

Provider Name	County	Current Census	Resident Cases	Staff Cases
ELMBROOK OF HUGO	Choctaw	56	0	0
ELMWOOD MANOR NURSING HOME	Seminole	42	0	1
EMERALD CARE CENTER CLAREMORE	Rogers	109	0	0
EMERALD CARE CENTER MIDWEST	Oklahoma	65	1	0
EMERALD CARE CENTER SOUTHWEST LLC	Oklahoma	66*	0*	0*
EMERALD CARE CENTER TULSA	Tulsa	*	0*	0*
ENGLISH VILLAGE SKILLED NURSING AND THERAPY	Jackson	58	0	0
ENID SENIOR CARE	Garfield	50	0	0
EPWORTH VILLA HEALTH SERVICES	Oklahoma	69	0	0
EUFAULA MANOR NURSING AND REHABILITATION CENTER	McIntosh	60	0	0
FAIRFAX MANOR	Osage	6	0	0
FAIRMONT SKILLED NURSING AND THERAPY	Oklahoma	100	0	0
FAIRVIEW FELLOWSHIP HOME FOR SENIOR CITIZENS, INC	Major	57*	0*	0*
FAMILY CARE CENTER OF KINGSTON	Marshall	34	0	0
FIRST SHAMROCK CARE CENTER	Kingfisher	44	0	0
FOREST HILLS CARE AND REHABILITATION CENTER	Tulsa	110	0	0
FORREST MANOR NURSING CENTER	Washington	65	0	0
FORT GIBSON NURSING HOME	Muskogee	48	0	0
FOUNTAIN VIEW MANOR, INC	Okmulgee	77	0	0
FOUR SEASONS REHABILITATION & CARE	Bryan	48	0	0
FRANCISCAN VILLA	Tulsa	81	0	0
GARLAND ROAD NURSING & REHAB CENTER	Garfield	90	0	0
GLENHAVEN RETIREMENT VILLAGE	Grady	40*	0*	0*
GLENWOOD SKILLED NURSING AND THERAPY	Tulsa	85	0	0
GOLDEN AGE NURSING HOME OF GUTHRIE, LLC	Logan	109	0	0
GOLDEN OAKS VILLAGE	Garfield	64	0	0
GRACE SKILLED AND NURSING THERAPY NORMAN	Cleveland	111	3	0
GRACE SKILLED NURSING AND THERAPY JENKS	Tulsa	115	0	1
GRACEWOOD HEALTH & REHAB	Tulsa	73	0	0
GRAN GRANS PLACE	Canadian	32	0	0
GRAND LAKE VILLA	Delaware	63	0	1
GREEN COUNTRY CARE CENTER	Tulsa	79	0	0
GREENBRIER NURSING HOME	Garfield	93	0	0
GREGSTON NURSING HOME, INC.	Stephens	52	0	0
GROVE NURSING CENTER	Delaware	44	0	0
HARRAH NURSING CENTER	Oklahoma	72	0	0
HASKELL CARE CENTER	Muskogee	35	0	0
HASKELL COUNTY NURSING CENTER, INC	Haskell	47	0	0
HEARTSWORTH CENTER FOR NURSING & REHABILITATION	Craig	75	0	0

Provider Name	County	Current Census	Resident Cases	Staff Cases
HEAVENER NURSING & REHAB	Le Flore	66	0	0
HENNESSEY NURSING & REHAB	Kingfisher	30	0	0
HENRYETTA COMMUNITY SKILLED HEALTHCARE & REHAB	Okmulgee	25	0	0
HENSLEY NURSING & REHAB	Beckham	38	0	0
HERITAGE AT BRANDON PLACE HEALTH & REHABILITATION	Oklahoma	76	0	0
HERITAGE HILLS LIVING & REHABILITATION CENTER	Pittsburg	54	0	0
HERITAGE MANOR	Oklahoma	54*	0*	0*
HERITAGE PARK	Oklahoma	47	0	0
HERITAGE SKILLED NURSING AND THERAPY	Pottawatomie	58	0	0
HERITAGE VILLA NURSING CENTER	Washington	68	3	2
HERITAGE VILLAGE NURSING HOME	Hughes	60	0	0
HIGHER CALL NURSING CENTER	Ottawa	*	*	*
HIGHLAND PARK HEALTH CARE	Okmulgee	71	0	0
HILL NURSING HOME, INC.	McCurtain	42*	0*	0*
HILLCREST MANOR NURSING CENTER	Kay	55	0	0
HOBART NURSING & REHABILITATION	Kiowa	37	0	0
HOLIDAY HEIGHTS HEALTHCARE	Cleveland	44	0	0
HOMESTEAD OF HUGO	Choctaw	54*	0*	0*
IGNITE MEDICAL RESORT ADAMS PARC	Washington	51	0	0
IGNITE MEDICAL RESORT NORMAN, LLC	Cleveland	40	0	0
IGNITE MEDICAL RESORT OKC, LLC	Oklahoma	69	2	0
JAN FRANCES CARE CENTER	Pontotoc	40	0	0
KINGWOOD SKILLED NURSING AND THERAPY	Oklahoma	54	0	0
LAKE COUNTRY NURSING CENTER	Love	46	0	0
LAKELAND MANOR, INC	Carter	43	0	0
LAKEVIEW NURSING & REHAB	McIntosh	53	0	0
LANDMARK OF MIDWEST CITY REHABILITATION AND NURSING	Oklahoma	62	0	0
LANE NURSING & VENTILATOR CARE	Rogers	44	0	0
LATIMER NURSING HOME	Latimer	27*	0*	0*
LEISURE VILLAGE HEALTH CARE CENTER	Tulsa	78	0	0
LEXINGTON NURSING HOME, INC.	Cleveland	40	0	0
LINDSAY NURSING & REHAB	Garvin	41	0	2
LINWOOD VILLAGE NURSING & RETIREMENT APTS	Payne	41	0	0
MAGNOLIA CREEK SKILLED NURSING AND THERAPY	Jackson	86	0	1
MANGUM SKILLED NURSING AND THERAPY	Greer	36	0	0
MAPLE HEALTHCARE AND REHAB	Ottawa	26	0	0
MAPLE LAWN NURSING AND REHABILITATION	Blaine	40	9	5
MAPLEWOOD CARE CENTER	Tulsa	76	0	0
MARLOW NURSING & REHAB	Stephens	31	0	0

Provider Name	County	Current Census	Resident Cases	Staff Cases
MCALESTER NURSING & REHAB	Pittsburg	48	0	0
MCLOUD NURSING CENTER	Pottawatomie	37*	0*	0*
MCMAHON-TOMLINSON NURSING CENTER	Comanche	87	1	0
MEADOWBROOK NURSING CENTER	Mayes	26	4	1
MEADOWLAKE ESTATES	Cleveland	103	0	0
MEDICAL PARK WEST REHABILITATION & SKILLED CARE	Cleveland	89	0	0
MEDICALODGES DEWEY	Washington	38	0	0
MEEKER NURSING CENTER	Lincoln	28	0	2
MEMORIAL HEIGHTS NURSING CENTER	McCurtain	52	10	1
MEMORIAL NURSING CENTER	Tillman	*	0*	0*
MEMORY CARE CENTER AT EMERALD	Rogers	*	0*	0*
MERIDIAN NURSING HOME	Stephens	38	0	0
MIAMI NURSING CENTER, LLC	Ottawa	58	0	0
MID-DEL SKILLED NURSING AND THERAPY	Oklahoma	44	0	0
MITCHELL MANOR	Pittsburg	62	0	0
MONROE MANOR	Delaware	43**	1**	1**
MONTEREAU, INC	Tulsa	56	0	0
MONTEVISTA REHABILITATION AND SKILLED CARE	Comanche	101	0	0
MOORELAND HERITAGE MANOR	Woodward	26	0	0
MUSKOGEE NURSING CENTER	Muskogee	33	0	0
NEW HOPE RETIREMENT & CARE CENTER	Pittsburg	43	1	0
NOBLE HEALTH CARE CENTER	Cleveland	84	0	0
NORTH COUNTY CENTER FOR NURSING AND REHABILITATION	Tulsa	39	0	0
NORTH WINDS LIVING CENTER	Oklahoma	26	0	0
NORTHWEST NURSING CENTER	Oklahoma	51	0	0
NOWATA NURSING CENTER	Nowata	28	0	0
OAK HILLS LIVING CENTER	Oklahoma	115	0	0
OAKRIDGE NURSING CENTER	Bryan	51	0	0
OK VETERANS CENTER, TALIHINA	Latimer	41	0	0
OKEMAH CARE CENTER	Okfuskee	42	0	0
OKLAHOMA MEMORY CARE INSTITUTE	Tulsa	41	0	0
OSAGE NURSING HOME, LLC	Nowata	30	0	0
PARC PLACE MEDICAL RESORT	Oklahoma	53	0	0
PARK PLACE HEALTHCARE AND REHAB	Oklahoma	62	0	0
PARKHILL NORTH NURSING HOME	Mayes	39	0	0
PARKLAND MANOR LIVING CENTER	Lincoln	24	0	0
PAULS VALLEY CARE CENTER	Garvin	28	0	0
PERRY GREEN VALLEY NURSING CENTER, LLC	Noble	55	0	0
PLEASANT VALLEY HEALTH CARE CENTER	Muskogee	75	1	0

Provider Name	County	Current Census	Resident Cases	Staff Cases
POCOLA HEALTH AND REHAB	Le Flore	55*	0*	0*
PONCA CITY NURSING & REHABILITATION CENTER	Kay	79	0	0
PURCELL CARE CENTER	McClain	41	0	0
QUAIL RIDGE LIVING CENTER, INC	Delaware	74	0	0
RAINBOW HEALTH CARE COMMUNITY AND RAINBOW ASSISTED	Creek	78	0	0
RAINBOW TERRACE CARE CENTER	Okfuskee	*	0*	0*
RANCHWOOD NURSING CENTER	Canadian	108	0	0
RIVER OAKS SKILLED NURSING AND THERAPY	Canadian	69	12	5
RIVER VALLEY SKILLED NURSING AND THERAPY	Custer	58	0	0
RIVERSIDE HEALTH SERVICES	Le Flore	32	0	0
ROLLING HILLS CARE CENTER	Rogers	49	0	0
RUTH WILSON HURLEY MANOR	Coal	33	0	0
SAINT SIMEONS EPISCOPAL HOME	Tulsa	140	0	0
SAND SPRINGS NURSING AND REHABILITATION	Tulsa	60	0	0
SEILING NURSING CENTER	Dewey	16	0	0
SEMINOLE CARE AND REHABILITATION CENTER	Seminole	89	0	0
SEMINOLE PIONEER NURSING HOME	Seminole	*	0*	0*
SENIOR SUITES HEALTHCARE	Tulsa	80*	0*	0*
SENIOR VILLAGE HEALTHCARE	McClain	37	0	0
SEQUOYAH EAST NURSING CENTER, LLC	Sequoyah	43	0	0
SEQUOYAH MANOR, LLC	Sequoyah	54	0	0
SEQUOYAH POINTE LIVING CENTER	Tulsa	45	0	0
SEQUOYAH POINTE SKILLED NURSING AND THERAPY	Cherokee	59	0	0
SHADY REST CARE CENTER	Mayes	38	0	0
SHANOAN SPRINGS NURSING AND REHABILITATION	Grady	54	0	0
SHARE MEDICAL CENTER	Woods	31	0	0
SHATTUCK NURSING CENTER	Ellis	36	0	0
SHAWN MANOR NURSING HOME	Kay	30	0	0
SHAWNEE CARE CENTER	Pottawatomie	52	0	0
SHAWNEE COLONIAL ESTATES NURSING HOME	Pottawatomie	82	0	0
SHERWOOD MANOR NURSING HOME	Tulsa	64	0	0
SIENNA EXTENDED CARE & REHAB	Oklahoma	88	0	0
SKIATOOK NURSING HOME, LLC	Osage	36	0	0
SOUTH PARK EAST	Oklahoma	30	0	0
SOUTH POINTE REHABILITATION AND CARE CENTER	Oklahoma	174	0	0
SOUTHBROOK HEALTHCARE, INC	Carter	42	0	0
SOUTHERN HILLS REHABILITATION CENTER	Tulsa	72	0	0
SOUTHERN OAKS CARE CENTER	Pawnee	39	0	0
SOUTHERN POINTE LIVING CENTER	Bryan	35	0	0

Provider Name	County	Current Census	Resident Cases	Staff Cases
SPANISH COVE HOUSING AUTHORITY	Canadian	46*	0*	0*
SPIRO NURSING HOME, INC.	Le Flore	58	0	0
ST. ANN'S SKILLED NURSING AND THERAPY	Oklahoma	95	0	0
STILLWATER CREEK SKILLED NURSING AND THERAPY	Payne	70	0	0
STILWELL NURSING AND REHAB	Adair	70	0	0
STROUD HEALTH CARE CENTER SOUTH	Lincoln	51	0	0
SUMMERS HEALTHCARE, LLC	Blaine	22	0	0
SUNSET ESTATES OF PURCELL	McClain	44	0	0
TALIHINA MANOR	Le Flore	*	*	*
TEMPLE MANOR NURSING HOME	Cotton	42	0	0
THE COMMONS	Garfield	77	0	0
THE COTTAGE EXTENDED CARE	Tulsa	80*	0*	0*
THE GARDENS	Creek	47	0	0
THE GOLDEN RULE HOME	Pottawatomie	34	0	0
THE GRAND AT BETHANY SKILLED NURSING AND THERAPY	Oklahoma	97	6	2
THE HEALTH CENTER AT CONCORDIA	Oklahoma	27	0	1
THE HIGHLANDS AT OWASSO	Tulsa	88	0	0
THE KING'S DAUGHTERS & SONS NURSING HOME	Bryan	41	0	0
THE LAKES	Oklahoma	57	0	0
THE LIVING CENTER	Garfield	19	0	0
THE LODGE AT BROOKLINE	Oklahoma	53	0	1
THE OAKS HEALTHCARE CENTER	Le Flore	97	0	0
THE REGENCY SKILLED NURSING AND THERAPY	Pottawatomie	90	1	0
THE SPRINGS SKILLED NURSING AND THERAPY	Muskogee	84	0	0
THE TIMBERS SKILLED NURSING AND THERAPY	Oklahoma	107	1	0
THE VILLAGES AT SOUTHERN HILLS	Tulsa	98	1	0
THE WILSHIRE SKILLED NURSING AND THERAPY	Oklahoma	22	3	1
THE WOLFE LIVING CENTER AT SUMMIT RIDGE	Oklahoma	41	0	0
THUNDER CARE AND REHABILITATION	Cleveland	70	0	0
TIDWELL LIVING CENTER	Latimer	33*	0*	0*
TOWN OF VICI NURSING HOME	Dewey	38*	0*	0*
TRINITY WOODS, INC.	Tulsa	60*	0*	0*
TULSA NURSING CENTER	Tulsa	91	0	0
TUSCANY VILLAGE NURSING CENTER	Oklahoma	0	0	0
TUTTLE CARE CENTER	Grady	41	0	0
24TH PLACE	Cleveland	70	0	0
UNIVERSITY PARK SKILLED NURSING AND THERAPY MEMORY	Cherokee	60	0	0
UNIVERSITY VILLAGE RETIREMENT COMMUNITY	Tulsa	74	0	0
VIAN NURSING & REHAB, LLC	Sequoyah	44	0	1

Provider Name	County	Current Census	Resident Cases	Staff Cases
VILLAGE HEALTH CARE CENTER	Tulsa	49	3	3
WAGONER HEALTH & REHAB	Wagoner	52	0	0
WALNUT GROVE LIVING CENTER	Pittsburg	59	0	0
WARR ACRES NURSING CENTER	Oklahoma	43	0	0
WASHITA VALLEY LIVING CENTER	Garvin	39	0	0
WESTBROOK HEALTHCARE, INC	Jefferson	18	0	0
WESTERN SKILLED NURSING AND THERAPY	Harper	26	0	0
WESTHAVEN NURSING HOME	Payne	61	0	0
WEWOKA HEALTHCARE CENTER	Seminole	48	0	0
WILDEWOOD SKILLED NURSING AND THERAPY	Oklahoma	74	0	1
WILKINS HEALTH & REHABILITATION COMMUNITY	Stephens	108	0	0
WILLOW CREEK HEALTH CARE	Logan	49	0	0
WILLOW HAVEN NURSING HOME	Kay	30	0	0
WILLOW PARK HEALTH CARE CENTER	Comanche	84	0	0
WILSON NURSING CENTER	Carter	27	0	0
WINDRIDGE NURSING AND REHABILITATION CENTER	Ottawa	33	0	0
WINDSOR HILLS NURSING CENTER	Oklahoma	60	0	0
WOODLANDS SKILLED NURSING AND THERAPY	Okmulgee	49	0	0
WOODVIEW HOME, INC.	Carter	36	0	0
WOODWARD SKILLED NURSING AND THERAPY	Woodward	55	9	6
YORK MANOR NURSING HOME	Muskogee	41	0	0
ZARROW POINTE	Tulsa	59	0	1

Source: Data from COVID-19 Nursing Home Data Week ending 4/16/2023 Notes: *Facility did not report data/had missing data for 1 or more weeks.

**Facility did not pass quality assurance check.

Additional data can be found at https://data.cms.gov/covid-19/covid-19-nursing-home-data

ACKNOWLEDGEMENT

The weekly report is made by possible through the efforts of county and city public health and healthcare professionals.

NOTES

Every effort is made to ensure accuracy and the data is up-to-date for the time period reported.

DISCLAIMER

The purpose of publishing aggregated statistical COVID-19 data through the OSDH Dashboard, the Executive Order Report, and the Weekly Epidemiology and Surveillance Report is to support the needs of the general public in receiving important and necessary information regarding the state of the health and safety of the citizens of Oklahoma. These resources may be used only for statistical purposes and may not be used in any way that would determine the identity of any reported cases.