OKLAHOMA COVID-19 WEEKLY REPORT

Weekly Epidemiology and Surveillance Report March 19 - 25, 2023



PURPOSE To provide up-to-date weekly epidemiological data on COVID-19 in Oklahoma.

WEEKLY SUMMARY FOR MARCH 19 - 25, 2023

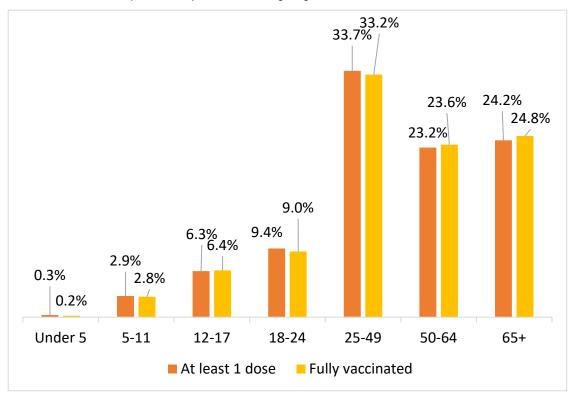
Cases ¹	
Previously Reported Cases	1,295,832
New Cases week of March 19 - 25, 2023	1,989
Total Cumulative Cases	1,298,509
Deaths	
Previously Reported Deaths	15,893
Newly Reported Deaths	16
Total Deaths	15,909

^{1.} Weekly case total is based on the number of cases with a symptom onset/specimen collection date in the given time frame. The cumulative total includes new cases as well as older cases identified as a result of delayed reported.

COVID- 19 VACCINE DATA BY TOTAL AND KEY METRICS

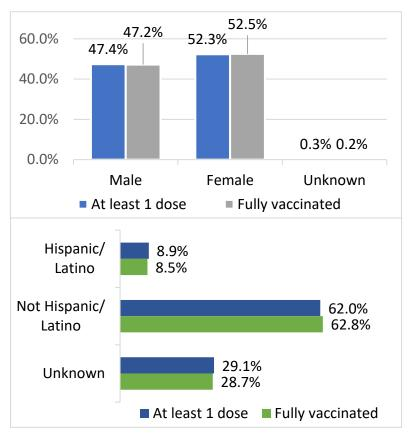
	Total Number
Doses Administered	6,732,265
At least 1 dose ¹	2,953,188
Fully vaccinated ²	2,392,999

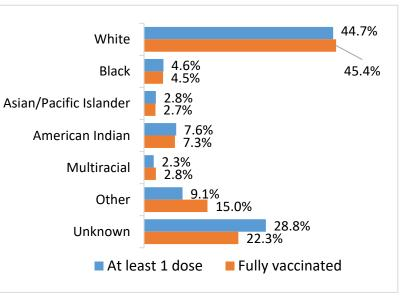
- 1. Refers to eligible individuals receiving Pfizer and Moderna COVID-19 vaccines and/or receiving single shot of J&J/Janssen Vaccine.
- 2. Refers to eligible individuals (ages 5 years+) fully vaccinated after receiving either Pfizer and/or Moderna COVID-19 vaccines (both doses) and/or receiving single shot of J&J/Janssen Vaccine.



Data Source: CDC COVID Data Tracker - Tiberius Database. Data as of: February 22. Posted: February 23, 2023

Effective on Feb. 2, 2023, vaccination data on this page will be updated on a monthly basis and data will be pulled from Tiberius, a CDC database. Both changes are due to multiple factors, mainly due to the time and labor of pulling vaccination data from OSIIS to provide a demographic breakdown and to the fact this data set does not change drastically from week to week.

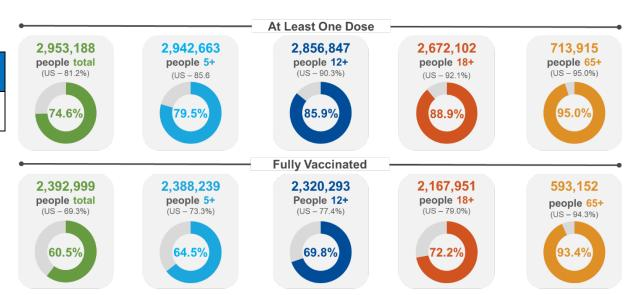




COVID-19 VACCINATIONS IN OKLAHOMA - FEDERAL AND STATE, AS OF FEBRUARY 23, 2023

	Count*	Adult Rate per 100K
Total Doses Administered	6,732,265	205,407

^{*}Includes state and federal administered doses.



Percent of 5+ Population with At Least 1 Dose-Oklahoma Counties

County	At Least 1 Dose (%)	County	At Least 1 Dose (%)	County	At Least 1 Dose (%)	County	At Least 1 Dose (%)	County	At Least 1 Dose (%)
Adair	60.9%	Cotton	64.4%	Jackson	70.3%	McIntosh	67.6%	Roger Mills	45.5%
Alfalfa	55.6%	Craig	73.1%	Jefferson	54.5%	Murray	57.5%	Rogers	61.0%
Atoka	45.7%	Creek	56.4%	Johnston	56.4%	Muskogee	73.5%	Seminole	69.8%
Beaver	42.7%	Custer	63.1%	Kay	57.2%	Noble	80.7%	Sequoyah	59.6%
Beckham	52.6%	Delaware	59.6%	Kingfisher	60.5%	Nowata	63.8%	Stephens	63.1%
Blaine	59.9%	Dewey	31.5%	Kiowa	65.4%	Okfuskee	58.1%	Texas	63.3%
Bryan	58.1%	Ellis	43.6%	Latimer	43.4%	Oklahoma	93.5%	Tillman	64.8%
Caddo	84.7%	Garfield	66.6%	LeFlore	51.5%	Okmulgee	54.2%	Tulsa	86.0%
Canadian	81.1%	Garvin	60.4%	Lincoln	53.2%	Osage	46.2%	Wagoner	62.7%
Carter	61.0%	Grady	51.6%	Logan	46.8%	Ottawa	53.5%	Washington	63.3%
Cherokee	73.3%	Grant	53.8%	Love	58.0%	Pawnee	64.4%	Washita	50.9%
Choctaw	46.6%	Greer	45.7%	Major	61.5%	Payne	65.9%	Woods	53.9%
Cimarron	45.2%	Harmon	63.6%	Marshall	61.8%	Pittsburg	59.5%	Woodward	48.3%
Cleveland	79.4%	Harper	55.2%	Mayes	59.3%	Pontotoc	69.9%		
Coal	52.4%	Haskell	53.1%	McClain	64.0%	Pottawatomie	68.7%		
Comanche	84.8%	Hughes	59.7%	McCurtain	48.6%	Pushmataha	44.9%		

Data Source: CDC COVID Data Tracker - COVID-19 Vaccinations in the United States. Data as of: February 22. Posted: February 23, 2023.

Effective on Feb. 2, 2023, vaccination data on this page will be updated on a monthly basis. This change is due to multiple factors, mainly due to the fact this data set does not change drastically from week to week.

STATE ADMINISTERED COVID- 19 VACCINATION DEMOGRAPHICS

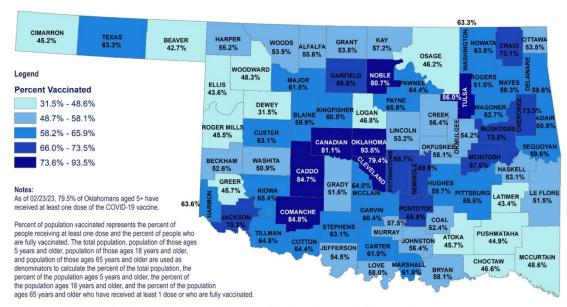
		Total Population	People who received at least 1 dose	People who are fully vaccinated
Oklahoma		3,980,783	2,953,188 (74.2%)	2,392,999 (60.1%)
Gender				
	Male	1,971,181 (49.5%)	1,398,510 (70.9%)	1,129,898 (57.3%)
	Female	2,009,602 (50.5%)	1,544,699 (76.9%)	1,257,557 (62.6%)
	Unknown		9,979	5,544
Age group				
	Under 5	253,516 (6.4%)	10,525 (4.2%)	4,760 (1.9%)
	5-11	376,571 (9.5%)	85,816 (22.8%)	67,946 (18.0%)
	12-17	323,433 (8.1%)	184,745 (57.1%)	152,342 (47.1%)
	18-24	381,974 (9.6%)	277,206 (72.6%)	216,321 (56.6%)
	25-49	1,279,215 (32.1%)	995,011 (77.8%)	794,682 (62.1%)
	50-64	712,915 (17.9%)	685,970 (96.2%)	563,796 (79.1%)
	65+	653,159 (16.4%)	713,915 (109.3%)	593,152 (90.8%)
Race				
	White	3,063,684 (77.0%)	1,318,831 (43.0%)	1,086,800 (35.5%)
	Black	361,521 (9.1%)	135,585 (37.5%)	108,606 (30.0%)
	Asian/PI	115,635 (2.9%)	83,953 (72.6%)	64,977 (56.2%)
	American Indian	439,943 (11.1%)	225,649 (51.3%)	174,090 (39.6%)
	Multiracial	-	67,950	67,200
	Other	-	269,578	359,202
	Unknown	-	851,642	532,124
Ethnicity				
-	Hispanic or Latino	452,487 (11.4%)	262,155 (57.9%)	203,604 (45.0%)
	Not Hispanic or Latino	3,528,296 (88.6%)	1,831,968 (51.9%)	1,501,673 (42.6%)
	Unknown	-	859,065	687,722

Note: Fully vaccinated refers to eligible individuals completing series after receiving either Pfizer and/or Moderna COVID-19 vaccines (both doses) and/or receiving single shot of J&J/Janssen Vaccine.


Data Source: 1. Vintage 2020 bridged-race postcensal population estimates files contain estimates of the resident population of the United States as of April 1, 2010 - July 1, 2020 (based on the 2010 census). Released by the National Center for Health Statistics (NCHS) 2. CDC COVID Data Tracker – Tiberius Database. Data as of: February 22, 2023. Posted: February 23, 2023

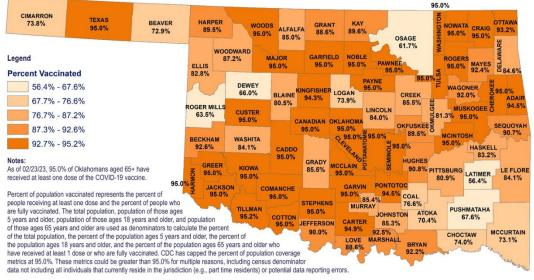
Effective on Feb. 2, 2023, vaccination data on this page will be updated on a monthly basis and data will be pulled from Tiberius, a CDC database. Both changes are due to multiple factors, mainly due to the time and labor of pulling vaccination data from OSIIS to provide a demographic breakdown and to the fact this data set does not change drastically from week to week.

OKLAHOMA COVID-19 AT LEAST 1 DOSE COUNTY LEVEL VACCINE ADMINISTRATION FOR AGES 5+ AND 65+

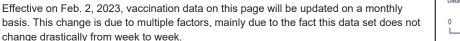


The metrics CDC use for percentage calculations are from the Census Bureau Annual Estimates of the Resident Population for the United States and Puerto Rico, 2019





The metrics CDC use for percentage calculations are from the Census Bureau Annual Estimates of the Resident Population for the United States and Puerto Rico, 2019



Data Source:

Data for Oklahoma. Posted 02/23/23.

CDC COVID Data Tracker, County Level Vaccination

Projection/Coordinate System: USGS Albers Equal Area Conic Disclaimer: This map is a compilation of records, information and data from various city, countly and state offices and other sources, affecting the area shown, and is the best representation of the data available at the time. The map and data are to be used for reference purposes only. The user acknowledges and accepts all inherent

limitations of the map, including the fact that the data are dynamic and in a constant

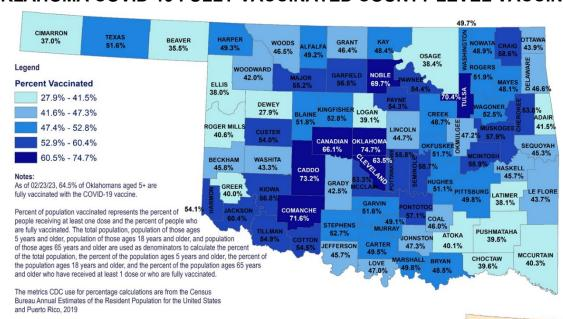
OKLAHOMA State Department

Created: 02.27.2023

basis. This change is due to multiple factors, mainly due to the fact this data set does not change drastically from week to week.

COVID-19 Weekly Epidemiology Report / March 19 - 25, 2023 / Updated March 29, 2023

OKLAHOMA COVID-19 FULLY VACCINATED COUNTY LEVEL VACCINE ADMINISTRATION FOR AGES 5+ AND 65+

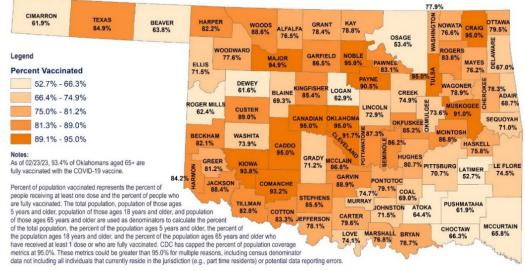


Data Source CDC COVID Data Tracker, County Level Vaccination Data for Oklahoma, Posted 02/23/23,

160

Projection/Coordinate System: USGS Albers Equal Area Conic

Disclaimer: This map is a compilation of records, information and data from various city, county and state offices and other sources, affecting the area shown, and is the best representation of the data available at the time. The map and data are to be used for reference purposes only. The user acknowledges and accepts all inherent ions of the map, including the fact that the data are dynamic and in a constan



The metrics CDC use for percentage calculations are from the Census Bureau Annual Estimates of the Resident Population for the United States and Puerto Rico, 2019



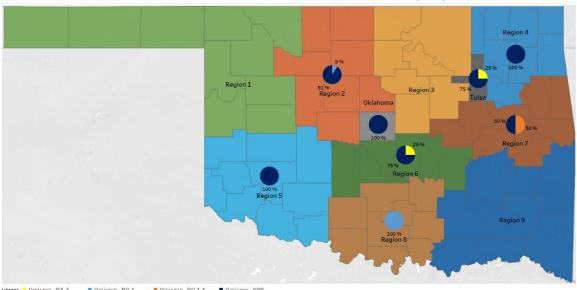
Effective on Feb. 2, 2023, vaccination data on this page will be updated on a monthly basis. This change is due to multiple factors, mainly due to the fact this data set does not change drastically from week to week.

ОКLАНОМА

State Department of Health

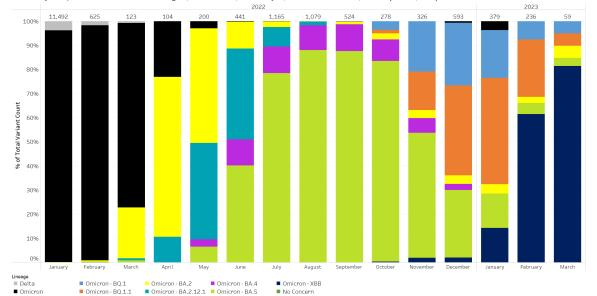
COVID-19 VARIANT STRAINS SEQUENCED*

Variant Proportions by Region, Dates of Specimen Collection: March 3, 2023 - March 12, 2023, (N=35):



^{*}Results for sequenced specimens collected between 3/3-3/12 were available at the time of this report for Region 1, 3, and 9.



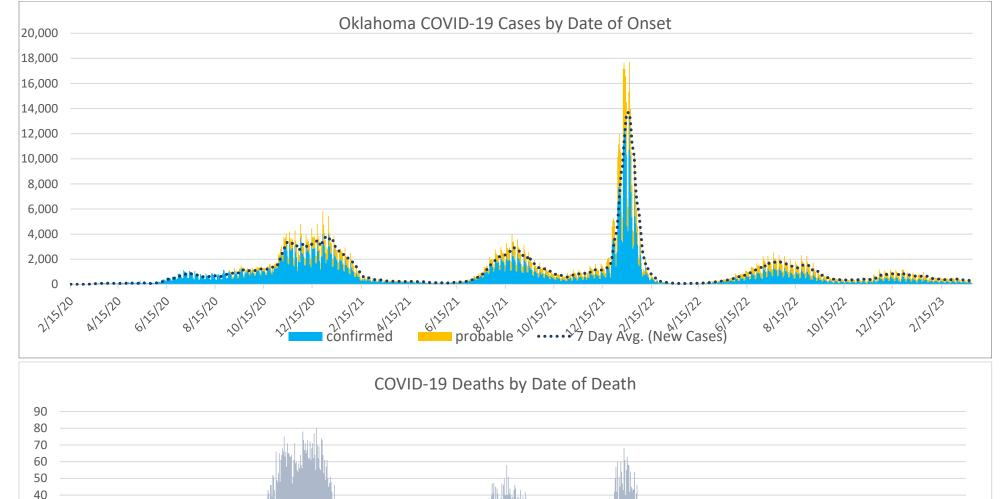


Note: Data presented represent samples sequenced by the Oklahoma Public Health Lab (PHL) or other Reference Labs that reported the results to the OSDH. The PHL sequences all samples which are received and that meet necessary sample collection and specimen quality requirements. As additional samples are sequenced, these percentages may change.

Note: Given the increase in the incidence and concern of impact surrounding the XBB subvariant of Omicron, we have separated out this particular subvariant.

CASES AND DEATHS

New cases (by date of onset) and new deaths (by date of death) of COVID-19 in Oklahoma, February 2020 – March 2023



30
20
10
0
31/10
31/10
31/10
31/10
31/10
31/10
31/10
31/10
31/10
31/10
31/10
31/10
31/10
31/10
31/10
31/10
31/10
31/10
31/10
31/10
31/10
31/10
31/10
31/10
31/10
31/10
31/10
31/10
31/10
31/10
31/10
31/10
31/10
31/10
31/10
31/10
31/10
31/10
31/10
31/10
31/10
31/10
31/10
31/10
31/10
31/10
31/10
31/10
31/10
31/10
31/10
31/10
31/10
31/10
31/10
31/10
31/10
31/10
31/10
31/10
31/10
31/10
31/10
31/10
31/10
31/10
31/10
31/10
31/10
31/10
31/10
31/10
31/10
31/10
31/10
31/10
31/10
31/10
31/10
31/10
31/10
31/10
31/10
31/10
31/10
31/10
31/10
31/10
31/10
31/10
31/10
31/10
31/10
31/10
31/10
31/10
31/10
31/10
31/10
31/10
31/10
31/10
31/10
31/10
31/10
31/10
31/10
31/10
31/10
31/10
31/10
31/10
31/10
31/10
31/10
31/10
31/10
31/10
31/10
31/10
31/10
31/10
31/10
31/10
31/10
31/10
31/10
31/10
31/10
31/10
31/10
31/10
31/10
31/10
31/10
31/10
31/10
31/10
31/10
31/10
31/10
31/10
31/10
31/10
31/10
31/10
31/10
31/10
31/10
31/10
31/10
31/10
31/10
31/10
31/10
31/10
31/10
31/10
31/10
31/10
31/10
31/10
31/10
31/10
31/10
31/10
31/10
31/10
31/10
31/10
31/10
31/10
31/10
31/10
31/10
31/10
31/10
31/10
31/10
31/10
31/10
31/10
31/10
31/10
31/10
31/10
31/10
31/10
31/10
31/10
31/10
31/10
31/10
31/10
31/10
31/10
31/10
31/10
31/10
31/10
31/10
31/10
31/10
31/10
31/10
31/10
31/10
31/10
31/10
31/10
31/10
31/10
31/10
31/10
31/10
31/10
31/10
31/10
31/10
31/10
31/10
31/10
31/10
31/10
31/10
31/10
31/10
31/10
31/10
31/10
31/10
31/10
31/10
31/10
31/10
31/10
31/10
31/10
31/10
31/10
31/10
31/10
31/10
31/10
31/10
31/10
31/10
31/10
31/10
31/10
31/10
31/10
31/10
31/10
31/10
31/10
31/10
31/10
31/10
31/10
31/10
31/10
31/10
31/10
31/10
31/10
31/10
31/10
31/10
31/10
31/10
31/10
31/10
31/10
31/10
31/10
31/10
31/10
31/10
31/10
31/10
31/10
31/10
31/10
31/10
31/10
31/10
31/10
31/10
31/10
31/10
31/10
31/10
31/10
31/10
31/10
31/10
31/10
31/10
31/10
31/10
31/10
31/10
31/10
31/10
31/10
31/10
31/10
31/10
31/10
31/10
31/10
31/10
31/10
31/10
31/10
31/10
31/10
31/10
31/10
31/10
31/10
31/10
31/10
31/10
31/10
31/10
31/10
31/10
31/10
31/10
31/10
31/10
31/10
31/10
31/10
31/10
31/10
31/10
3

Please note the different axes for new cases (top—from 0 to 20,000 for new cases) and new deaths (bottom—from 0 to 90 for new deaths).

DEMOGRAPHIC INFORMATION FOR 2022-2023 CASES AS OF MARCH 22, 2023

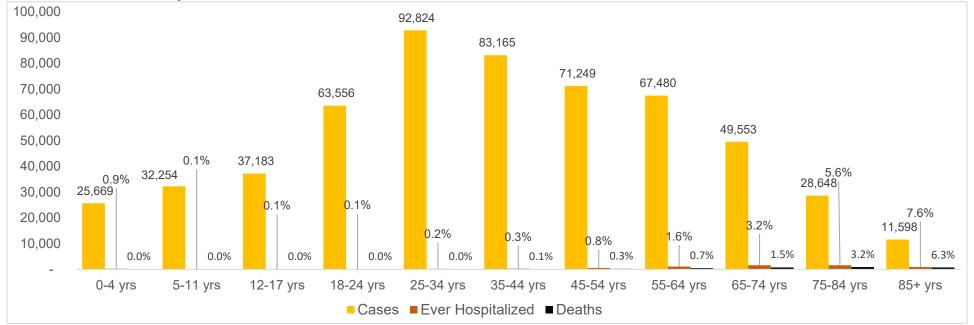
	Case			aths	2022-2023	2022-2023
	count	(%) ¹	cour	nt (%)¹	Incidence Rate ²	Mortality Rate
Oklahoma	563,2	84	3,	178	14,150.1	79.8
Gender						
Male	242,858	(43.1)	1,740	(54.8)	12,320.4	88.3
Female	320,015	(56.8)	1,428	(44.9)	15,924.3	71.1
Unknown	411	(0.1)	10	(0.3)		
Age group						
Under 1- 4	25,669	(4.6)	8	(0.3)	10,125.2	3.2
5-11	32,254	(5.7)	1	(0.0)	8,565.2	0.3
12-17	37,183	(6.6)	1	(0.0)	11,496.4	0.3
18-24	63,556	(11.3)	6	(0.2)	16,638.8	1.6
25-34	92,824	(16.5)	30	(0.9)	17,030.8	5.5
35-44	83,165	(14.8)	82	(2.6)	16,437.5	16.2
45-54	71,249	(12.6)	191	(6.0)	15,791.8	42.3
55-64	67,480	(12.0)	461	(14.5)	13,772.3	94.1
65-74	49,553	(8.8)	754	(23.7)	13,021.5	198.1
75-84	28,648	(5.1)	914	(28.8)	14,496.1	462.5
85+	11,598	(2.1)	730	(23.0)	15,466.7	973.5
Unknown	105	(0.0)	0	(0.0)		
Race						
American Indian or Alaska Native	71,648	(12.7)	159	(5.0)	18,748.5	41.6
Asian or Pacific Islander	9,137	(1.6)	20	(0.6)	8,683.9	19.0
Black or African American	33,664	(6.0)	165	(5.2)	10,852.1	53.2
At Least 2 or More Races	25,035	(4.4)	106	(3.3)	9,725.8	41.2
White	286,949	(50.9)	2,063	(64.9)	9,807.6	70.5
Unknown/Other	136,851	(24.3)	665	(20.9)		
Ethnicity						
Hispanic or Latino	33,799	(6.0)	84	(2.6)	7,469.6	18.6
Not Hispanic or Latino	313,626	(55.7)	1,828	(57.5)	8,888.9	51.8
Unknown/Other/Missing	215,859	(38.3)	1,266	(39.8)		

^{1.} Percentages may not add up to 100 due to rounding. 2. Rate per 100,000 population based on 2020 Census Population data.

NEW CASES FOR WEEK OF MARCH 19-25, AND HOSPITALIZATIONS AND DEATHS OCCURRING IN THE PAST 90 DAYS

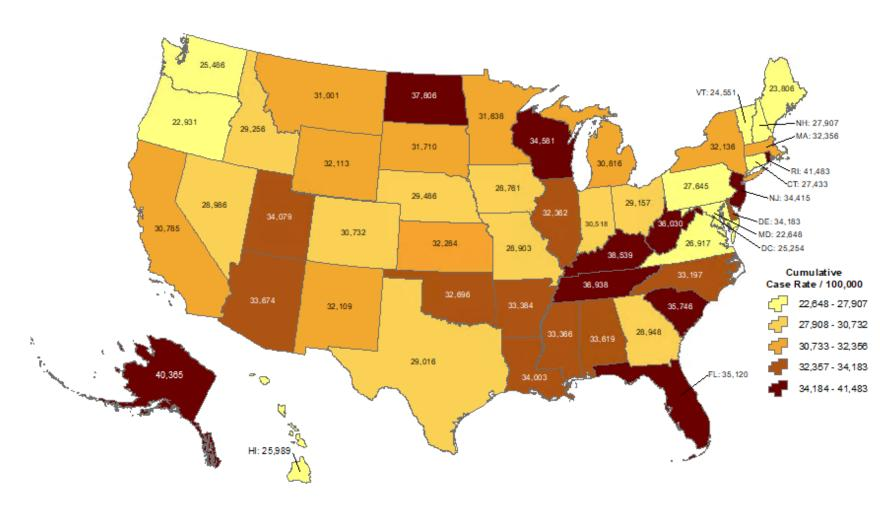
Age group	New Cases (%)	Hospitalizations Admitted in the Past 90 Days (%)	Deaths Occurring in the Past 90 Days (%)
Under 1- 4	92 (4.6%)	26 (2.9%)	1 (0.3%)
5-11	48 (2.4%)	3 (0.3%)	0 (0.0%)
12-17	77 (3.9%)	7 (0.8%)	0 (0.0%)
18-24	183 (9.2%)	6 (0.7%)	0 (0.0%)
25-34	228 (11.5%)	19 (2.1%)	0 (0.0%)
35-44	243 (12.2%)	25 (2.8%)	3 (1.0%)
45-54	282 (14.2%)	43 (4.8%)	4 (1.3%)
55-64	265 (13.3%)	128 (14.3%)	34 (11.0%)
65-74	269 (13.5%)	193 (21.6%)	73 (23.5%)
75-84	210 (10.6%)	279 (31.2%)	97 (31.3%)
85+	92 (4.6%)	165 (18.5%)	98 (31.6%)
Unknown	0 (0.0%)	0 (0.0%)	0 (0.0%)

2022-2023 CASES, PERCENT HOSPITALIZED AND DEATHS BY AGE GROUP



OKLAHOMA IN COMPARISON Cumulative incidence of reported COVID-19 cases

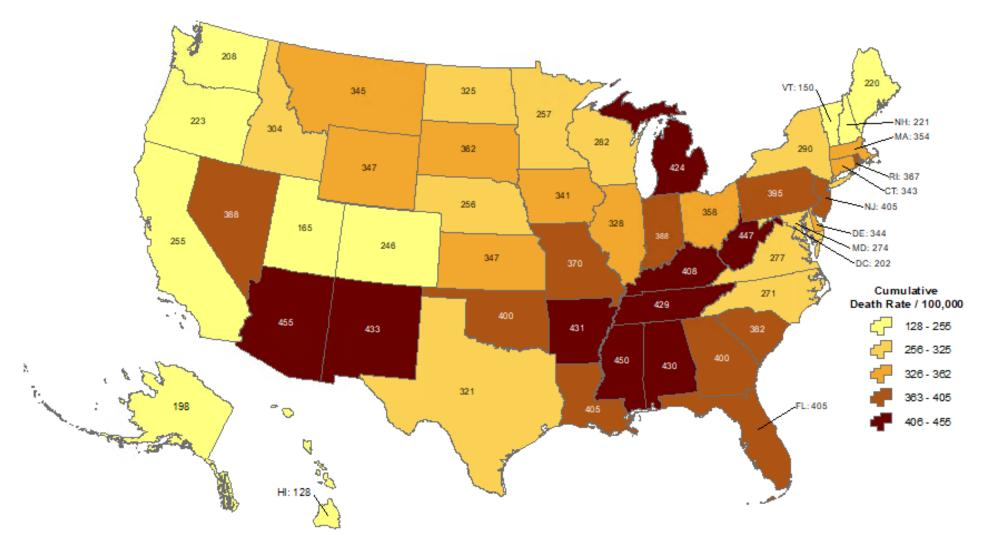
Oklahoma ranks 19 (out of all States and DC) in the cumulative incidence (per 100,000 persons) of reported COVID-19 cases in the US.



Data from CDC. Available at https://www.cdc.gov/covid-data-tracker/index.html Data as of March 28, 2023.

Cumulative death rate of reported COVID-19 cases

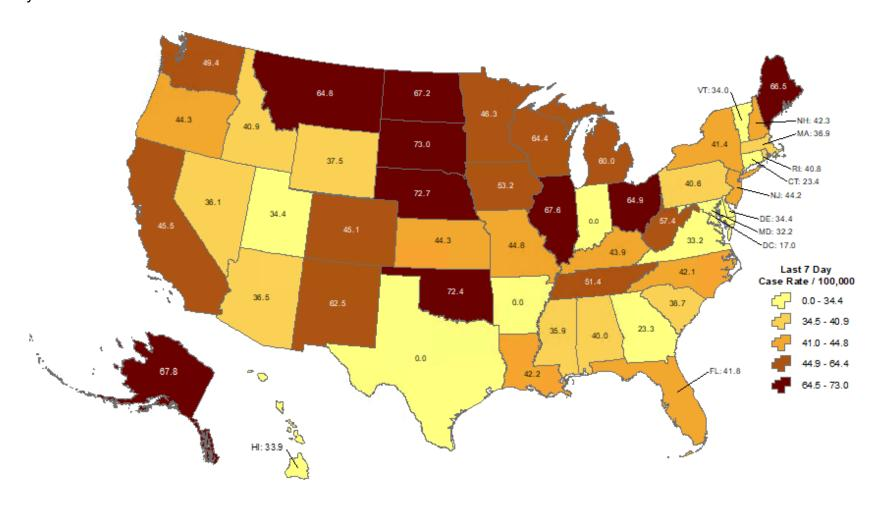
Oklahoma ranks 13 (out of all States and DC) in the cumulative death rate (per 100,000 persons) of reported COVID-19 cases in the US.



Data from CDC. Available at https://www.cdc.gov/covid-data-tracker/index.html Data as of March 28, 2023.

Cumulative incidence of reported COVID-19 cases in last 7 days

Oklahoma ranks 3 (out of all States and DC) in the cumulative incidence (per 100,000 persons) of reported COVID-19 cases in the last 7 days.

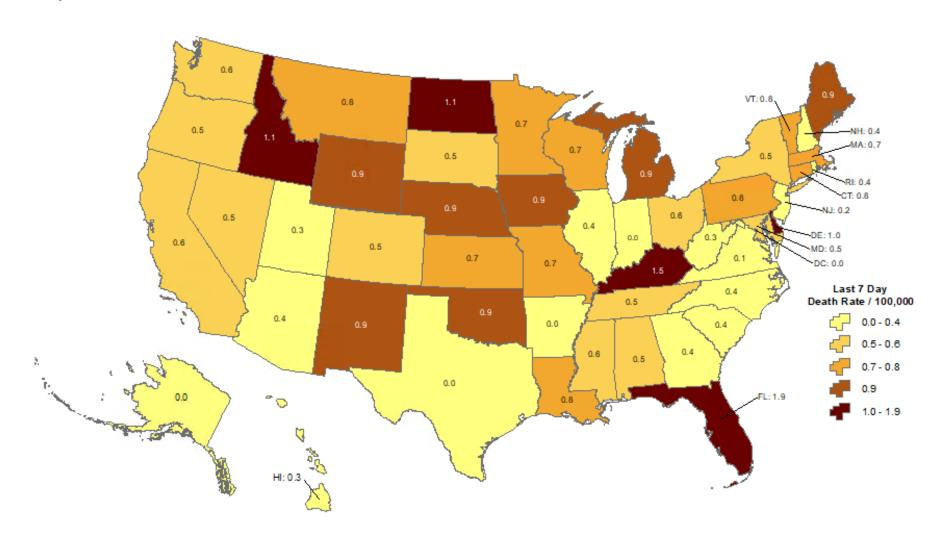


Data from CDC. Available at https://www.cdc.gov/covid-data-tracker/index.html Data as of March 28, 2023.

NOTE: Totals per 100,000 people in the last 7 days are calculated as the 7-day moving average of new cases or deaths (March 28, 2023 + 6 preceding days divided by 7) per 100,000 people using the U.S. Census Bureau, 2019.

Cumulative death rate of reported COVID-19 cases in last 7 days

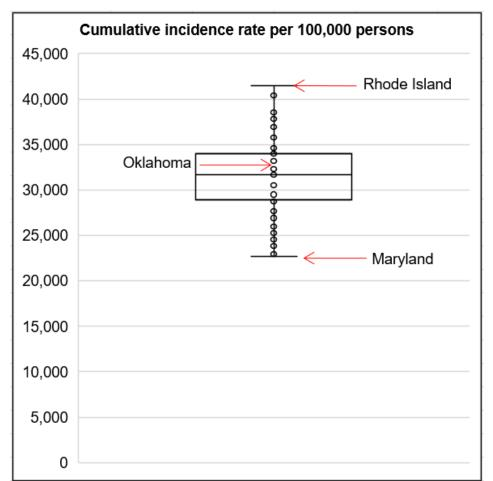
Oklahoma ranks 7 (out of all States and DC) in the cumulative death rate (per 100,000 persons) of reported COVID-19 cases in the last 7 days.

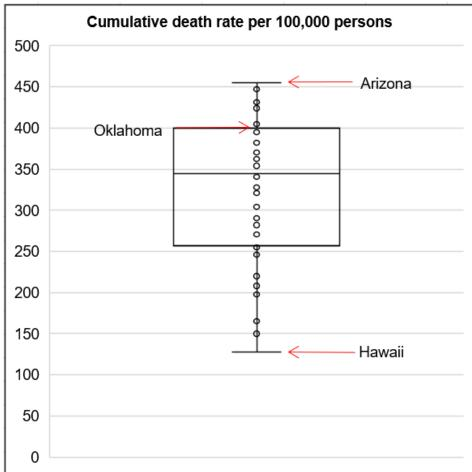


Data from CDC. Available at https://www.cdc.gov/covid-data-tracker/index.html: Data as of March 28, 2023.

NOTE: Totals per 100,000 people in the last 7 days are calculated as the 7-day moving average of new cases or deaths (March 28, 2023 + 6 preceding days divided by 7) per 100,000 people using the U.S. Census Bureau, 2019.

Cumulative incidence and cumulative death rate of reported COVID-19 cases





Interpretation: Oklahoma's cumulative incidence rate is between the 50th and 75th percentile and the cumulative death rate is at the 75th percentile of the US.

Data from CDC. Available at https://www.cdc.gov/covid-data-tracker/index.html Data as of March 29, 2023

OKLAHOMA EXCESS DEATH ANALYSIS*

- + indicates observed count above threshold
- Predicted number of deaths from all causes
- average expected number of deaths
- upper bound threshold for excess deaths

Weekly number of deaths (from all causes)

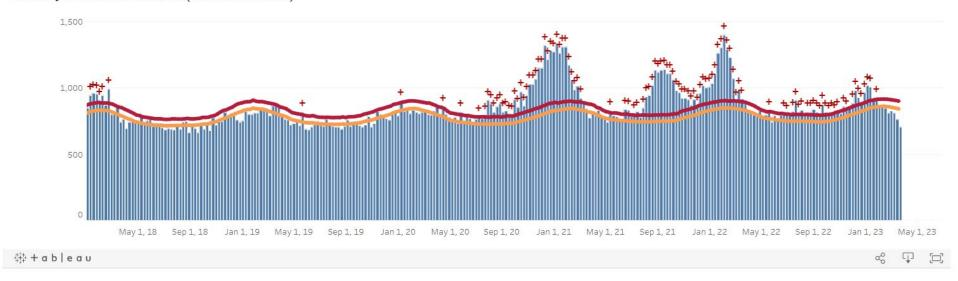


Figure notes: Contains data up to the week-ending date of March 18, 2023. Data in recent weeks are incomplete. Only 60% of the death records are submitted to NCHS within 10 days of the date of death, and completeness varies by jurisdiction.

Source: CDC, National Center for Health Statistics, https://www.cdc.gov/nchs/nvss/vsrr/covid19/excess deaths.htm#dashboard, accessed March 29, 2023.

COVID-19 LONG TERM CARE FACILITY CASES, Week Ending 3/12/23

Provider Name	County	Current Census	Resident Cases	Staff Cases
ACCEL AT CRYSTAL PARK	Oklahoma	48	0	0
ADA CARE CENTER	Pontotoc	46	0	0
AMBASSADOR MANOR NURSING CENTER	Tulsa	118	0	1
ANADARKO NURSING & REHAB	Caddo	68	0	0
ANTLERS MANOR	Pushmataha	34	0	0
ARBOR VILLAGE	Creek	76	0	0
ARTESIAN HOME	Murray	39	0	0
ASCENSION LIVING VIA CHRISTI VILLAGE PONCA CITY	Kay	52	0	0
ASPEN HEALTH AND REHAB	Tulsa	88	1	0
ATOKA MANOR	Atoka	33	0	0
AYERS NURSING HOME	Kiowa	77	0	0
BALLARD NURSING CENTER	Pontotoc	52	2	0
BAPTIST VILLAGE OF OKLAHOMA CITY	Oklahoma	97	0	0
BAPTIST VILLAGE OF OWASSO	Tulsa	61	0	0
BARNSDALL NURSING HOME	Osage	27*	0*	0*
BARTLESVILLE HEALTH AND REHABILITATION COMMUNITY	Washington	64	0	0
BEACON RIDGE	Creek	49	0	1
BEADLES NURSING HOME	Woods	46	3	1
BEARE MANOR	Pittsburg	41	0	0
BEAVER COUNTY NURSING HOME	Beaver	40	0	0
BELL AVENUE NURSING CENTER	Beckham	44	0	0
BELLEVUE HEALTH & REHABILITATION CENTER	Oklahoma	149	0	0
BETTY ANN NURSING CENTER	Delaware	55	0	0
BINGER NURSING AND REHABILITATION	Caddo	33*	0*	0*
BLUE RIVER HEALTHCARE, INC	Johnston	41	0	0
BOYCE MANOR NURSING HOME	Hughes	45	2	0
BRADFORD VILLAGE HEALTHCARE CENTER	Oklahoma	90	0	0
BRENTWOOD EXTENDED CARE & REHAB	Muskogee	51	0	0
BROADWAY LIVING CENTER	Cleveland	80	13	9
BROADWAY MANOR NURSING HOME	Muskogee	68	0	0
BROKEN ARROW NURSING HOME, INC	Tulsa	61	0	0
BROKEN BOW NURSING HOME	McCurtain	50	0	0
BROOKSIDE NURSING CENTER	Marshall	42	0	0
BROOKWOOD SKILLED NURSING AND THERAPY	Oklahoma	104	0	0
BURFORD MANOR	Murray	47	0	0
CALERA MANOR	Bryan	61	0	0
CALLAWAY NURSING HOME	Murray	49	0	0

Provider Name	County	Current Census	Resident Cases	Staff Cases
CAPITOL HILL SKILLED NURSING AND THERAPY	Oklahoma	50	0	0
CARNEGIE NURSING HOME, INC.	Caddo	29	0	0
CEARU MEDICAL RESORT	Tulsa	89	0	1
CEDAR CREST MANOR	Comanche	64	0	0
CEDARCREST CARE CENTER	Tulsa	65	3	1
CHANDLER THERAPY & LIVING CENTER LLC	Lincoln	38	3	1
CHECOTAH NURSING CENTER	McIntosh	35	0	0
CHEROKEE COUNTY NURSING CENTER	Cherokee	99	0	0
CHICKASHA NURSING CENTER, INC	Grady	29*	0*	0*
CHOCTAW NATION NURSING HOME	Pushmataha	23	0	0
CIMARRON NURSING CENTER	Kingfisher	63	0	0
CIMARRON POINTE CARE CENTER	Creek	32	0	0
CLAREMORE SKILLED NURSING AND THERAPY	Rogers	80	0	0
CLEVELAND MANOR NURSING HOME	Pawnee	47	0	0
CLINTON THERAPY & LIVING CENTER	Custer	33	0	0
COLONIAL MANOR II	Harmon	40	0	0
COLONIAL MANOR NURSING HOME	Tulsa	47	0	0
COLONIAL PARK MANOR	Okfuskee	59	0	0
COLONIAL TERRACE CARE CENTER	Mayes	49	0	0
COMMUNITY HEALTH CARE OF GORE	Sequoyah	42	0	1
COMMUNITY HEALTH CENTER	Grant	31	0	0
CORDELL NURSING AND REHABILITATION	Washita	51	0	0
CORN HERITAGE VILLAGE AND REHAB	Washita	75	0	0
CORN HERITAGE VILLAGE AND REHAB OF WEATHERFORD	Custer	64	0	0
COTTONWOOD CREEK SKILLED NURSING & THERAPY	Grady	71	0	0
COUNTRY CLUB CARE NURSING AND REHABILITATION	Stephens	54	0	0
COUNTRYSIDE ESTATES	Muskogee	77	0	0
COVENANT LIVING AT INVERNESS	Creek	25	0	0
COWETA MANOR NURSING HOME	Wagoner	70	0	0
CROSS TIMBERS NURSING AND REHABILITATION	Oklahoma	91	0	0
DR W F & MADA DUNAWAY MANOR	Texas	57	0	0
DRUMRIGHT NURSING HOME	Creek	39	0	0
EASTGATE VILLAGE RETIREMENT CENTER	Muskogee	76	0	0
EASTWOOD MANOR	Ottawa	*	0*	0*
EDMOND HEALTH CARE CENTER	Oklahoma	80	0	0
EL RENO POST-ACUTE REHABILITATION CENTER	Canadian	41	0	0
ELK CITY NURSING AND REHABILITATION CENTER	Beckham	55	0	0
ELK CROSSING	Stephens	71	0	0
ELMBROOK HOME	Carter	65	0	0

Provider Name	County	Current Census	Resident Cases	Staff Cases
ELMBROOK OF HUGO	Choctaw	53	0	0
ELMWOOD MANOR NURSING HOME	Seminole	41	0	0
EMERALD CARE CENTER CLAREMORE	Rogers	*	0*	0*
EMERALD CARE CENTER MIDWEST	Oklahoma	59	0	0
EMERALD CARE CENTER SOUTHWEST LLC	Oklahoma	61*	0*	0*
EMERALD CARE CENTER TULSA	Tulsa	63	0	0
ENGLISH VILLAGE SKILLED NURSING AND THERAPY	Jackson	57	3	1
ENID SENIOR CARE	Garfield	52	0	0
EPWORTH VILLA HEALTH SERVICES	Oklahoma	76	0	0
EUFAULA MANOR NURSING AND REHABILITATION CENTER	McIntosh	65	0	0
FAIRFAX MANOR	Osage	21	0	0
FAIRMONT SKILLED NURSING AND THERAPY	Oklahoma	94	2	1
FAIRVIEW FELLOWSHIP HOME FOR SENIOR CITIZENS, INC	Major	58	0	0
FAMILY CARE CENTER OF KINGSTON	Marshall	34	0	0
FIRST SHAMROCK CARE CENTER	Kingfisher	40	0	0
FOREST HILLS CARE AND REHABILITATION CENTER	Tulsa	118	0	1
FORREST MANOR NURSING CENTER	Washington	65	0	0
FORT GIBSON NURSING HOME	Muskogee	46	1	0
FOUNTAIN VIEW MANOR, INC	Okmulgee	*	0*	0*
FOUR SEASONS REHABILITATION & CARE	Bryan	45	0	0
FRANCISCAN VILLA	Tulsa	87	0	0
GARLAND ROAD NURSING & REHAB CENTER	Garfield	86	0	0
GLENHAVEN RETIREMENT VILLAGE	Grady	40*	0*	0*
GLENWOOD SKILLED NURSING AND THERAPY	Tulsa	81	0	0
GOLDEN AGE NURSING HOME OF GUTHRIE, LLC	Logan	101	0	0
GOLDEN OAKS VILLAGE	Garfield	63	0	1
GRACE SKILLED AND NURSING THERAPY NORMAN	Cleveland	100	4	0
GRACE SKILLED NURSING AND THERAPY JENKS	Tulsa	109	0	0
GRACEWOOD HEALTH & REHAB	Tulsa	68	0	0
GRAN GRANS PLACE	Canadian	34	0	0
GRAND LAKE VILLA	Delaware	57	0	0
GREEN COUNTRY CARE CENTER	Tulsa	81	3	2
GREENBRIER NURSING HOME	Garfield	100	0	0
GREGSTON NURSING HOME, INC.	Stephens	51	12	6
GROVE NURSING CENTER	Delaware	42	0	0
HARRAH NURSING CENTER	Oklahoma	73	0	0
HASKELL CARE CENTER	Muskogee	35	0	0
HASKELL COUNTY NURSING CENTER, INC	Haskell	0	0	0
HEARTSWORTH CENTER FOR NURSING & REHABILITATION	Craig	77	0	0

Provider Name	County	Current Census	Resident Cases	Staff Cases
HEAVENER NURSING & REHAB	Le Flore	62	0	0
HENNESSEY NURSING & REHAB	Kingfisher	32	2	1
HENRYETTA COMMUNITY SKILLED HEALTHCARE & REHAB	Okmulgee	28	0	0
HENSLEY NURSING & REHAB	Beckham	37	0	0
HERITAGE AT BRANDON PLACE HEALTH & REHABILITATION	Oklahoma	79	0	0
HERITAGE HILLS LIVING & REHABILITATION CENTER	Pittsburg	56	0	0
HERITAGE MANOR	Oklahoma	53	0	0
HERITAGE PARK	Oklahoma	48	0	0
HERITAGE SKILLED NURSING AND THERAPY	Pottawatomie	61	0	0
HERITAGE VILLA NURSING CENTER	Washington	68	0	0
HERITAGE VILLAGE NURSING HOME	Hughes	61	0	1
HIGHER CALL NURSING CENTER	Ottawa	*	*	*
HIGHLAND PARK HEALTH CARE	Okmulgee	73	0	0
HILL NURSING HOME, INC.	McCurtain	40	3	2
HILLCREST MANOR NURSING CENTER	Kay	54	0	0
HOBART NURSING & REHABILITATION	Kiowa	34	0	0
HOLIDAY HEIGHTS HEALTHCARE	Cleveland	40	0	0
HOMESTEAD OF HUGO	Choctaw	55	0	1
IGNITE MEDICAL RESORT ADAMS PARC	Washington	47	0	0
IGNITE MEDICAL RESORT NORMAN, LLC	Cleveland	38	0	0
IGNITE MEDICAL RESORT OKC, LLC	Oklahoma	73	0	12
JAN FRANCES CARE CENTER	Pontotoc	38	0	0
KINGWOOD SKILLED NURSING AND THERAPY	Oklahoma	58	0	0
LAKE COUNTRY NURSING CENTER	Love	52	0	0
LAKELAND MANOR, INC	Carter	NA	0	0
LAKEVIEW NURSING & REHAB	McIntosh	54	0	0
LANDMARK OF MIDWEST CITY REHABILITATION AND NURSING	Oklahoma	57	0	0
LANE NURSING & VENTILATOR CARE	Rogers	45	0	0
LATIMER NURSING HOME	Latimer	26	0	0
LEISURE VILLAGE HEALTH CARE CENTER	Tulsa	81	0	0
LEXINGTON NURSING HOME, INC.	Cleveland	39	0	0
LINDSAY NURSING & REHAB	Garvin	37	0	0
LINWOOD VILLAGE NURSING & RETIREMENT APTS	Payne	40	0	0
MAGNOLIA CREEK SKILLED NURSING AND THERAPY	Jackson	78	0	0
MANGUM SKILLED NURSING AND THERAPY	Greer	33	0	1
MAPLE HEALTHCARE AND REHAB	Ottawa	24	0	0
MAPLE LAWN NURSING AND REHABILITATION	Blaine	41	0	0
MAPLEWOOD CARE CENTER	Tulsa	78	0	0
MARLOW NURSING & REHAB	Stephens	29	0	0

Provider Name	County	Current Census	Resident Cases	Staff Cases
MCALESTER NURSING & REHAB	Pittsburg	46	0	0
MCLOUD NURSING CENTER	Pottawatomie	36	1	1
MCMAHON-TOMLINSON NURSING CENTER	Comanche	89	0	0
MEADOWBROOK NURSING CENTER	Mayes	27	0	0
MEADOWLAKE ESTATES	Cleveland	112	0	0
MEDICAL PARK WEST REHABILITATION & SKILLED CARE	Cleveland	81	0	0
MEDICALODGES DEWEY	Washington	38	0	0
MEEKER NURSING CENTER	Lincoln	32	0	0
MEMORIAL HEIGHTS NURSING CENTER	McCurtain	55	0	0
MEMORIAL NURSING CENTER	Tillman	*	0*	0*
MEMORY CARE CENTER AT EMERALD	Rogers	58*	0*	0*
MERIDIAN NURSING HOME	Stephens	37	0	0
MIAMI NURSING CENTER, LLC	Ottawa	56	0	0
MID-DEL SKILLED NURSING AND THERAPY	Oklahoma	48	0	0
MITCHELL MANOR	Pittsburg	67	0	0
MONROE MANOR	Delaware	36	0	0
MONTEREAU, INC	Tulsa	64	0	0
MONTEVISTA REHABILITATION AND SKILLED CARE	Comanche	90	0	0
MOORELAND HERITAGE MANOR	Woodward	28	0	0
MUSKOGEE NURSING CENTER	Muskogee	32	0	0
NEW HOPE RETIREMENT & CARE CENTER	Pittsburg	43	0	0
NOBLE HEALTH CARE CENTER	Cleveland	85	0	1
NORTH COUNTY CENTER FOR NURSING AND REHABILITATION	Tulsa	39	0	0
NORTH WINDS LIVING CENTER	Oklahoma	27	0	0
NORTHWEST NURSING CENTER	Oklahoma	49	0	0
NOWATA NURSING CENTER	Nowata	29*	0*	0*
OAK HILLS LIVING CENTER	Oklahoma	112	0	0
OAKRIDGE NURSING CENTER	Bryan	52	0	0
OK VETERANS CENTER, TALIHINA	Latimer	41	0	0
OKEMAH CARE CENTER	Okfuskee	42	0	0
OKLAHOMA MEMORY CARE INSTITUTE	Tulsa	38	0	0
OSAGE NURSING HOME, LLC	Nowata	26	0	0
PARC PLACE MEDICAL RESORT	Oklahoma	53	0	2
PARK PLACE HEALTHCARE AND REHAB	Oklahoma	51	0	0
PARKHILL NORTH NURSING HOME	Mayes	37	0	0
PARKLAND MANOR LIVING CENTER	Lincoln	24	0	3
PAULS VALLEY CARE CENTER	Garvin	21	0	0
PERRY GREEN VALLEY NURSING CENTER, LLC	Noble	59	0	0
PLEASANT VALLEY HEALTH CARE CENTER	Muskogee	76	0	0

Provider Name	County	Current Census	Resident Cases	Staff Cases
POCOLA HEALTH AND REHAB	Le Flore	54*	0	0*
PONCA CITY NURSING & REHABILITATION CENTER	Kay	72	0	0
PURCELL CARE CENTER	McClain	39	0	0
QUAIL RIDGE LIVING CENTER, INC	Delaware	74	0	0
RAINBOW HEALTH CARE COMMUNITY AND RAINBOW ASSISTED	Creek	72	0	0
RAINBOW TERRACE CARE CENTER	Okfuskee	*	0*	0*
RANCHWOOD NURSING CENTER	Canadian	110	0	0
RIVER OAKS SKILLED NURSING AND THERAPY	Canadian	71	0	0
RIVER VALLEY SKILLED NURSING AND THERAPY	Custer	61	0	0
RIVERSIDE HEALTH SERVICES	Le Flore	35	0	0
ROLLING HILLS CARE CENTER	Rogers	44	0	0
RUTH WILSON HURLEY MANOR	Coal	34	0	0
SAINT SIMEONS EPISCOPAL HOME	Tulsa	146	0	0
SAND SPRINGS NURSING AND REHABILITATION	Tulsa	58	0	0
SEILING NURSING CENTER	Dewey	18	0	0
SEMINOLE CARE AND REHABILITATION CENTER	Seminole	93	4	2
SEMINOLE PIONEER NURSING HOME	Seminole	40*	0*	0*
SENIOR SUITES HEALTHCARE	Tulsa	70*	0*	0*
SENIOR VILLAGE HEALTHCARE	McClain	42	0	0
SEQUOYAH EAST NURSING CENTER, LLC	Sequoyah	55	0	0
SEQUOYAH MANOR, LLC	Sequoyah	55	0	0
SEQUOYAH POINTE LIVING CENTER	Tulsa	45	0	0
SEQUOYAH POINTE SKILLED NURSING AND THERAPY	Cherokee	63	2	0
SHADY REST CARE CENTER	Mayes	35	0	0
SHANOAN SPRINGS NURSING AND REHABILITATION	Grady	56	0	0
SHARE MEDICAL CENTER	Woods	31	0	0
SHATTUCK NURSING CENTER	Ellis	35*	0*	0*
SHAWN MANOR NURSING HOME	Kay	28	1	0
SHAWNEE CARE CENTER	Pottawatomie	54	0	0
SHAWNEE COLONIAL ESTATES NURSING HOME	Pottawatomie	85	0	0
SHERWOOD MANOR NURSING HOME	Tulsa	63	0	0
SIENNA EXTENDED CARE & REHAB	Oklahoma	71	0	0
SKIATOOK NURSING HOME, LLC	Osage	36	0	0
SOUTH PARK EAST	Oklahoma	31	0	0
SOUTH POINTE REHABILITATION AND CARE CENTER	Oklahoma	169	0	0
SOUTHBROOK HEALTHCARE, INC	Carter	47	0	0
SOUTHERN HILLS REHABILITATION CENTER	Tulsa	70	0	0
SOUTHERN OAKS CARE CENTER	Pawnee	35	0	0
SOUTHERN POINTE LIVING CENTER	Bryan	35	0	0

Provider Name	County	Current Census	Resident Cases	Staff Cases
SPANISH COVE HOUSING AUTHORITY	Canadian	49	0	1
SPIRO NURSING HOME, INC.	Le Flore	55	0	0
ST. ANN'S SKILLED NURSING AND THERAPY	Oklahoma	103	0	0
STILLWATER CREEK SKILLED NURSING AND THERAPY	Payne	78	0	0
STILWELL NURSING AND REHAB	Adair	68	0	0
STROUD HEALTH CARE CENTER SOUTH	Lincoln	50	0	0
SUMMERS HEALTHCARE, LLC	Blaine	21	0	0
SUNSET ESTATES OF PURCELL	McClain	44	0	1
TALIHINA MANOR	Le Flore	*	*	*
TEMPLE MANOR NURSING HOME	Cotton	43	0	0
THE COMMONS	Garfield	81	0	0
THE COTTAGE EXTENDED CARE	Tulsa	80*	0*	0*
THE GARDENS	Creek	49	0	0
THE GOLDEN RULE HOME	Pottawatomie	33	0	0
THE GRAND AT BETHANY SKILLED NURSING AND THERAPY	Oklahoma	97	0	0
THE HEALTH CENTER AT CONCORDIA	Oklahoma	28	0	1
THE HIGHLANDS AT OWASSO	Tulsa	86	0	0
THE KING'S DAUGHTERS & SONS NURSING HOME	Bryan	43	0	0
THE LAKES	Oklahoma	53	0	0
THE LIVING CENTER	Garfield	18	0	0
THE LODGE AT BROOKLINE	Oklahoma	53	0	0
THE OAKS HEALTHCARE CENTER	Le Flore	100	0	0
THE REGENCY SKILLED NURSING AND THERAPY	Pottawatomie	90	0	0
THE SPRINGS SKILLED NURSING AND THERAPY	Muskogee	89	0	1
THE TIMBERS SKILLED NURSING AND THERAPY	Oklahoma	101	0	0
THE VILLAGES AT SOUTHERN HILLS	Tulsa	93	0	1
THE WILSHIRE SKILLED NURSING AND THERAPY	Oklahoma	22	0	0
THE WOLFE LIVING CENTER AT SUMMIT RIDGE	Oklahoma	40	0	0
THUNDER CARE AND REHABILITATION	Cleveland	74	0	0
TIDWELL LIVING CENTER	Latimer	33	0	0
TOWN OF VICI NURSING HOME	Dewey	36	0	0
TRINITY WOODS, INC.	Tulsa	59	2	0
TULSA NURSING CENTER	Tulsa	88	0	0
TUSCANY VILLAGE NURSING CENTER	Oklahoma	123	0	0
TUTTLE CARE CENTER	Grady	39	0	0
24TH PLACE	Cleveland	67	0	0
UNIVERSITY PARK SKILLED NURSING AND THERAPY MEMORY	Cherokee	61	0	0
UNIVERSITY VILLAGE RETIREMENT COMMUNITY	Tulsa	71	0	0
VIAN NURSING & REHAB, LLC	Sequoyah	48	3	2

Provider Name	County	Current Census	Resident Cases	Staff Cases
VILLAGE HEALTH CARE CENTER	Tulsa	45	0	0
WAGONER HEALTH & REHAB	Wagoner	47	0	0
WALNUT GROVE LIVING CENTER	Pittsburg	63	0	1
WARR ACRES NURSING CENTER	Oklahoma	42	1	0
WASHITA VALLEY LIVING CENTER	Garvin	36*	0*	0*
WESTBROOK HEALTHCARE, INC	Jefferson	25	0	0
WESTERN SKILLED NURSING AND THERAPY	Harper	28	0	0
WESTHAVEN NURSING HOME	Payne	58	11	0
WEWOKA HEALTHCARE CENTER	Seminole	42	0	0
WILDEWOOD SKILLED NURSING AND THERAPY	Oklahoma	71	0	0
WILKINS HEALTH & REHABILITATION COMMUNITY	Stephens	108	0	0
WILLOW CREEK HEALTH CARE	Logan	51	0	0
WILLOW HAVEN NURSING HOME	Kay	33	0	0
WILLOW PARK HEALTH CARE CENTER	Comanche	80	0	0
WILSON NURSING CENTER	Carter	26	0	0
WINDRIDGE NURSING AND REHABILITATION CENTER	Ottawa	33	0	0
WINDSOR HILLS NURSING CENTER	Oklahoma	65	0	0
WOODLANDS SKILLED NURSING AND THERAPY	Okmulgee	50	0	0
WOODVIEW HOME, INC.	Carter	35	1	0
WOODWARD SKILLED NURSING AND THERAPY	Woodward	53	0	0
YORK MANOR NURSING HOME	Muskogee	45	1	0
ZARROW POINTE	Tulsa	56	0	0

Source: Data from COVID-19 Nursing Home Data Week ending 3/12/2023 Notes: *Facility did not report data/had missing data for 1 or more weeks.

Additional data can be found at https://data.cms.gov/covid-19/covid-19-nursing-home-data

ACKNOWLEDGEMENT

The weekly report is made by possible through the efforts of county and city public health and healthcare professionals.

.....

NOTES

Every effort is made to ensure accuracy and the data is up-to-date for the time period reported.

DISCLAIMER

The purpose of publishing aggregated statistical COVID-19 data through the OSDH Dashboard, the Executive Order Report, and the Weekly Epidemiology and Surveillance Report is to support the needs of the general public in receiving important and necessary information regarding the state of the health and safety of the citizens of Oklahoma. These resources may be used only for statistical purposes and may not be used in any way that would determine the identity of any reported cases.