SoonerCare Fast Facts

March 2013

TOTAL ENROLLMENT — OKLAHOMA SOONERCARE (MEDICAID)

Qualifying Group	aalifying Group Age Group		% of Total
Aged/Blind/Disabled	Child	19,665	2.53%
Aged/Blind/Disabled	Adult	132,764	17.09%
Children/Parents	Child	478,192	61.55%
Children/Parents	Adult	74,473	9.59%
Other	Child	50	0.01%
Other	Adult	21,295	2.74%
Oklahoma Cares (Breast & Cervical Cancer)		806	0.10%
SoonerPlan (Family Planning)		49,205	6.33%
TEFRA		446	0.06%

OTHER Group includes—DDSD State-PKU-QI-Q2-Refugee--SLMB-Soon to be Sooners (STBS) and TB patients.

The Total Enrollment figure makes up 449,514 cases. A case is used to group members of the same family living in the same household.

Adults

Children

776,896

For more information go to www.okhca.org under Individuals then to Programs. Insure Oklahoma members are NOT included in the figures above.

Unless stated otherwise, CHILD is defined as an individual under the age of 21.

Note that all subsequent figures are groups within the above total enrollment numbers (except Insure Oklahoma). SoonerPlan members are not entitled to the full scope of benefits; only family planning services are covered.

The Insure Oklahoma is a program to assist qualifying small business owners, employees & their spouses (Employer-Sponsored Insurance—**ESI**) with health insurance premiums and some individual Oklahomans (Individual Plan—**IP**) with limited health coverage. www.insureoklahoma.org

New Enrollees				
Oklahoma SoonerCare members that have not been enrolled in the past 6 months.				
Adults	8,225			
Children	10,773			
Total	18,998			

Total Enrollment

CHIP Breakdown of Total Enrollment

Members qualifying for SoonerCare (Medicaid) eligibility under the CHIP program are under age 19 and have income between the maximum for standard eligibility and the expanded 185% of Federal Poverty Level (FPL) income guidelines.

Age Breakdown	on or PPL	CHIP Enrollees

INSURE OK DEPENDENTS (ESI & IP)

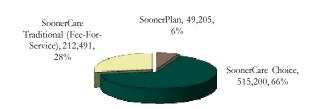
PRENATAL

▶Data is currently unavailable.





Delivery System Breakdown of Total Enrollment



Other Enrollment Facts

Total Enrollment including Insure Oklahoma— 807,057

Unduplicated enrollees State Fiscal Year-to-Date (July through report month including Insure Oklahoma) — 989,526

Other Breakdowns of Total Enrollment

Oklahoma SoonerCare (Medicaid) members residing in a longterm care facility — 15,643

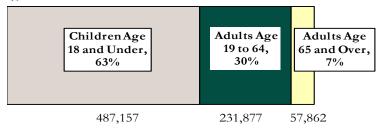
Oklahoma persons enrolled in both Medicare and Medicaid (Dual Enrollees) — 108,746

Small Businesses	Employees w/	Individual Plan
Enrolled in ESI	ESI	(IP) Members
4,746	16,934	13,227

Race Breakdown of Total Enrollment					
	S		_	Pregnant	
	Children	Adults	Percent	Women	
American Indian	61,243	24,381	11%	2,969	
Asian or Pacific Islander	8,476	4,303	2%	613	
Black or African American	64,078	36,822	13%	2,466	
Caucasian	323,775	198,367	67%	18,200	
Multiple Race	45,663	9,788	7%	1,613	
Hispanic Ethnicity	101,552	18,191	15%	4,955	

Race is self-reported by members at the time of enrollment. The multiple race members have selected two or more races. Hispanic is an ethnicity not a race. Hispanics can be of any race and are accounted for in a race category above.

Age Breakdown of Total Enrollment



Data was compiled as of the report date. Numbers frequently change due to certifications occurring after the data is extracted and other factors. This report is based on data within the system prior to the report date. A majority of the data is a "point in time" representation of the specific report month and is not cumulative. Unless stated otherwise, CHILD is defined as an individual under the age of 21. The data is valid as of the report date and is subject to change.

4/15/2013

273,661 35%

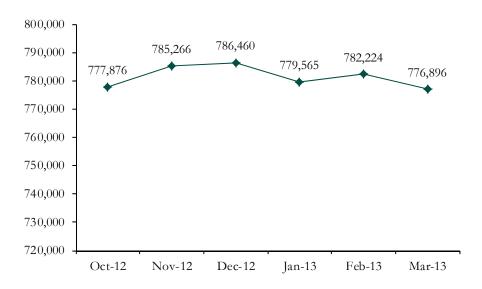
503,235 65%

SoonerCare Fast Facts

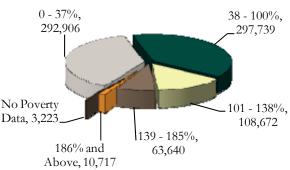
March 2013



Total Enrollment Trend



Percent of Federal Poverty Level Totals



The "No Poverty Data" group consists of members with no poverty data and members enrolled with an aid category of U-DDSD State, R2 - OJA not Incarcerated, or R4 - OJA Incarcerated. These aid categories do not require poverty data or do not use the poverty data.

Have you seen our other Fast Facts?

OHCA generates and distributes all kinds of summary information about our members, providers, dollars and services. The majority of our fast facts are produced after the second Sunday of each month. Some of the additional fast facts we produce are: SoonerCare Children, Provider, Family Planning, Dental, Deliveries, and Insure Oklahoma. To view these and other fast facts, please visit:

www.okhca.org/research/data